The Social Service Quarterly-Vol. VIII, No. 4. The Wealth of India Vol. XI, No. 4, December

Proceedings of the Madras Chamber of Commerce-January December 1922.

UNITED KINGDOM

The Economist Vol. XCV. Nov. 4157-4160. The Statist-Vol. C. Non. 2357-2360.

Journal of the Royal Statistical Society-Vol. LXXXVI, Part II, for March 1923.

The Labour Magazine-Vol. 11, No. 1, for May

The Labour Woman-Vol. XI, No. 5, for May 1923. Statistical Bulletin of the National Federation of Iron and Steel Manufacturers-Vol. IV, No. 3, for March 1923.

Monthly Review of Barclay's Bank for May 1923. Monthly Review of the London Joint City and Midland Bank, Ltd., 30th April 1923.

Industrial Welfare for May 1923.

Report of the Committee for year ended 31st December 1922 of the Oldham Master Cotton Spinners' Association, Ltd.

UNITED STATES OF AMERICA

The Journal of Industrial Hygiene Vol. IV, No. 12, for April 1923 and Vol. V. No. 1, for May 1923.

The May number contains the two following interesting articles :-

Accidents from the point of view of the Workmen's Compensation Act, England, by D. A. Coles, M.D. The Causation of Industrial Accidents, by H. M. Vernon, M.D.

The Nation's Health-Vol. V, No. 4, for April 1923.

Commerce Monthly-Vol. V, No. 1, for May 1923. The American Federationist Vol. XXX, No. 4, for April 1923.

Changes in the Cost of Living July 1914 to November 1922. Research Report No. 57 of the National Industrial Conference Board.

Industrial News Survey Vol. VII, Nos. 7-10

Books

Prohibition in America and its relation to the problem of public control of Personal Conduct by Arthur Newsholme (P. S. King and Son, Ltd.).

After Two Years - A study of American Prohibition by Philip Whitwell Wilson,

Indian Shipping Series

Pamphlet No. 1, State Aid to National Shipping by S. N. Haji,

No. 3, The Deferred Rehate System,
No. 4, Indian Mercantile Marine—An address by S. N. Haji.

The Law Relating to Friendly Societies by Frenk Baden Fuller (William Clowes and Sons, Ltd. London)

The Control of Industry by D. H. Robertson, MA., Cambridge Economic Handbooks (Nishet and Co. Led., London).

Industrial Negotiations and Agreements published by the Trades Union Congress and the Labour Party.

The Miners' Unions of Northumberland and Durham by E. Welbourne (Cambridge University Press).

Women in the Factory An Administrative Adventure, 1893-1921, by Adelaide Mary Anderson.

The Law of Factories and Workshops as codified and amended by the Factory and Workshop Act, 1901, by A. H. Ruegg, K.C., and Leonard Mossop (Stevens and Sons, Ltd., London).

Acts

The Indian Factories Act, 1911 (XII of 1911). As amended by the Indian Factories Amendment Act, 1922 (II of 1922).

The Indian Factories (Amendment) Act, No. IX of 1923.

The Indian Mines Act, No. IV of 1923,

The Workmen's Compensation Act, No. VIII of 1923.

The Workman's Breach of Contract Act, No. XIII of 1859.

The Indian Census Act, No IV of 1920.

The Indian Emigration Act, No VII of 1922.

The Bombay Primary Education Act, No. IV of

The Bombay Salt (Amendment) Act, No. X of 1922.

The Bombay Local Boards Act, No. VI of 1923.

The Court-Fees Act, No. VII of 1870,

The Indian Stamp Act, 1899 (II of 1899).

Act No. XIII of 1919-An Act further to amend the Sea Customs Act, 1878.

Act No. XIX of 1919-An Act further to amend the Indian Tariff Act, 1894.

Act No. XXIV of 1919-An Act to remove the restrictions imposed on the withdrawal of capital from the money market by Companies.

Act No. XXV of 1919-An Act further to amend the Indian Merchant Shipping Acts, 1859 and 1883.

Act No. 1 of 1920-An Act further to amend the Indian Steamships Act, 1884.

Act No. XV of 1922-An Act to regulate the employment of child labour in ports in British India.

Tabour Marette

Published monthly by the Labour Office, Secretariat, Bombay

The "Labour Gazette" is a Journal for the use of all interested in obtaining prompt and accurate information on matters specially affecting labour.

BOMBAY, JULY, 1923. VOL. II] [No. 11

CONTENTS

THE MONTH IN BRIEF COST OF LIVING— The Coat of Living Index for June 1923 Comparison of Cost of Living (India and U.S.A.) Cat of Living in Ireland PRICES— Wholesale Prices in June 1923 (Bombay) Comparative Retail Prices (Bombay, Karachi, Ahmedabad, Sholapur and Poona) Food-grains in Bombay Eighty Years Ago Short Time in the Bombay Mills Annual Bonus for 1923 INDUSTRIAL DISPUTES— Industrial Disputes in the Presidency during June 1923 Labour in Coal Mines The Almedabad Strike LABOUR CONDITIONS— Labour in Coal Mines Production of Coal Employment of Women in Mines Indian Labour in Fiji Workmen's Compensation Act, 1923 Workmen's Compensation in Creat Britain Trade Boards Budget of the International Labour Office FACTORIES— Accidents in Factories during June 1923 (Bombay, 33—36 Wholesale Market Prices in Bombay The Almedabad Strike The Spinney Industrial Spin Strike India and Foreign Countries Trade Boards Budget of the International Labour Office FACTORIES— Accidents in Factories during June 1923 (Bombay, 34—34) Workmen's Compensation Act, 1923 Trade Boards Budget of the International Labour Office FACTORIES— Accidents in Factories during June 1923 (Bombay, 34—42 Workmen's Compensation Act, 1923 The Almedabad Strike The Spinning Industry in Japan The Collection of Cabour Statistics Japanese Factory Law NOUSTRIAL WELFARE— Honorary Correspondents Correspondents Works Committee Meeting Works Committee Meeting The Collection of Labour Office acaptive reproductions The Spinning Industry in Japan The Collection of Labour Statistics The Spinning Industry in Japan The Collection of Labour Statistics The Spinning Industry in Japan The Collection of Labour Statistics The Spinning Industry in Japan The Collection of Labour Statistics The Spinning Industry in Japan The Collection of Labour Statistics The Spinning Industry in Japan The Collection of Labour Statistics The Spinning Industry in Japan The Collection of Labour Statistics The Spin The Spin The Lecislation of Labour Office acaptive and the International Labour Off		OLILE	
CURRENT NOTES FROM ABROAD— The Cost of Living Index for June 1923 Comparison of Cost of Living (India and U.S. A.) Cost of Living in Asia Cust of Living in Ireland PRICES— Wholesale Prices in June 1923 (Bombay) Comparative Retail Prices (Bombay, Karachi, Ahmedabad, Sholapur and Poona) Food-grains in Bormbay Eighty Years Ago. Waces AND HOURS OF LABOUR— Wage in Mines in the Bombay Presidency Short Time in the Bombay Dresidency Industrial Disputes in the Presidency during June 1923 Dispute in Burma The Alimedabad Strike Labour in Coal Mines Production of Coal Employment of Women in Mines Indus Labour in Fiji Workmen's Compensation Act, 1923 Workmen's Compensation in Great Britain Trade Boards Budget of the International Labour Office India and the International Labour Office The Spinning Industry in Japan The Collection of Labour Statistics Japanese Factory Law INDUSTRIAL WELFARE— Honorary Correspondents Employment of Women and children Work Committee Meeting June 1923 Labour in Gold Mines Trade Boards The Collection of Labour Statistics Japanese Factory Law INDUSTRIAL WELFARE— Honorary Correspondents Employment of Women and children Work Committee Meeting Labour for Committee Meeting Labo		PAGE	PAGE
The Cost of Living Index for June 1923 Comparison of Cost of Living (India and U.S. A.) Cost of Living in Asia Cost of Living in Asia Cost of Living in Ireland PRICES— Wholesale Prices in June 1923 (Bombay) Comparative Retail Prices (Bombay, Karachi, Ahmedabad, Sholapur and Poona) Food-grains in Bombay Eighty Years Ago Waces AND HOURS OF LABOUR— Wayes in Mines as the Bombay Presidency Short Time in the Bombay Mills Annual Bonus for 1923 INDUSTRIAL DISPUTES— Industrial Disputes in the Presidency during June 1923 Dispute in Burma The Ahmedabad Strike Labour in Coal Mines Production of Coal Employment of Women in Mines India Labour in Fiji Workmen's Compensation Act, 1923 Workmen's Compensation in Great Britain Trade Boards Budget of the International Labour Office India and the International Labour Office FACTORIES— Ascidents and Prosecutions Variations in Efficiency in Cotton Weaving The Collection of Labour Statistics Japanese Factory Law Windown Statistics Japanese Factory Law Worknes Committee Meeting Work Committee	THE MONTH IN BRIEF	3	QUESTIONS IN THE LEGISLATURE 34
The Cost of Living Index for June 1923 Comparison of Cost of Living (India and U.S. A.) Cost of Living in Asia Cost of Living in Asia Cost of Living in Ireland PRICES— Wholesale Prices in June 1923 (Bombay) Comparative Retail Prices (Bombay, Karachi, Ahmedabad, Sholapur and Poona) Food-grains in Bombay Eighty Years Ago Waces AND HOURS OF LABOUR— Wayes in Mines as the Bombay Presidency Short Time in the Bombay Mills Annual Bonus for 1923 INDUSTRIAL DISPUTES— Industrial Disputes in the Presidency during June 1923 Dispute in Burma The Ahmedabad Strike Labour in Coal Mines Production of Coal Employment of Women in Mines India Labour in Fiji Workmen's Compensation Act, 1923 Workmen's Compensation in Great Britain Trade Boards Budget of the International Labour Office India and the International Labour Office FACTORIES— Ascidents and Prosecutions Variations in Efficiency in Cotton Weaving The Collection of Labour Statistics Japanese Factory Law Windown Statistics Japanese Factory Law Worknes Committee Meeting Work Committee	COST OF LIVING		CURRENT NOTES FROM ARROAD
Gomparison of Cost of Living (India and U.S. A.) Cost of Living in Asia Cost of Living in Ireland Cost of Living Index Numbers of Ireland Cost of Living Ireland Cost of Livin		7	Control of the party of the par
U.S.A.) Cost of Living in Asia Cost of Living in Ireland PRCES— Wholesale Prices in June 1923 (Bombay) Comparative Retail Prices (Bombay, Karachi, Ahmedabad, Sholapur and Poona) Food-grains in Bombay Eighty Years Ago Wages in Mines in the Bombay Presidency Short Time in the Bombay Presidency Statistical Factorics and Unional Supplies of Short Articles of food in Bombay Sholapur and Poona) Sholapur and Poon		•	control of the same of the sam
Gost of Living in Asia	H C A A	10	Angles of the contract of the
Cost of Living in Ireland PRICES— Wholesale Prices in June 1923 (Bombay) Comparative Retail Prices (Bombay, Karachi, Ahmedabad, Sholapur and Poona) Food-grains in Bombay Eighty Years Ago WACES AND HOURS OF LABOUR— Wages in Mines in the Bombay Presidency Short Time in the Bombay Presidency Wages in Mines in the Bombay Presidency Une 1923 INDUSTRIAL DISPUTES— Industrial Disputes in the Presidency during June 1923 Indian Labour in Coal Mines Production of Coal Employment of Women in Mines Indian Labour in Fiji WORKMEN'S COMPENSATION— Workmen's Compensation Act, 1923 Workmen's Compensation in Great Britain. Trade Boards Budget of the International Labour Office India and the International Labour Office India and Prosecutions Variations in Efficiency in Cotton Weaving The Collection of Labour Statistics Japanese Factory Law INDUSTRIAL WELFARE— Honorary Correspondents Employment of Women and children Works Committee Meeting Works Committee Meeting Works Committee Meeting Wholesale Prices in Bombay Wholesale Mrket Prices in Karachi 40 Wholesale Prices in Index Numbers in Bombay Wholesale Prices in Merket Prices in Karachi 40 Wholesale Prices of Articles of food in Bombay 41 Budget of Women in Mines 42 Prices of Articles of food in May and 43 Retail Prices of Articles of food in May and 44 Bune 1923 45 Cost of Living Index Numbers for India 46 Prices in India and Foreign Countries 46 Prices in India and Foreign Countries 47 Cost of Living in Bombay 48 Prices in Karachi 49 Prices of Articles of food in Morea			BOOKS RECEIVED (Omciai and On-
PRICES— Wholesale Prices in June 1923 (Bombay) Comparative Retail Prices (Bombay), Karachi, Ahmedabad, Sholapur and Poona) Food-grains in Bombay Eighty Years Ago Wages in Mines in the Bombay Presidency Short Time in the Bombay Mills Annual Bonus for 1923 INDUSTRIAL DISPUTES— Industrial Disputes in the Presidency during June 1923 Dispute in Burma The Almedabad Strike LABOUR CONDITIONS— Labour in Coal Mines Production of Coal Employment of Women in Mines Indian Labour in Fiji Workmen's Compensation Act, 1923 Workmen's Compensation Act, 1923 Trade Boards Budget of the International Labour Office FACTORIES— Accidents in Factories during June 1923 Wholesale Market Prices in Bombay Wholesale Market Prices in Karachi 40—42 Wholesale Market Prices in Karachi Wholesale Market Prices in Karachi 40—42 Wholesale Market Prices in Karachi 43 Retail Prices of Articles of food in Bombay 42 Index Numbers of Wholesale Prices in India and Foreign Countries 45 Cost of Living Index Numbers for India and Foreign Countries 46 Retail Prices of Articles of Food in Bombay. 47 Cost of Living Index Numbers of Wholesale Prices in India and Foreign Countries 46 Retail Frood Index for India and Foreign Countries 47 Countries 48 Principal Trade Disputes in Progress in June 1923 Cotton Spinning Returns (yarn and woven goods) 48 Cotton Spinning Returns (yarn and woven goods) 49 Countries 40 Countries 41 Cost of Living in Bombay 40 Countries 41 Cost of Living in Bombay 41 Cost of Living in Bombay 42 43 Cotton Spinning Returns (yarn and ven goods) 44 Cost of Living Indexes in India and Foreign Countries			
Wholesale Prices in June 1923 (Bombay) Comparative Retail Prices (Bombay, Karachi, Ahmedabad, Sholapur and Poona) Food-grains in Bombay Eighty Years Ago WACES AND HOURS OF LABOUR— Wages in Mines in the Bombay Presidency Short Time in the Bombay Mills Annual Bonus for 1923 INDUSTRIAL DISPUTES— Industrial Disputes in the Presidency during June 1923 Industry in June 1923 Industry in June 1923 Industry in Japan The Collection of Labour Statistics Japanese Factory Law Industrial Disputes in Market Prices in Bombay Wholesale Market Prices in Bombay Wholesale Market Prices in Bombay Wholesale Prices in Industry in June 1923 Wholesale Prices in Industry in June 1923 Retail Prices of Articles of food in Bombay Industry in June 1923 Indu		3.1	West of the Control o
Comparative Retail Prices (Bombay, Karachi, Ahmedabad, Sholapur and Poona) Food-grains in Bombay Eighty Years Ago. 13 WACES AND HOURS OF LABOUR— Wages in Mines in the Bombay Presidency Short Time in the Bombay Mills 4 Annual Bonus for 1923 19 INDUSTRIAL DISPUTES— Industrial Disputes in the Presidency during June 1923 17 Dispute in Burma 17 Labour in Coal Mines 20 Production of Coal 20 Employment of Women in Mines 30 Indian Labour in Fiji 25 WORKMEN'S COMPENSATION— Workmen's Compensation Act, 1923 21 Budget of the International Labour Office 24 India and the International Labour Office 24 India and Prosecutions 26 Variations in Efficiency in Cotton Weaving 31 Incollection of Labour Statistics 29 Ispanese Factory Law 32 INDUSTRIAL WELFARE— Honorary Correspondents 26 Employment of Women and children 33 Works Committee Meeting 32 Works Committee Meeting 32 Wholesale Market Prices in Karachi 40 Wholesale Prices in Mearach 19 Wholesale Prices in Mearket Prices in Rombay 3 Wholesale Prices in Mearach 19 Wholesale Prices of Articles of food in Bombay 4 Retail Prices of Articles of food in Bombay 4 Retail Prices of Articles of food in May and June 1923 (Bombay, Karachi, Ahmedabad, Sholapur and Poona) . 44 Index Numbers of Wholesale Prices in India and Foreign Countries . 45 Cost of Living Index Numbers of India 19 India and Foreign Countries . 45 Cost of Living in Bombay (Strike 19 India and Foreign Countries and Foreign Countries in India 19 India and Foreign Countries and Foreign Countries in India 19 India and Foreign Countries in India 29 In	F F C C C C C C C C C C C C C C C C C C		
Ahmedabad, Sholapur and Poona) Food-grains in Bombay Eighty Years Ago WACES AND HOURS OF LABOUR— Wages in Mines in the Bombay Presidency Short Time in the Bombay Mills Annual Bonus for 1923 INDUSTRIAL DISPUTES— Industrial Disputes in the Presidency during June 1923 Industrial Disputes in the Presidency during June 1923 Industrial Disputes in the Presidency during June 1923 India and Foreign Countries Labour in Coal Mines Production of Coal Employment of Women in Mines Indian Labour in Fiji WORKMEN'S COMPENSATION— Workmen's Compensation Act, 1923 Workmen's Compensation in Great Britain Trade Boards Budget of the International Labour Office FACTORIES— Assidents and Prosecutions Variations in Efficiency in Cotton Weaving The Spinning Industry in Japan The Collection of Labour Statistics Japanese Factory Law INDUSTRIAL WELFARE— Honorary Correspondents Employment of Wornen and children Works Committee Meeting 12 Wholesale Prices Index Numbers in Bombay 43 Wholesale Prices of Articles of food in May and June 1923 Cetail Prices of Articles of food in May and June 1923 43 Retail Prices of Articles of food in May and June 1923 Cost of Living Index Numbers of Wholesale Prices in India and Foreign Countries 45 Cost of Living Index Numbers in Bombay 46 Retail Prices of Articles of food in May and June 1923 47 Cost of Living Index Numbers of India and Foreign Countries 46 Retail Froices of Articles of food in May and June 1923 47 Cost of Living Index Numbers in Bombay 48 Cost of Articles of food in May and June 1923 48 Cost of Living Index Numbers of India and Foreign Countries 46 Retail Froice of Rice, Pulses, Cereals and Other Articles of food in Bombay 47 Cost of Living Index Numbers in Bombay 48 Cost of Articles of food in May and Index Numbers of Wholesale Prices in India and Foreign Countries 46 Cost of Living Index Numbers in Bombay 47 Cost of Living Index Numbers in Bombay 48 Cost of Living Index Numbers of Sood in May and 49 Cost of Living Index Numbers of Sood in May and 49 Cost of Living Index Numbers of Sood i		3.3	
WACES AND HOURS OF LABOUR— Wages in Mines in the Bombay Mills Annual Bonus for 1923 INDUSTRIAL DISPUTES— Industrial Disputes in the Presidency during June 1923 Dispute in Burma The Alimedabad Strike LABOUR CONDITIONS— Labour in Coal Mines Production of Coal Employment of Women in Mines Indian Labour in Fiji Workmen's Compensation Act, 1923 Workmen's Compensation act, 1923 Budget of the International Labour Office June and the International Labour Office Accidents and Prosecutions Accidents and Prosecutions Accidents and Prosecutions Accidents and Prosecutions The Collection of Labour Statistics Japanese Factory Law INDUSTRIAL WELFARE— Honorary Correspondents Employment of Women and children Works Committee Meeting 32 Budget of two International Labour Office Accidents and Prosecutions Accide		*	
Waces and Hours of Labour— Wages in Mines in the Bombay Presidency Short Time in the Bombay Mills Annual Bonus for 1923 INDUSTRIAL DISPUTES— Industrial Disputes in the Presidency during June 1923 Dispute in Burma The Alimedabad Strike LABOUR CONDITIONS— Labour in Coal Mines Production of Coal Employment of Women in Mines Indian Labour in Fiji Workmen's Compensation Act, 1923 Workmen's Compensation in Great Britain Trade Boards Budget of the International Labour Office FACTORIES— Axidents and Prosecutions Variations in Efficiency in Cotton Weaving The Collection of Labour Statistics INDUSTRIAL WELFARE— Honorary Correspondents Employment of Women and children Works Committee Meeting Works Committee Meeting Retail Prices of Articles of food in Bombay in July 1914, May and June 1923 Retail Prices of Articles of food in May and June 1923 Retail Prices of Articles of food in May and June 1923 (Bombay, Karachi, Ahmedabatos) in July 1914, May and June 1923 Retail Prices of Articles of food in May and June 1923 Retail Prices of Articles of food in May and June 1923 (Bombay, Karachi, Ahmedabatos) in June 1923 (Bombay, Karachi, Ahmedabatos) in June 1923 (Bombay Featal Prices in India and Foreign Countries Principal Trade Disputes in Progress in June 1923 Cotton Spinning Returns (yarn and woven goods) CHARTS— 1 Cost of Living in Bombay. 2 Progress of the Monsoon, 1922. 4 Rainfall for the period June to November 1922. 5 Index numbers of Wholesale Prices in India and Foreign Countries. 6 Retail Prices of Rice, Pulses, Cereals and Other Articles of food in May and Index Numbers of Wholesale Prices in India and Foreign Countries. 8 Principal Trade Disputes in Progress in India and Foreign Countries. 9 Progress of the Monsoon, 1922. 4 Rainfall for the period June to November 1922. 5 Index numbers of Rice, Pulses, Cereals and Other Articles of Food in May and June 1923 Cotton Spinning Returns (variational Labour Office 24 Retail Prices of Articles of food in May and June 1923 Cotton Spinning Returns (variational Labour Of			
Wages in Mines in the Bombay Presidency Short Time in the Bombay Mills Annual Bonus for 1923 INDUSTRIAL DISPUTES Industrial Disputes in the Presidency during June 1923 Dispute in Burma The Almedabad Strike LABOUR CONDITIONS— Labour in Coal Mines Production of Coal Employment of Women in Mines Indian Labour in Fiji Workmen's Compensation Act, 1923 Workmen's Compensation in Great Britain Trade Boards Budget of the International Labour Office FACTORIES— Aexidents and Prosecutions Variations in Efficiency in Cotton Weaving The Collection of Labour Statistics Industrial Prices of Articles of food in Bombay in July 1923 (Bombay, Karachi, Ahmedabad, Sholapur and Poona) India and Foreign Countries India and Foreign Countries Cost of Living Index Numbers for India and Foreign Countries Principal Trade Disputes in Progress in June 1923 Cotton Spinning Returns (yarn and woven goods) India and the International Labour Office India and the International Labour Office FACTORIES— Aexidents and Prosecutions Variations in Efficiency in Cotton Weaving The Collection of Labour Statistics Industrial Prices of Articles of food in Bombay Index Numbers of Wholesale Prices in India and Foreign Countries Retail Prices of Articles of food in May and June 1923 (Bombay, Karachi, Ahmedabad, Sholapur and Poona) India and Foreign Countries Retail Prices of Articles of food in May and June 1923 (Bombay, Karachi, Ahmedabad, Sholapur and Poona) India and Foreign Countries Retail Prices of Articles of food in May and June 1923 (Bombay, Karachi, Ahmedabad, Sholapur and Poona) Countries Principal Trade Disputes in Progress in June 1923 Cotton Spinning Returns (yarn and woven goods) Progress of the Monsoon, 1923. Progress	Food-grains in Bombay Eighty Years Ago	13	
Short Time in the Bombay Mills Annual Bonus for 1923 INDUSTRIAL DISPUTES— Industrial Disputes in the Presidency during June 1923 Dispute in Burma The Almedabad Strike LaBOUR CONDITIONS— Labour in Coal Mines Production of Coal Employment of Women in Mines Indian Labour in Fiji Workmen's Compensation Act, 1923 Budget of the International Labour Office India and the International Labour Office FACTORIES— Accidents and Prosecutions Variations in Efficiency in Cotton Weaving The Collection of Labour Statistics Industrial Prices of Articles of food in May and June 1923 (Bombay, Karachi, Ahmedabad, Sholapur and Poona) India and Foreign Countries India and Foreign Countries 45 Cost of Living Index Numbers of India and Foreign Countries Retail Prices of Articles of food in May and June 1923 (Bombay, Karachi, Ahmedabad, Sholapur and Poona) India and Foreign Countries 46 Retail Prices of Articles of food in May and June 1923 (Bombay, Karachi, Ahmedabad, Sholapur and Poona) India and Foreign Countries 47 Cost of Living Index Numbers of India and Foreign Countries 48 Retail Prices of Articles of food in May and June 1923 (Bombay, Karachi, Ahmedabad, Sholapur and Poona) 49 India and Foreign Countries 40 Retail Prices of Articles of food in May and June 1923 (Bombay, Karachi, Ahmedabad, Sholapur and Poona) 41 India and Foreign Countries 42 Retail Prices of Articles of Food in May and June 1923 (Bombay, Karachi, Ahmedabad, Sholapur and Poona) 45 Cost of Living Index Numbers of Wholesale Prices in June 1923 Cotton Spinning Returns (yarn and woven goods) CHARTS— 1 Cost of Living in Bombay. 2 Progress of the Monsoon, 1923. 3 Progress of the Monsoon, 1923. 4 Rainfall for the period June to November 1922. 5 Index numbers of Wholesale Prices in India and Foreign Countries. 6 Retail Prices of Articles of Food in Bombay. 6 Cost of Living Index Numbers of Wholesale Prices in India and Foreign Countries. 7 Cost of Living Index Numbers of Women in Mines and Foreign Countries. 8 Imports and Exports of Merchandise—I	WAGES AND HOURS OF LABOUR-		Retail Prices of Articles of food in Bombay
Industrial Disputes in the Presidency during June 1923 (Bombay, Karachi, Ahmedabad, Sholapur and Poona) 44	Wages in Mines in the Bombay Presidency	14	
INDUSTRIAL DISPUTES— Industrial Disputes in the Presidency during June 1923 Dispute in Burma The Ahmedabad Strike LABOUR CONDITIONS— Labour in Coal Mines Production of Coal Employment of Women in Mines Indian Labour in Fiji Workmen's Compensation Act, 1923 Workmen's Compensation in Great Britain. Trade Boards Budget of the International Labour Office India and Honorary Correspondents Accidents and Prosecutions Variations in Efficiency in Cotton Weaving. The Collection of Labour Statistics Japanese Factory Law INDUSTRIAL WELFARE— Honorary Correspondents Works Committee Meeting abad, Sholapur and Poona). 44 Index Numbers of Wholesale Prices in India and Foreign Countries Cost of Living Index Numbers for India and Foreign Countries Retail Food Index for India and Foreign Countries Principal Trade Disputes in Progress in June 1923 Cotton Spinning Returns (yarn and woven goods) CHARTS— 1 Cost of Living in Bombay. 2 Progress of the Monsoon, 1922. 4 Rainfall for the period June to November 1922. 5 Index numbers of Wholesale Prices in India and Foreign Countries. 6 Retail Foreign Countries Cost of Living in Bombay. 7 Cost of Living in Bombay. 8 Principal Trade Disputes in Progress in June 1923 Cotton Spinning Returns (yarn and woven goods) CHARTS— 1 Cost of Living in Bombay. 2 Progress of the Monsoon, 1922. 4 Rainfall for the period June to November 1922. 5 Index numbers of Wholesale Prices in India and Foreign Countries. 8 Imports and Exports of Merchandise—India-1000 Wholesale Prices in Bombay. 1 Wholesale Prices in Bombay, Foods and Nonfoods. 1 Wholesale Prices in Bombay Presidency.	Short Time in the Bombay Mills	14	Retail Prices of Articles of food in May and
Industrial Disputes in the Presidency during June 1923 Dispute in Burma The Ahmedabad Strike LABOUR CONDITIONS— Labour in Coal Mines Production of Coal Employment of Women in Mines Judian Labour in Fiji Workmen's Compensation Act, 1923 Workmen's Compensation in Great Britain Trade Boards Budget of the International Labour Office India and Foreign Countries FACTORIES— Accidents and Prosecutions Variations in Efficiency in Cotton Weaving The Collection of Labour Statistics Japanese Factory Law Works Committee Meeting Index Numbers of Wholesale Prices in India and Foreign Countries Index Numbers of Wholesale Prices in India and Foreign Countries Index Numbers of Wholesale Prices in India and Foreign Countries Index Numbers of Wholesale Prices in India and Foreign Countries Retail Food Index for India and Foreign Countries Principal Trade Disputes in Progress in June 1923 47 Cotton Spinning Returns (yarn and woven goods) CHARTS— I Cost of Living in Bombay. Progress of the Monsoon, 1923. Progress of the Monsoon, 1923. Progress of the Monsoon, 1923. Retail Frice of Sice Pulses, Cereals and Other Articles of Rice, Pulses, Cereals and Other Articles of Food in Bombay. Countries Index Numbers of Wholesale Prices in India and Foreign Countries. Retail Food Index Numbers of India and Foreign Countries Countries 1 Cost of Living Index Numbers of India and Foreign Countries Retail Food Index Numbers of India and Foreign Countries Countries 1 Cost of Living Index Numbers of India and Foreign Countries Retail Food Index Numbers of India and Foreign Countries 1 Cost of Living Index Numbers of India and Foreign Countries Retail Food Index Numbers of Wholesale Prices in India and Foreign Countries Retail Food Index Numbers of Wholesale Prices in India and Foreign Countries Retail Food Index Numbers of Wholesale Prices in India and Foreign Countries Retail Food Index Numbers of Wholesale Prices in India and Foreign Countries Retail Food Index Numbers of Wholesale Prices in India and Foreign Countries	Annual Bonus for 1923	19	June 1923 (Bombay, Karachi, Ahmed-
Industrial Disputes in the Presidency during June 1923 Dispute in Burma The Ahmedabad Strike LABOUR CONDITIONS— Labour in Coal Mines Production of Coal Employment of Women in Mines Indian Labour in Fiji Workmen's Compensation Act, 1923 Workmen's Compensation in Great Britain Trade Boards Budget of the International Labour Office India and Foreign Countries Principal Trade Disputes in Progress in June 1923 Cotton Spinning Returns (yarn and woven goods) CHARTS— Cost of Living in Bombay Countries Principal Trade Disputes in Progress in June 1923 Cotton Spinning Returns (yarn and woven goods) CHARTS— 1 Cost of Living in Bombay. Progress of the Monsoon, 1922. Progress of the Monsoon, 1922. Rainfall for the period June to November 1922. Index numbers of Wholesale Prices in India and Foreign Countries Countries Principal Trade Disputes in Progress in June 1923 Cotton Spinning Returns (yarn and woven goods) CHARTS— 1 Cost of Living in Bombay. Progress of the Monsoon, 1922. Rainfall for the period June to November 1922. Index numbers of Wholesale Prices in India and Foreign Countries Retail Food Index Numbers of Living Index Numbers for India and Foreign Countries Countries Principal Trade Disputes in Progress in June 1923 Cotton Spinning Returns (yarn and woven goods) CHARTS— 1 Cost of Living in Bombay. Progress of the Monsoon, 1922. Retail Prices of Kice, Pulses, Cereals and Other Articles of food in Bombay. 7 Cost of Living Indexes in India and Foreign Countries. Retail Food Index Numbers of Wholesale Prices in India and Foreign Countries. Retail Food Index Numbers of Wholesale Prices in India and Foreign Countries. Retail Food Index Numbers of Wholesale Prices in India and Foreign Countries. Retail Food Index Numbers of Wholesale Prices in India and Foreign Countries. Retail Food Index Numbers of Wholesale Prices in India and Foreign Countries. Retail Food Index Numbers of Wholesale Prices in India and Foreign Countries. Retail Food Index Numbers of Wholesale Prices in India and Foreign Countries. Reta	INDUSTRIAL DISPUTES.		and, minimper and i some, ii
June 1923 Dispute in Burma The Almedabad Strike LABOUR CONDITIONS— Labour in Goal Mines Production of Coal Indian Labour in Fiji WORKMEN'S COMPENSATION— Workmen's Compensation Act, 1923 Workmen's Compensation in Great Britain. Trade Boards Budget of the International Labour Office. India and the International Labour Office. FACTORIES— Accidents and Prosecutions Accidents and Prosecutions Accidents and Prosecutions Accidents and Prosecutions The Collection of Labour Statistics Japanese Factory Law Honorary Correspondents Employment of Women and children Works Committee Meeting 15 Cost of Living Index Numbers for India and Foreign Countries. 46 Retail Food Index for India and Foreign Countries Accidents and Foreign Countries 46 Cotton Spinning Returns (yarn and woven goods) CHARTS— 1 Cost of Living in Bombay. 2 Progress of the Monsoon, 1923. 3 Progress of the Monsoon, 1923. 3 Progress of the Monsoon, 1922. 4 Rainfall for the period June to November 1922. 5 Index numbers of Wholesale Prices in India and Foreign Countries. 6 Retail Froed Index Numbers for India and Foreign Countries. 46 Cotton Spinning Returns (yarn and woven goods) CHARTS— 1 Cost of Living in Bombay. 2 Progress of the Monsoon, 1923. 3 Progress of the Monsoon, 1922. 4 Rainfall for the period June to November 1922. 5 Index numbers in India and Foreign Countries. 6 Retail Froed Index Numbers for India and Foreign Countries. 6 Retail Food Index for India and Foreign Countries. 7 Cost of Living in Bombay. 8 India and Foreign Countries. 9 Retail Food Index for India and Foreign Countries. 8 India and Foreign Countries. 9 Retail Food Index for India and Foreign Countries. 9 Retail Food Index for India and Foreign Countries. 9 Retail Food Index for India and Foreign Countries. 9 Retail Food Index for India and Foreign Countries. 9 Retail Food Index for India and Fore	OUT OF TAXABLE OF TAXABLE OF TAXABLE		
Dispute in Burma The Ahmedabad Strike LABOUR CONDITIONS— Labour in Goal Mines Production of Coal Employment of Women in Mines Indian Labour in Fiji Workmen's Compensation Act, 1923 Workmen's Compensation Act, 1923 Workmen's Compensation in Great Britain. Trade Boards Budget of the International Labour Office. India and the International Labour Office. Accidents and Prosecutions Variations in Efficiency in Cotton Weaving. The Spinning Industry in Japan The Collection of Labour Statistics Japanese Factory Law INDUSTRIAL WELFARE Honorary Correspondents Employment of Women and children Works Committee Meeting. 17 17 18 17 17 18 17 18 18 18 19 19 11 17 18 18 19 11 17 18 18 18 19 11 17 18 18 18 18 18 18 18 18 18 18 18 18 18	1 1600	1.5	
The Alimedabad Strike LABOUR CONDITIONS— Labour in Coal Mines Production of Coal Employment of Women in Mines Indian Labour in Fiji WORKMEN'S COMPENSATION— Workmen's Compensation Act, 1923 Workmen's Compensation in Great Britain. Trade Boards Budget of the International Labour Office. India and the International Labour Office. Accidents and Prosecutions Variations in Efficiency in Cotton Weaving. The Spinning Industry in Japan The Collection of Labour Statistics Japanese Factory Law INDUSTRIAL WELFARE— Honorary Correspondents Employment of Women and children Works Committee Meeting Accidents and Exports of Merchandise—Indian Merchandise—Indian More Strikes in the Bombay, Foods and Non-foods. Works Committee Meeting Accidents and Foreign Countries Retail Food Index for India and Foreign Countries. 46 Retail Food Index for India and Foreign Countries. 47 Cotton Spinning Returns (yarn and woven goods) CHARTS— 1 Cost of Living in Bombay. 2 Progress of the Monsoon, 1922. 4 Rainfall for the period June to November 1922. 5 Index numbers of Wholesale Prices in Indian and Foreign Countries. 48 Retail Food Index for India and Foreign Countries 49 Cotton Spinning Returns (yarn and woven goods) CHARTS— 1 Cost of Living in Bombay. 48 Retail Prode Index for India and Foreign Countries. 49 Retail Prode Disputes in Progress in June 1923 Cotton Spinning Returns (yarn and woven goods) CHARTS— 1 Cost of Living in Bombay. 48 Retail Prode Index for India and Foreign Countries. 49 Retail Prode Disputes in Progress in June 1923 Cotton Spinning Returns (yarn and woven goods) CHARTS— 1 Cost of Living in Bombay. 49 Rainfall for the period June to November 1922. 5 Index numbers of Wholesale Prices in India and Foreign Countries. 40 Retail Prode Disputes in Progress in June 1923 41 Retail Prode Disputes in Progress in June 1923 42 Retail Prode Outer in June 1923 43 Retail Prode Outer in June 1923 44 Retail Prode Outer in June 1923 45 Retail Prode Outer in June 1924 47 Retail Prode Outer in June 1923 48 Re		1.77	Cost of Living Index Numbers for India
Labour in Coal Mines 20 Production of Coal 20 Employment of Women in Mines 30 Indian Labour in Fiji 25 WORKMEN'S COMPENSATION— Workmen's Compensation Act, 1923 21 Workmen's Compensation in Great Britain 21 Trade Boards 24 Budget of the International Labour Office 24 India and the International Labour Office 25 FACTORIES— Accidents and Prosecutions 26 Variations in Efficiency in Cotton Weaving 26 The Spinning Industry in Japan 27 The Collection of Labour Statistics 29 Japanese Factory Law 34 INDUSTRIAL WELFARE— Honorary Correspondents 26 Employment of Women and children 33 Works Committee Meeting 32 Retail Food Index for India and Foreign Countries 46 Principal Trade Disputes in Progress in June 1923		17	and Foreign Countries 46
Labour in Coal Mines 20 Production of Coal 20 Employment of Women in Mines 30 Indian Labour in Fiji 25 WORKMEN'S COMPENSATION— Workmen's Compensation Act, 1923 21 Workmen's Compensation in Great Britain 21 Trade Boards 24 Budget of the International Labour Office 24 India and the International Labour Office 25 FACTORIES— Accidents and Prosecutions 26 Variations in Efficiency in Cotton Weaving 27 The Spinning Industry in Japan 27 The Collection of Labour Statistics 29 Japanese Factory Law 34 INDUSTRIAL WELFARE— Honorary Correspondents 26 Employment of Women and children 33 Works Committee Meeting 32 Cotton Spinning Returns (yarn and woven goods)		"	Retail Food Index for India and Foreign
Production of Coal Employment of Women in Mines Indian Labour in Fiji WORKMEN'S COMPENSATION— Workmen's Compensation Act, 1923 Workmen's Compensation in Great Britain. Trade Boards Budget of the International Labour Office. India and the International Labour Office. Accidents and Prosecutions Variations in Efficiency in Cotton Weaving. The Spinning Industry in Japan The Collection of Labour Statistics Japanese Factory Law INDUSTRIAL WELFARE— Honorary Correspondents Works Committee Meeting Production of Mines June 1923 Cotton Spinning Returns (yarn and woven goods) Labour Office June 1923 Cotton Spinning Returns (yarn and woven goods) Labour Office June 1923 Cotton Spinning Returns (yarn and woven goods) Labour Office Jerogress of the Monsoon, 1923. Progress of the Monsoon, 1923. Rainfall for the period June to November 1922. Index numbers of Wholesale Prices in India and Foreign Countries. Retail Prices of Rice, Pulses, Cereals and Other Articles of food in Bombay. Cost of Living Indexes in India and Foreign Countries. Imports and Exports of Merchandise—India-India-India India Indi		20	Countries 46
Employment of Women in Mines Indian Labour in Fiji WORKMEN'S COMPENSATION— Workmen's Compensation Act, 1923 Workmen's Compensation in Great Britain. Trade Boards Budget of the International Labour Office . 24 India and the International Labour Office . 25 FACTORIES— Accidents and Prosecutions Variations in Efficiency in Cotton Weaving . 26 The Spinning Industry in Japan The Collection of Labour Statistics Japanese Factory Law INDUSTRIAL WELFARE— Honorary Correspondents Employment of Women and children Works Committee Meeting . 32 Employment of Women in Mines . 30 Cotton Spinning Returns (yarn and woven goods) CHARTS— 1 Cost of Living in Bombay. Progress of the Monsoon, 1923. Progress of the Monsoon, 1922. Rainfall for the period June to November 1922. Index numbers of Wholesale Prices in India and Foreign Countries. Retail Prices of Rice, Pulses, Cereals and Other Articles of food in Bombay. Toost of Living Indexes in India and Foreign Countries. Retail Prices of Rice, Pulses, Cereals and Other Articles of food in Bombay. Retail Prices of Rice, Pulses, Cereals and Other Articles of food in Bombay. Works Committee Meeting . 32 Employment of Women and children . 33 Works Committee Meeting . 32	D 1 1 60 1	20	Principal Trade Disputes in Progress in
Undian Labour in Fiji WORKMEN'S COMPENSATION— Workmen's Compensation Act, 1923 Workmen's Compensation in Great Britain. 21 Trade Boards Budget of the International Labour Office . 24 India and the International Labour Office . 25 India and the International Labour Office . 25 FACTORIES— Accidents and Prosecutions Variations in Efficiency in Cotton Weaving . 26 The Spinning Industry in Japan 27 The Collection of Labour Statistics 29 Japanese Factory Law 34 INDUSTRIAL WELFARE— Honorary Correspondents 26 Employment of Women and children 33 Works Committee Meeting . 32 Workmen's Compensation Act, 1923 21 CHARTS— 1 Cost of Living in Bombay. 22 Progress of the Monsoon, 1922. 4 Rainfall for the period June to November 1922. 5 Index numbers of Wholesale Prices in India and Foreign Countries. 4 Retail Prices of Rice, Pulses, Cereals and Other Articles of food in Bombay. 5 CHARTS— 1 Cost of Living in Bombay. 6 Retail Prices of Rice, Pulses, Cereals and Other Articles of food in Bombay. 7 Cost of Living Indexes in India and Foreign Countries. 8 Imports and Exports of Merchandise—India foods. 9 Rate of Exchange in Bombay, Foods and Nonfoods. 10 Wholesale Prices in Bombay, Foods and Nonfoods. 11 and 12 Strikes in the Bombay Presidency.			1 1022
Workmen's Compensation Act, 1923 Workmen's Compensation in Great Britain 21 Trade Boards Budget of the International Labour Office 24 India and the International Labour Office 25 FACTORIES Accidents and Prosecutions Variations in Efficiency in Cotton Weaving 26 The Spinning Industry in Japan The Collection of Labour Statistics Japanese Factory Law INDUSTRIAL WELFARE Honorary Correspondents Employment of Women and children Works Committee Meeting 21 Cost of Living in Bombay. Progress of the Monsoon, 1923. Progress of the Monsoon, 1923. Rainfall for the period June to November 1922. Index numbers of Wholesale Prices in India and Foreign Countries. Retail Prices of Rice, Pulses, Cereals and Other Articles of food in Bombay. Cost of Living Indexes in India and Foreign Countries. Imports and Exports of Merchandise—India Imports and Exports of Merchandise—India foods. Works Committee Meeting 32 Works Committee Meeting 32 Progress of the Monsoon, 1923. Reinfall for the period June to November 1922. Rainfall for the period June to November 1922. Rainfall for the period June to November 1922. Reinfall for the period June to November 1922. Some and Foreign Countries. Retail Prices of Rice, Pulses, Cereals and Other Articles of food in Bombay. Cost of Living Indexes in India and Foreign Countries. Retail Prices of Rice, Pulses, Cereals and Other Articles of food in Bombay. Cost of Living Indexes in India and Foreign Countries. Retail Prices of Rice, Pulses, Cereals and Other Articles of food in Bombay. Cost of Living in Bombay. Wholesale Prices in Bombay. Wholesale Prices in Bombay. Wholesale Prices in Bombay. Some and Foreign Countries. Retail Prices of Rice, Pulses, Cereals and Other Articles of Food in Bombay. Wholesale Prices in Bombay. Some and Foreign Countries. Retail Prices of Rice, Pulses, Cereals and Other Articles of Food in Bombay. Wholesale Prices in India and Foreign Countries. Some and Foreign Countries. Retail Prices of Rice, Pulses, Cereals and Other Articles			Cotton Spinning Returns (yarn and woven
Workmen's Compensation Act, 1923 Workmen's Compensation in Great Britain. Trade Boards Budget of the International Labour Office . 24 India and the International Labour Office . 25 India and the International Labour Office . 26 FACTORIES Accidents and Prosecutions Variations in Efficiency in Cotton Weaving . 26 The Spinning Industry in Japan . 27 The Collection of Labour Statistics . 29 Japanese Factory Law . 34 INDUSTRIAL WELFARE— . 48 Honorary Correspondents . 26 Honorary Correspondents . 26 Works Committee Meeting . 32 I Cost of Living in Bombay. 2 Progress of the Monsoon, 1923. 3 Progress of the Monsoon, 1923. 4 Rainfall for the period June to November 1922. 5 Index numbers of Wholesale Prices in India and Foreign Countries. 6 Retail Prices of fice, Pulses, Cereals and Other Articles of food in Bombay. 7 Cost of Living Indexes in India and Foreign Countries. 8 Imports and Exports of Merchandise—India 10 Wholesale Prices in Bombay. 9 Rate of Exchange in Bombay, Foods and Nonfoods. 10 Wholesale Prices in Bombay, Foods and Nonfoods. 11 and 12 Strikes in the Bombay Presidency.		, 25	goods)48-50
Workmen's Compensation Act, 1923 Workmen's Compensation in Great Britain. 21 Trade Boards Budget of the International Labour Office . 24 India and the International Labour Office . 25 FACTORIES— Accidents and Prosecutions Variations in Efficiency in Cotton Weaving . 26 The Spinning Industry in Japan 27 The Collection of Labour Statistics 29 Japanese Factory Law 34 INDUSTRIAL WELFARE— Honorary Correspondents 26 Honorary Correspondents 26 Employment of Women and children 33 Works Committee Meeting . 32 I Cost of Living in Bombay. Progress of the Monsoon, 1922. Rainfall for the period June to November 1922. Index numbers of Wholesale Prices in India and Foreign Countries. Retail Prices of Rice, Pulses, Cereals and Other Articles of food in Bombay. Cost of Living Indexes in India and Foreign Countries, Imports and Exports of Merchandise—India-			CHARTS—
Trade Boards Budget of the International Labour Office	Workmen's Compensation Act, 1923		
Budget of the International Labour Office	Workmen's Compensation in Great Britain.		2 Progress of the Monsoon 1923
Budget of the International Labour Office			
India and the International Labour Office	Budget of the International Labour Office.		
Accidents and Prosecutions		. 25	
Accidents and Prosecutions Variations in Efficiency in Cotton Weaving. 26 The Spinning Industry in Japan 27 The Collection of Labour Statistics 29 Japanese Factory Law 34 INDUSTRIAL WELFARE— 40 Honorary Correspondents 26 Employment of Women and children 33 Works Committee Meeting 32 Accidents and Prosecutions 26 Retail Prices of Rice, Pulses, Cereals and Other Articles of food in Bombay. Cost of Living Indexes in India and Foreign Countries. Imports and Exports of Merchandise—India 10 Wholesale Prices in Bombay. Foods and Non-foods. 10 Wholesale Prices in Bombay, Foods and Non-foods. 11 and 12 Strikes in the Bombay Presidency.	FACTORIES—		
Variations in Efficiency in Cotton Weaving. 26 The Spinning Industry in Japan 27 The Collection of Labour Statistics 29 Japanese Factory Law 34 INDUSTRIAL WELFARE— 9 Rate of Exchange in Bombay. 48 Honorary Correspondents 26 Employment of Women and children 37 Works Committee Meeting 32 Variations in Efficiency in Cotton Weaving 27 Cost of Living Indexes in India and Foreign Countries. Imports and Exports of Merchandise—India 9 Rate of Exchange in Bombay. 7 Wholesale Prices in Bombay, Foods and Nonfoods. 11 India 12 Strikes in the Bombay Presidency.	Accidents and Prosecutions	. 26	6 Retail Prices of Rice, Pulses, Cereals and Other
The Spinning Industry in Japan The Collection of Labour Statistics Japanese Factory Law INDUSTRIAL WELFARE— Honorary Correspondents Employment of Women and children Works Committee Meeting To Cost of Living Indexes in India and Foreign Countries. Imports and Exports of Merchandise—India Rate of Exchange in Bombay. Wholesale Prices in Bombay, Foods and Non- foods. It and 12 Strikes in the Bombay Presidency.		. 26	
The Collection of Labour Statistics			
INDUSTRIAL WELFARE— Honorary Correspondents Employment of Women and children Works Committee Meeting Page 10 Wholesale Prices in Bombay, Foods and Non-foods. Works Committee Meeting 11 Industrial Strikes in the Bombay Presidency.			
INDUSTRIAL WELFARE— Honorary Correspondents Employment of Women and children Works Committee Meeting Welfare 9 Rate of Exchange in Bombay. Wholesale Prices in Bombay, Foods and Non-foods. 10 Wholesale Prices in Bombay, Foods and Non-foods. 11 and 12 Strikes in the Bombay Presidency.	Japanese Factory Law	. 34	8 Imports and Exports of Merchandise-India.
Honorary Correspondents	INDUSTRIAL WELFARE—		
Employment of Women and children 33 foods. Works Committee Meeting 32 11 and 12 Strikes in the Bombay Presidency.	Honorary Correspondents		
Works Committee Meeting 32 11 and 12 Strikes in the Bombay Presidency.	Employment of Women and children	33	
(The Labour Office accepts no responsibility for opinions expressed in signed articles.)		20	11 and 12 Strikes in the Bombay Presidency,
	(The Labour Office accept	s no responsib	ility for opinions expressed in signed articles.)

н 334-1

THE ===

SOUTH BRITISH INSURANCE Company, Limited.

Authorised Capital \$2,000,000.



Subscribed Capital £1,000,000.

Fire.—Bungalows, Godowns, Merchandise, Furniture and effects and all descriptions of property insured.

Marine.—Hulls, Freight, Merchandise and Specie covered. Special facilities for insuring Baggage.

Transit.—Risks accepted at lowest current Rates per Rail, Steamer and/or Conveyance.

Motor Car.—The "S. B." Policy affords unequalled protection to Motorists.

Claims.—Payable in Bombay, or if desired at any of the Company's numerous Branches and Agencies throughout the world.

Full particulars on application to

HARRY T. GORRIE.

Manager for Bombay Presidency, Malabar Coast and Sind,

Canada Building, Hornby Road, BOMEAY.



THE MONTH IN BRIEF

Employment

The month of June is usually a month of good attendance and satisfactory production in coroon mills owing to the return of workes from their villages and the setting in of the month. In these respects the month of June 1923 was no exception. The supply of labour in the Presidency during the month was generally plentiful in all individuals.

In Bombay City and island only 11 mills, out of a trial of 49 reporting mills, reported s sight deliciency in the supply of labour. The average absentacism in 49 representative tills in Bombey showed an appreciable insprovenent over the attendance of the previous month. The average absenteenin was 13 33. per cent during the month ended 15th of July at compared with 18 36 per cent, in the previous more and 19 4 per cent, two months ago. Out of the total reporting mills only I mill reported a perceptible increase in absenteems. The terrease in absentagion was mall cases reported to be due to the return of workers from their villages. Absenteeinm was reported to be lighest in somming departments and kneet in wanting and recling departments during the nonth under seview. After the monthly pay day, which was on the 15th instant in most mile, absenteemen cose from 12-34 per cent to 17 98 per cent, on the 19th instant. This teach a further slight improvement as comteres with the figures for the preceding month when absenteenon rose from 18:45 per cent to 19 38 per cent, for the same period

in Alumedahad, the supply of labour, owing to the late arrival of the moniton in Guzerat, we plentful in the substitution for review. Most of the milks are responsed to be again associated will pressure after the big stelle in this sente which ended on the 6th of June. No cetabled copports, however, in regard to the time of employment in Antiochabad have been

received, and detailed statistics in regard to absenteement are linestone use available. Arrangements are being made with the Fatmochainal Milliomers' Fasociation to publish associately in this article detailed figures of absenteement in a large mustice of expresentaine mills in this centre from the August issue of the Labour Gezette.

In Dichapur, the supply of labour was plentiful and absenteenin was reported to be decreasing, in the mills for which extens we received, in the mouth under review. The average absenteesin showed a further mator's improvement to 12 M for cent, in the present strongs are compared with 15 ft per cent, in the present strongs are strongs as a compared with 15 ft per cent, in the present strongs are mouth and 22 M for cent, in the present strongs are mouth and 22 M for mouth as ago. The supply of water in Dichapur to which references has been studied in the last two insured the Lobour Cozette, in still causing arrived in this centre. It is reported that the available water supply for the requirements of the town is considerably reduced and this will affect the working of the mills, if aferquate ain in the received helicity the last the present mouth.

In Broach the supply of Labour continued to be acceptante and normal and alternation decreased during the month. The average assemblement with 10° 30 per cent, in the previous month and 7° 43 per cent, two months are. In Sunt the supply of latour continues to be abequate and attachesium decreased as compared with the previous month.

The engineering industry in business experiences are difficulty in obtaining all types of lations. The average attention in engineering workshops (tasset on the returns from tuster large workshops) aboved a further decrease, the ligures being 4 52 per com. in the present month as compared with H is per cont. Itself month as compared with H is per cont. Itself month as compared with H is per cont. Itself month as the first per cont. The month is the month and H is per cont.

GAZETTE

JULY, 1923

reclamations of the Development Directorate the average absenteeism remained unchanged, viz., 4.5 per cent. Similarly, on the construction of chawls (tenements) at Naigaum and DeLisle Road, absenteeism remained at 3 per cent., the level of the previous month. At Worli, on the construction of chawls in connexion with the large scheme of the Development Directorate, absenteeism again showed a slight

decrease to 5 per cent, as compared with 6 per cent. last month and 8 per cent. two months ago. The supply of unskilled labour employed for loading and unloading cargo in the docks by the Bombay Port Trust was equal to the demand. The Port Trust has recently introduced a system of payment by piece work for loading and unloading vessels and storing cargo in the Bombay docks. This has greatly decreased the employment of surplus labour in the docks. The average absenteeism was 20°2 per cent in the month under review as compared with 17.54 per cent, last month and 18.9 per cent. two months ago. In the Chief Engineer's Department of the Bombay Port Trust, the supply of labour was adequate and a decrease in absenteeism was recorded. The average absenteeism was 9.50 per cent. as compared with 12 per cent. last month and 8

the employees. In Karachi the supply of all types of labour was plentiful. The average absenteeism based on the attendance of monthly paid workers employed in the Engineering workshop of the Karachi Port Trust remained at the level of the previous month, viz., 7 per cent.

per cent. two months ago. This decrease was

stated to be due to a decrease in sickness among

The Cost of Living

In June 1923 the cost of living, as described elsewhere in the Labour Gazette, was approximately 2 points below the level of the preceding month. The average level of retail prices of all the commodities taken into account in the cost of living index for the City and Island of Bombay (100 represents the level of July 1914) was 151 for all articles and 146 for food articles only. There is a fall of 7 per cent. as compared with this time last year and a fall of 22 per cent. below the high water mark (October 1920).

The articles have been given the relative importance which each bears to the aggregate expenditure. No allowance is made for any change in the standard of living, because an index number purporting to combine movements in prices with movements in consumption would present great difficulties in construction, interpretation and application. Moreover, such an index would not be materially different from a simple index of the general movement of prices in the case of the working classes. A further reference to the cost of living index will be found on page 7.

The Wholesale Index Number

In June 1923, the general level of wholesale prices in Bombay as shown by the index number continued to be stationary. This level has been maintained constant for the last three months. There was a further fall in non-food articles while food articles continued to rise. The general level is now 75 per cent. above the pre-war level. The movement by groups will be found on page 11 in the article on wholesale prices in June. The fluctuations in the price of foods, non-foods and all articles will be seen in the following table :-

	I	Increase per cent. over July 1914.								
	February	March	April	May	June					
	1923	1923	1923	1923	1923					
Foods	67	7 9	74	76	79					
Non-foods	75	76	76	75	73					
All articles	72	77	75	75	75					

Industrial Disputes

The number of industrial disputes decreased from 11 in May to 7 during June. The number of disputes involving stoppage of work as beginning in June was 6. During June 49,111 workpeople were involved as compared with 44,734 in the previous month and 2,000 in June 1922. The aggregate duration of all disputes during June 1923 was about 160,000 working days, as compared with 1,170,000 in May 1923, and 4,250 in June 1922. The Ahmedabad strike came to an end on 4th June, and this accounts for the great decrease in time loss in June 1923, as compared with May

Labour Legislation

On page 21 of this issue is published a circular letter recently issued by the Government of India to local Governments and Administrations in regard to the appointment of Commissioners under the Workmen's Compensation Act of 1923. This Act was published on page 31 of the Labour Gazette for April 1923 and comes into force with effect from 1st July 1924.

Another circular in regard to (1) the employment of women in mines and (2) the introduction of a system of shifts in mines, has been addressed to local Governments and Administrations by the Government of India. This is also published in this issue on page 30.

Cotton Mill Production

The main features of the cotton mill production during May were (1) a large decrease owing to the strike, in yarn and woven goods in Ahmedabad during May 1923 as compared with the corresponding months of the two previous years; and (2) a slight decrease in woven goods in Bombay city and island in May 1923 as compared with the corresponding months of the two previous years.

	Millions of lbs. of yarn spun.				Millions of lbs. of woven goods produced.			
			May			May		
		1921	1922	1923	1921	1922	1923	
Bombay Island Ahmedabad Other centres	::	28 7 5	30 8 5	28 1 5	18 6 3	17 8 3	16 2 3	
Total, Presidency		40	43	34	27	28	21	

The Bombay Millowners' Association quotations at the end of June 1922 and May and June 1923 are as follows :-

			Net r	ate per lb. i	n annas.
			June 1922	May 1923	June 1923
Longcloth 7. Cloths Chudders	::	::	27½ 24 25	20 <u>1</u> 19 19	20 19 19

The Outlook

During the week ended July 18th, the monsoon was active, and widespread rain fell over the whole country, excluding parts of Sind. At the close of the week the monsoon was very active in Northern India but weak in the Peninsula. On the whole, the rainfall of the week was satisfactory. The rainfall in the last two weeks of July means everything to the crops. The progress of this year's monsoon is compared week by week with last year's monsoon in Charts 2 and 3 in this issue.

While progress in India at the moment is centred in the monsoon, progress abroad is dependant, almost entirely, on Germany and Reparations. The continent of Europe cannot purchase from India and we in India require these markets as does also Great Britain. In Great Britain the number unemployed on the 11th of June showed an increase of 9,953 as compared with the previous week. There was an increase of 12,000 unemployed in Lancashire and Cheshire alone. According to the Ministry of Labour Gazette the decline in unemployment which had been in steady progress since November 1922 received a check in May 1923. On the 26th of May the total number of workers registered as unemployed in Great Britain and Northern Ireland was 1,261,000, the same figure as recorded at the end of April. The cost of living on 1st June, according to the Ministry of Labour Index figure, was 69 per cent. above the level of July 1914 as compared with 70 per cent, above that level on 1st of May 1923. In the United States, according to cable information received by the Acting American Trade Commissioner. the usual seasonal slacking in production and sales is apparent in the building, automotive and lumbering industries. Money is tighter and rates of interest are higher. The prices of wheat, cotton and steel are decreasing while those of corn are increasing.

The Balance of Trade

During June 1923, the visible balance of trade including securities in favour of India amounted to 7.04 lakhs. The corresponding figure for 1922 was an adverse balance of 1,11 lakhs. The trade figures for the last six months for India and Bombay and Karachi are given on the next page.

India

_	January 1923	February 1923	March 1923	April 1923	May 1923	June 1923
Exports (private mer-	29,45	31,60	32,63	30,68	30,00	29,89
chandise). Imports do	21,38	19,37	18,54	21,10	19,28	17,98
Balance of Trade is merchandise.	+8,07	+12,23	+14,09	+9,58	+ 10,72	+11,91
Balance of transaction in treasure (private)		10,78	-7,19	-7,97	4,53	-3,82
Visible balance of trade including securities.		-32	+7,06	+ 2,37	+7,27	+7,50

Bombau

	In lakhs of rupees								
	January 1923	February 1923	March 1923	April 1923	May 1923	June 1923			
Ezgorta (private mer- chandise).	11,68		12,92	12,23	10,69	8.79			
Imports do	7,92	6,60	6,91	8,58	7,40	7,05			
Belongs of Trade in merchandise,	+3,76	+5,69	+ 6,01	+ 3,55	+ 3,29	+ 1,74			
Imports of tressure	5,96	10,39	7,59	7,70	4,20	3,59			
Exports of tressure		7	23	9	13	15			
Belance of transaction	ns - 5,9	6 - 10,32	- 6,86	- 7,61	4,07	- 3,44			

Plus (+) indicates favourable and minus (-) adverse balance.

Karachi

	In luklus of supposs								
-	January 1923	February 1923	March 1923	April 1923	May 1923		June 1925		
Exports (private mer- chandies).	3,31	3,63	2,96	2,	49 3	3,47	5,26		
loports do, .	. 1,70	2,77	1,83	2 2,	.07	1,16	1,92		
Enlarger of Trade	in + 1/2	1 +	86 +1,	14 +	42 +	2,31	+ 3,3		
Imports of tressure		3	6	7	6	6			
Experts of tressure		6							
Balance of transacti	ons +	3 -	- 6 -	7 -	- 6 -	- 6	+		

Norn -Plus (+) signifies not export and minus (-) signifies not import

Business Conditions

The rates for telegraphic transfers in Bombay on London in the first week of the last twelve months are as follows:—

	s. d.			s. d.
August 1922	1 3 3 2	February	1923	1 415
September "	1 332	March	99 '	1 4 1
October "	1 3 17	April	,,	1 4
November "	1 3 5	May	13	1 4 5
December "	1 3 15	June	,,	1 4 1
January 1923	1 $4\frac{1}{16}$	July	,,	1 432

These rates are supplied by the Deputy Controller of the Currency, Bombay.

There was an increase of 2 crores of rupees in Bank clearings in Bombay in June as compared with the preceding month. Karachi and Rangoon clearings were the same, while the clearings in Calcutta increased by 3 crores. The figures for the last three months are as follows:—

In crores of rupees †

	April 1923	May 1923	June 1923	Total January to June 1923
Bombay Karachi Calcutta Rangoon Total (four ports).	67	53	55	237
	3	3	3	18
	76	65	68	457
	9	9	9	58
	155	130	135	770

† 1 Crore = 10 millions or 100 lakhs.

The latest report shows the rupee portion of the reserve in Bombay at 19 crores. In addition there is in Bombay Rs. 14 crores in the form of gold and the percentage of gold and silver in the Paper Currency Reserve for the whole of India is 64 as against 63 in May 1923 and 62 in April 1923.

The average market quotations of 65 cotton mill companies for which quotations are available are as follows:—

January	1922	 Rs.	1,650	October	1922	I	Rs.	1,433
February	**	 **	1,593	November	.,		**	1,266
March	(29	 **	1,604	December			**	1,222
April	**	 **	1,613	January	1923		**	1,255
May	.,	 **	1,609	February				1,216
June	**	 **	1,659	March			**	1,125
July	11	 **	1,688	April	**			1,193
August	**	 **	1,578	May	**		**	1,215
Septemb	er ,,	 **	1,517	June	**		**	1.042

The average amount paid up was Rs. 371 per share throughout the period.

THE COST OF LIVING INDEX FOR JUNE 1923 A fall of two points

All articles .. 51 per cent.

In June 1923 the average level of retail prices for all the commodities taken into account in the statistics of a cost of living index for the working classes in Bombay was two points below the level of the previous month. Taking 100 to represent the level in July 1914, the index was about 153 in May and 151 in June 1923. The general index is 22 per cent. below the high-water mark reached in October 1920, 13 per cent. below the twelve-monthly average of 1921 and 8 per cent. below the twelve-monthly average of 1922. The cost of living index has fallen nearly to the level of July 1918.

In comparison with the previous month, there was a fall of 2 points (or more than one per cent.) in the general level of retail prices of food articles. The important changes during the month in the prices of food-grains were a fall of 29 points in gram, 2 points in rice, and a rise of 5 points in bajri. There was no change in the price of wheat, while jowari fell by 3 points and turdal rose by 2 points. The prices of ghee, sugar, jaggery (gul) and salt remained stationary. The price of tea advanced by 8 points.

All items: Average percentage increase over July 1914

		1918	1919	1920	1921	1922	1923
		Per cent.	Per cent				
enuery		34	82	83	69	73	56
February		34	76	81	62	65 .	55
March		36	72	77	60	65	54
April		44	67	72	60	62	55
May		47	68	73	67	63	53
June		48	74	81	73	63	51
July		49	86	90	77	65	
August		53	79	91	80	64	
September		65	72	92	85	65	
October		75	74	93	83	62	
November		75	73	86	82	60	
December	,,	83	74	81	79	61	
Yearly a	ver	54	75	83	73	64	

4t 33<u>4</u>—2

Food only .. 46 per cent.

The articles included in the index are cereals pulses, other articles of food, fuel and lighting clothing and house rent. The articles have been given the relative importance which each bears to the total aggregate expenditure. No allowance is made for any change in the standard of living since July 1914.

The following table shows the price levels of articles of food in May and June 1923 as compared with that for July 1914, which is taken as 100. The levels are calculated from the prices of articles per standard (or railway) maund or seer on page 8.

- Articles,	July 1914.	May 1923.	June 1923.	of decrease(-) of points in June 1923 over or below May 1923.
Rice	 100	128	126	- 2
Wheat	 100	126	126	
Jowari	 100	110	107	- 3
Bajri	 100	,114	119	+ 5
Gram	 100	143	114	- 29
Turdal	 100	117	119	+ 2*
Sugar (raw)	 100	167	167	
Sugar (refined)	 100	294	294	
Tea	 100	170	178	+ 8
Salt	 100	199	199	
Beef	 100	176	148	- 28
Mutton	 100	231	222	- 9
Milk	 100	191	191	
Ghee	 100	170	170	
Potatoes	 100	159	167	+ 8
Onions	 100	339	331	- 8
Cocoanut oil	 100	113	129	+ 16
All food arti (weighted average)	100	148	146	- 2

Note.—A full explanation of the scope and method of compilation of the index number was published in the Labour Gazette to

JULY, 1923

		١.	Unit of	Annual		Price.		To	tal Expenditur	·c.	
Articles.				Mass Units)	(In crores.)	July. 1914.	May. 1923.	June. 1923.	July. 1914.	May. 1923.	June. 1923,
Cereals—		T	-		Rs.	Rs.	Rs.	Rs.	Rs.	Rs.	
Rice	**	**	Maund	70	5.594	7:177	7:063	391·58 117·47	502:39	494:41	
Wheat	**		**	21	5:594	7:047	7·047 4·667	47.89	52.59	147.99	
Jowari	**	**	**		4:354	4:781	5.120	25.88	29.53	51·34 30·72	
Bajri		**	**	6	4.313	4.922	3 120	27 00		30 72	
Total and Average	-Cereals		-	-	100	126	124	582.82	732.50	724.46	
Pulses-		-					4,022	43.02	61.67	40.00	
Gram			Maund	10	4:302	6:167	4·922 6·974	43·02 17·53	20.55	49.22	
Turdal		**	"	3	5.844	6.849	0 9/4	17 33	20 33	20 92	
Total and Average	-Pulses		-	-	100	136	116	60.22	82.55	70.14	
Other food articles		-		- 1	0.557	14.207	14:287	59.90	100:01	100.01	
Sugar (raw)	**	**	Maund	7	8:557	14.287	22:375	15.24	44.75	44.75	
Sugar (refined)	**	***	"	2	7.620	22:375	71 109	1.00	1.70	1.78	
Tea		**	**	40	40.000	68.083					
Salt			.,,	5	2.130	4.534	4.234	10.65	21.17	21.17	
Beef			Seer	28	0.323	0.268	0.479	9:04	15.90	13.41	
Mutton	**	**		33	0.417	0.964	0.927	13.76	246.19	30.59	
Milk Ghee	**	**	Maund	14	9.198	17:583	17:583 86:484	128.77	129.73	129.73	
Potatoes		**	**	13	50.792	86*484	7:495	49.27	78.55	82.45	
Oniona			**	11	4.479	7·141 5·255	5.135	4.66	15.77	15.41	
Cocoanut Oil			:	3 1	1·552 25·396	28.568	32.651	12.70	14.58	16.33	
Total and Ave	erage—Other	food					104	201.10	700:29	701.70	
articles			-	-	100	184	184	381.18	700.58	701 . 79	
articles	Average—All	food	-	-	100	148	146	1,024.55	1,515.00	1,496.97	
Fuel and lighting- Kerosene oil			-	1		7:500	7:500	21.88	37.50	37.50	
Firewood			Case	5	4:375	7:500	1:281	38.02	61.49	61.49	
Coal			Maund	48	0·792 0·542	0.367	0.333	0.24	0.37	0.33	
Total and A	Average—Fuel	and	-					10.11	00-24		
lighting	**	**	-	-	100	164	164	60.44	99:36	99.32	
Clothing-						1					
Chudders			Lb.	27	0.594	1.203	1.188	16:04	32 48	32.08	
Shirtings T. Cloth	**	**	**	25	0.641	1:385	1:354	16:03	34·63 43·31	33.85	
1. Colli				36	0.283	1 '203	1.188	20.99	45.31	42.77	
Total and Aver	age—Clothing			-	100	208	205	53.06	110:42	108.20	
House rent	.,		Per mont	h 10	11:302	18.700	18:700	113.02	187:00	187:00	
Grand Total	and Gener	al Ave	r.	-	100	153	151	1,251 07	1,911 · 78	1,891 · 41	

Note.—If the aggregate expenditure in July 1914 at the prices ruling in that month was Rs. 1,251.07 crores, the aggregate expenditure in June 1923 at June price levels was Rs. 1,891.41, i.e., an increase of 51 per cent. (Rs. 1,251.67 = 100; Rs. 1,891.41 = 151).

July, 1923



BOMBAY COST OF LIVING INDEX

B

Alternative method of presentation

	Articles.	Articles,			Approximate percentage weight assigned to each article based on		Number.	Weight × Index Number,	
					proportion to aggregate expenditure in July 1914,	May 1923,	June 1923,	May 1923.	June 1923
Cereals—					31'4	128	126	4.019*2	3,956 4
Rice Wheat					9.4	126	126 107	4,019°2 1,184°4	1,18414
Jowari					3.8	110	107	418'0	4061
Bajri		**	11,		2.1	114	119	239.4	2491
	Total	and Ave	rage Index No.		46.4	126	124	5,861 0	5,797
									1
Pulses—					3-1	143	114 119	443·3 152·1	353·4 154·7
Gram Turdal	::				3.1	143 117	119	152*1	154.7
	Total	and Ava	rage Index No.		4.4	135	115	595'4	508:1
	20111	una rive	ingo ingoz i tor					-	-
Other food articles					4:0	167	167	801.6	80116
Sugar (raw)	**			•••	4.8	167 294 170	294 178	352.8	352'8
Sugar (refined)	**	**		••	1.2	170	178	17:0	17'8
Tea Salt			••	**	0.9	199	148	179.1	179.1
Beof	::	::	**		0.7	176	199 148 222 191 170 167		244.5
Mutton	::				11	231 191	191	254°1 1,967°3	244°2 1,967°3
Milk			**		10.3	170	170	1,037:0	1,037.0
Gheo					6.1	159	167	636'0 135'6	668 0
Potatoes			**		4·0 0·4	339	331 129	113'0	132·4 129·0
Onions Cocoanut oil			**	**	1.0	113	127	115 0	127 0
Cocoanut oil			**	**	10		104	8.41419	5,632.8
	Total	and Aver	age Index No.		30.6	182	184	5,61617	3,032.0
Fuel and lighting—						171	171	307:8	307'8
Kerosene oil					1.8	162	[62 6]	486 0 6'8	486°0
Firewood				**	3.0 0.1	68	01		
Coal		**	**	**	01	-	163	800.6	799-9
	Total	and Aver	nge Index No.		7 4.9	163	III	100 0	
		.,,,,,,,,,,,,,,,,,,,,,,,,,,,,,,,,,,,,,,				1	200	263.9	260.0
Clothing-					1.3	203	211 204	280°8 350°2	274·3 346·8
Dhoties		**		• •	1·3 1·3 1·7	203 216 206	204	330 2	340.0
Shirtings T. Cloth		••			1.7	200	-		
11000		••	"			208	205	894'9	1,189
	Total a	nd Avara	ge Index No.		4.3	200	-		1.601.6
		ing styona	Bo 1111100 1 101	-	-	165	165	1,501.5	1,501 '5
House rent					9.1	-	-		
				-	100				
	Gr	and total	of weights		100		151	15,270 1	15,120 7
				-		153			

LABOUR A

COMPARISON OF COST OF LIVING

India (Bombay) and the United States of America

Research Report No. 57* of the National Industrial Conference Board, New York, estimates the increase in the total cost of living for average American wage-earners families at 58 4 per cent. between July 1914 and November 1922. The following table shows for India and the United States of America the percentages of increase between July 1914 and November 1922 in the cost of the major heads of expenditure with their respective weights.

Group percentage increase in November 1922 over July 1914

Budget items,		Relative import- ance in pre-war family budget.		crease betwe	tage in- in cost en July nd Nov- 1922.	Percentage increase as weighted in total budget.	
		U.S.A.	India.	U.S.A.	India.	U.S.A.	India.
Food		43"1	81 7	45	55	1914	4419
Fuel and light		5"6	4"9	86	67	4"8	3"3
Clothing		13"2	4"3	60	128	7"9	5"5
Rest		17"7	9.1	67	65	11"9	5"9
Sundries		2014		71		14"4	
All isems		100.0	100"0			58"4	60

The last two columns in the above table show how much each major head of expenditure contributed to the increase in the total cost of living index. The comparatively high increase of food and clothing in India is noticeable.

Between July and October 1920, when the peak of the rise in the cost of living since July 1914 was reached in the United States of America and India respectively, and November 1922 the variations in the cost of living were as follows:—

	U.S.A. Per cent.	India. Per cent.
Food	 34	— 19-7
Fuel and light Clothing	 + 12	+ 5-7
Rent	 40	- 21.6
Sundries	 + 6	Nil.
All items	 22.5	- 17:1

*Changes in the Cost of Licing-July 1914 to November 1922, Research Report No. 57, National Industrial Conference Board, New York. The decrease in food and clothing in India is much less than in the United States of America.

COST OF LIVING IN ASIA

AN AMERICAN VIEW

The results of an extensive personal investigation by Mr. Walter H. Rastall of the Department of Commerce, Washington, in regard to the markets for industrial machinery in India, Ceylon and the countries of the Far East, are embodied in an interesting report* recently published.

In a section of the report dealing with the cost of living in Asia, Mr. Rastall says "the cost of living is rising so rapidly all over Asia that the matter needs to be reviewed frequently. In order to emphasize the variation in the cost of living in the different cities of Asia, it is well to summarise certain totals (of monthly expenses) appearing in the journal of the British Chamber of Commerce of Shanghai."

			Young bachelor.							
Localities.			" Mess "	Boarding house.	Hotel.					
			Rs. a. p.	Rs. a. p.	Rs. a. p.					
Burma Shanghai Tientsin Hongkong	::	::	454 2 0 596 14 0 710 11 0 555 10 0	459 0 0 643 15 0 642 0 0 604 11 0	522 7 0 948 4 0 726 1 0 904 6 0					

Rs. a. p. Rs. a. p. Rs. a. p. Rs. Shanghai						You	ng ma	rrie	d co	uple.	
Burma	Localities.								Hotel.		
	anghai entsin			1,198 1,285 1,543	4 15 3	0 0 0	957 1,085 1,321	0	0	1,098 1,665 1,541	10

* Asiatic Markets for Industrial Machinery by Walter H. Retul (Special Agents Series No. 215, Department of Commerce, Washington Government Printing Office, 1922, Priec 60 cents). "Fuel has been included in the Tientsin figures and omitted from the Shanghai table. Telephone, medical attendance, and contingencies are excluded. Also, this represents the standard of living of those in subordinate positions.... In Japan the cost of living is higher than in Shanghai. A somewhat similar investigation made by some business men in Tokyo showed that a married man without children, in a position carrying no social responsibility whatever, as for instance one sent to supervise the erection of a plant, could not possibly get along on less than 800 yen (practically Rs. 1,232-11-0) per month."

COST OF LIVING IN IRELAND

INCREASED PRICES

According to a report published by the Ministry of Industry and Commerce, the cost of living in Ireland in January 1923 was 90 per cent. above the level of July 1914. The retail prices which showed a fall of 3 per cent. between March 1922 and June 1922, rose gradually after June, resulting in an aggregate increase of about 3 per cent. in January 1923. The cost of living in January 1923 approximately reached the level of March 1922. Noticeable changes during the quarter ending mid-January 1923 were (1) decreases of 10 per cent. in bacon and 3 per cent. in potatoes, and (2) increases of 13 per cent. in milk, 6 per cent. in tea and 4 per cent. in butter. The decrease in the prices of bacon and potatoes was counterbalanced by an increase in the prices of milk, butter and tea, thus showing an increase of about 1.1 per cent. in the general level of food prices. Changes in the other groups were decreases of about 2 per cent. in clothing, 1.4 per cent. in fuel and lighting and an increase of nearly one per cent. in house-rent. The following table compares the cost of living levels in India (Bombay) and in Ireland:

	India. (Bombay.)	Ireland.
July 1914	 100	100
March 1922	 165	191
June	 163	185
October ,,	 162	189
January 1923	 156	190

It will be seen from this table that while prices in India have fallen steadily since March 1922, in Ireland they show a gradual rise.

н 334-3

WHOLESALE PRICES IN JUNE

Вомвау*

In June 1923, the general level of wholesale prices in Bombay continued to be stationary. This level has been maintained constant for the last three months. In comparison with the previous month, there was a further rise in food articles, while non-food articles continued to fall. There was also a rise in the prices of food-grains. In comparison with the corresponding month of last year, prices have fallen by 8 per cent., the fall from the twelve-monthly average of 1922 being about 5 per cent.

The present index number is based on carefully collected market prices and is indirectly weighted. Food articles number 15 and non-food 28. The base is the pre-war month, July 1914. The index is published at the request of business firms in Bombay, in such a way as to show the relative level of average wholesale prices, and the groups have been selected primarily with a view to suit the conditions of Bombay's trade.

The net result of movements in the groups is set out below:

Wholesale Market Prices in Bombay

the same of the sa			25407
		(—) per o	(+) or decrease cent. in June impared with
Groups.	No. of items,	the preceding month (May 1923).	the corresponding month of last year (June 1922).
1. Cereals	7 2 3 3 3	+ 3 + 3 - 6 + 6	- 24 - 29 + 6 + 31
Total food	15	+ 2	- 4
5. Oilseeds 6. Raw cotton 7. Cotton manufactures 8. Other textiles 9. Hides and skins 10. Metals 11. Other raw and manufactured articles	4 5 6 2 3 5	+ 2 + 3 - 2 - 11 + 1 - 2	- 12 + 4 - 17 - 17 - 6 - 3 - 26
Total non-food	28	- 1	- 9
General average	13		- 8

* Wholesale prices in Karachi will be found on pages 40-42.

12

JULY, 1923

GAZETTE

The index number for food articles stood at 179 in June as against 176 in May, thus showing a rise of nearly 2 per cent. Food prices have now risen to the level of March 1923 and this is the highest level recorded since September 1922. Cereals and pulses advanced by three per cent. each. There was, however, a fall of 6 per cent. in the average price of sugar. The average for "other food" advanced by 6 per cent. during the month.

In June 1923, the average level of non-food articles showed a further fall of nearly one per cent. The level now reached is the lowest so far, during the year. There was a fall of 11 per cent. in the average prices of hides and skins and 2 per cent. in cotton manufactures. Changes in other important groups were, increases of 3 per cent. in raw cotton, 2 per cent, in oilseeds and one per cent. in metals.

The subjoined table compares June 1923 prices with those of the preceding months and of the corresponding month of last year. The table expresses the price levels as percentages of the twelve-monthly average of 1922:—

100 = average of 1922

Groups.		June 1922.	Sept. 1922.	Dec. 1922.	March 1923.	May 1923.	June 1923.
L Cereals		102	99	78	77	7 5	78
II. Pulses		91	90	75	66	62	65
III. Sugar		101	98	100	112	114	108
IV. Other food		100	164	115	128	122	130
Total foo	d	101	100	91	96	95	96
V. Oilseeds		109	96	96	99	94	96
VL Raw cotton		112	106	102	118	113	117
tures	refag.	105	94	91	93	89	87
VIII. Other textiles		100	100	100	100	100	100
DX. Hides and Si	ins	96	100	86	94	113	101
X. Metals	**	102	97	100	100	99	99
XI. Other raw manufactu articles	and red	101	95	96	76	76	75
Total anni-lood		104	98	95	96	96	95
General orienge- articles	-al	103	98	94	96	95	95

The main fact which emerges from this table is that the general level of wholesale prices in Bombay is now below the average of 1922.

The following table is intended to show the annual movements in food and non-food wholesale prices:—

Annual wholesale prices July 1914 = 100

	_		Food.	Non- food,	Ali articles,
Twelve-monthly	average	1918	 170	270	237
	2.9	1919	 202	233	m
29	10	1920	 206	221	215
"	11	1921	 193	198	196
	**	1922	 186	183	184
Six-monthly	"	1923	 175	176	175

The construction of the wholesale index is shown in the following table:—

The Construction of the Index

					1914.	Jun	190.
No.	Articles.				Total Num- bers.	Total Num- bers.	Ane.
1	Cereals (Rice, wheat, jowari, barley and bajri).	7	Index	Nos.	700	895	18
2	Pulses (Gram and turdal).	2	- ,,	.,	200	181	91
3	Sugar (Refined and raw).	3	99		300	702	24
4	Other articles of food (Ghee, salt, etc.)	3	.,		300	907	312
5	Total, all food	15	11		1,500	2,55	LO.
6	Oil seeds (Linseed, rape- seed, poppyseed and gingelly)	4	.,		400	535	134 211
7	Raw cotton	3		,,	300	634	40
8	Cotton manufactures (Long cloth, shirtings, chudders, etc.)	6	,,	,	600	1,271	212
9	Other textiles (Silk)	2	**		200	27	14
10	Hides and skins	3	**	,,	300	431	
11	Metals (Copper braziers, steel bars, tinplates, etc.).	5			500	929	18
12	Other raw and manu- factured articles (kero- sene and coal)	3	н	,,	300	0	TE TE
13	Total, non-food	26	P+		2,600	4583	15
14	General Average ,,	41	,,		4,190	7,185	-

COMPARATIVE RETAIL PRICES

BOMBAY, KARACHI, AHMEDABAD, SHOLAPUR AND POONA

The following table compares the retail prices in Karachi, Ahmedabad, Sholapur

Poona with those in Bombay in May and June 1923 (Bombay prices = 100). It will be seen that the retail price levels in all the four centres are below the level in Bombay.

Bombay prices in May 1923 = 100

Articles.	Bombay	.Karachi.	Ahmed- abad.	Sholapur.	Poona.
Cereals—	-	1			
Rice	100	94	112	99	124
Wheat	100	74	95	98	90
Jowari	100	77	77	77	85
Bajri	100	80	116	92	103
Average-Cereals	100	81	98	92	101
Pulses-					
Gram	100	66	91	70	71
Turdal	100	83	97	90	112
Average-Pulses	100	75	94	80	92
Other articles of food-				-	
Sugar (refined)	. 100	93	102	110	104
Jagri (Gul)	100	89	93	83	74
Tea	100	78	118	94	90
Salt	100	73	79	98	99
Beef .	100	99	66	66	66
Mutton	. 100	65	78	65	71
Milk .	. 100	47	57	76	83
Ghee .	. 100	84	103	79	97
Potatoes	. 100	63	70	199	65
Onions	. 100	• 63	69	127	52
Cocoanut oil	. 100	98	112	96	98
Average-Other article	s				
of food	. 100	77	86	99	82
Average-All food	d				-
articles .	. 100	78	90	95	87

Bombay prices in June 1923 = 100

Cereals—		June 1.			
Rice	160	04	112	105	
Wheat	. 100	94	113	105	141
		72	93	94	90
Jowari .	. 100	78	82	81	87
Bajri .	. 100	74	110	90	99
Average—Cereals.	. 100	80	100	93	104
Pulses-					
Gram .	100	83	116	88	83
Turdal .	100	82	83	91	102
Average—Pulses.	100	83	100	90	93
Other articles of food-		7			
Sugar (refined)	. 100	88	102	114	104
Jagri (Gul)	100	86	93	70	74
Tea	. 100	75	113	90	96
Salt	100	73	79	98	99
Beef	100	118	78	78	78
Mutton	100	67	81	54	74
Milk	100	43	57	76	83
Ghee	100	86	106	74	97
Potatoes	100	87	82	134	79
Onions	100	49	78	- 65	68
Cocoanut oil	100	82	98	82	94
Average-Other article					
or tood	100	78	88	85	86
Average-All food					
articles	100	79	92	87	91

On page 44 will be found statistics of food prices in May and June 1923 for Bombay, Karachi, Ahmedabad, Sholapur and Poona.

These are official prices supplied through the Director of Agriculture to the Labour Office, and are averages of prices taken eight times a month from retail shopkeepers patronised by the labouring classes. The articles selected, seventeen in number, are those commonly consumed by the working classes.

FOOD-GRAINS IN BOMBAY ABOUT 80 YEARS AGO

A comparison of the present prices of certain food-grains with those in 1846 affords a striking example of the rise which has taken place during the last 77 years. The prices of 1846 are taken from a paper read before the Royal Statistical Society in 1847 by Lieut.-Col. W. H. Sykes who was Statistical Reporter to the Government of Bombay in 1824 and did great pioneering work in Indian Statistics. He was Vice-President of the Royal Society having been elected a Fellow in 1834 and Chairman of the Board of Directors of the East India Company in 1856.

The following table compares the present level of retail prices of three principal foodgrains in some important districts of the Presidency, with those of the period ending 15th August 1846. This period was one in which the monsoon failed, resulting in a scarcity of food-grains and high prices.

The retail price of food-grains expressed in seers per rupee in 1846 and 1923

			Rice	l w	heat.	
Districts.		1846.	1923.	Expressed as a per- centage of prices in 1846.	1846.	1923.
		Seers.	Seers.	(1846====================================	Seers.	Seers.
Ahmedabad			5.00	514	27:08	6.00
Chaira		16.79	5.25	320	22.66	5:50
Broach		27 · 20	5.00	544	12.85	6.00
urat		21.23	6:00	354	13:96	6.69
Thana	• •	18.81	5.06	317	12:64	4-25
Khandesh Kolaba	-	19.33	6.31	252 306	18194 11159	6-63
		17 77	0),	,00	11.33	4.63
(unweighed)				372		

JULY, 1923

In spite of the comparatively high prices that must have been ruling in the fortnight ending 15th August 1846 on account of the failure of the monsoon, it will be seen from the above table that, since 1846, the prices of food-grains have risen to a very large extent. The average price of rice is now nearly four times the price in 1846, while the price of wheat has trebled and that of gram nearly doubled since 1846. Prices appear to have risen more in Ahmedabad and Kaira than in other districts. The rise in the price of rice is, however, at a maximum in Broach. Comparative figures for Bombay City and Island, on the same basis are not available.

WAGES IN MINES IN THE BOMBAY PRESIDENCY

WEEKLY EARNINGS

An account of the working of the two manganese mines in the Panch Mahals, during the year 1921, was published on page 19 of the Labour Gazette for May 1922. It will be remembered that manganese is the only mineral of importance mined in the Bombay Presidency, and that the two mines—the Shivraipur and Bamankuwa-are situated in the Halol Taluka of the Panch Mahals. During the year ended 31st December 1922, both the mines worked for 312 days each. The ore is raised by hand labour. The total quantity of manganese ore raised at these two mines in 1922, was 23,518 and 16,185 tons respectively as against 29,574 and 14,702 tons in the previous year. The average number of

persons employed in the mines during the year under report was 923 in the Shivrajpur mine and 682 in the Bamankuwa mine as against 1,153 and 668 respectively in 1921. The former mine employed 538 men over 12 years of age, 312 women over 12 years of age, the figures for the other mine being 415 men, 224 women and 43 children. Their wages are given in the following table.

Class	of Labour	r.	Average weekly earnings per person.						
			Shivrajpur.						
Miners		{ Men Women	 Rs. a. p. 3 13 0 3 1 0	Rs. a. p. 3 2 0 2 7 0					
Other persons under ground.	employed	{ Men { Women	 6 14 6	4 14 0 2 7 0					
Other persons on surface.	employed	{ Men Women	 4 10 6 2 10 0	3 9 0 -2 7 0					

The average number of hours worked per week per person was 54 in both the mines.

The number of accidents during the year in the Shivrajpur mine was 6 (3 fatal and 3 serious) as against 5 in 1921, and there were 2 accidents in the Bamankuwa mine as against the same number in 1921. There were no prosecutions under the Mines Act during the year.

Short Time in Bombay Mills

The question of short time in the mills in Bombay, referred to on page 20 of the Labour Gazette for June 1923, was again discussed at a meeting of the Committee of the Millowners Association on July 11th. It was pointed out that stocks of unsold cloth in the mills in Bombay were only slightly less in the first week of July than those of the corresponding week of the preceding month. The demand for cloth in the market had, however, been somewhat brisker towards the end of June and early July as a result of the arrival of the monsoon. In view of this, further discussion on short time was postponed until the meeting to be held next month.

INDUSTRIAL DISPUTES IN THE PRESIDENCY

Disputes in June

On page 47 will be found a statement of each dispute in progress during June 1923, with the number of workpeople involved, the date when the dispute began and ended, the cause and the result. The word "dispute" in the official sense means an interruption of work and it is here used in that sense as virtually synonymous with "strike". A dispute, as counted by the Labour Office, is an interruption of work involving ten or more persons and of not less than twenty-four hours' duration. Detailed statistics have been collected since 1st April 1921, the date on which the Labour Office was instituted.

Summary tables have been constructed in order to show the position at a glance. Table I shows the number, magnitude and duration of strikes in June 1923.

I.—Industrial Disputes classified by Trades

	in	ber of dis progress June 1923	in	Number of workpeople involved	in work-
Trade.	Started before 1st June.	Started in June.	Total.	in all disputes in progress in June 1923.	of all disputes in progress in June 1923.*
Textile	1	6	7	49,111	159,837
Engineering					
Miscellaneous					
Total, June 1923	1	6	7	49,111	159,837
Total, May 1923	5	6	11	44,894	1,169,930

*i.e., the number of workpeople multiplied by the number of working days, an allowance being made for workers replaced by

There were 7 industrial disputes in June 1923, all of which were in cotton mills. The number of workpeople affected was about 49,000 and the working days lost (i.e., the number of workpeople multiplied by the number of working days less workers replaced)

H 334-4

Workpeople involved .. 49,111
159,837, which is a large decrease on the May 1923 statistics. This decrease is due to the termination of the general strike in the

Table II shows the causes and results of the disputes.

Ahmedabad mills.

II.—Industrial Disputes—Results February to June 1923

		Februar 1923.	Marc 192		May 1923	
			-	_		
Number of strik lock-outs	es and	22	9	14	1 11	7
Disputes in pr	ogress	2	1	1	5	1
Fresh disputes b	egun.	20	8	13	6	6
Disputes ended		. 22	9	9	10	6
Disputes in pro	gress			5	1	1
Number of workp involved	eople	11,789	3,167	51,807	44,894	49,111
Aggregate duratio working days	n in	68,590	37,298	1,116,303	1,169,930	159,837
Demands—						
Pay		- 13	3	7	4	4
Bonus		2			2	
Personal		5	4	1	2	2
Leave and hours			1-			
Others		2	1	6	3	1
Results-						
In favour of emplo	oy-	7	6	1	1	
Compromised		1	1	2		2
In favour of emplo	y- 	14	2	6	9	4
T1 1 .			11 1		1	.1

The last summary table shows, among other things, the proportion of strikes settled in favour of the employers, the employees, or compromised.

III.—Industrial Disputes

			Prop	ortion set	tled	
Month.	Number of strikes and lock- outs.	Aggregate duration in working days.	In favour of employ- ers. (Per cent.)	In favour of employ- ees. (Per cent.)	Com- pro- mised. (Per cent.)	În pro- gress. (Per cent.)
1	2	3	4	5	6	7
April 1921	6	184,450	33	17	17	33
May 1921	11	227,115	27	9	18	46
June 1921	10	79,804	70	10		20
July 1921	10	12,268	60	10	10	20
August 1921	14	192,001	36	36	7	21-
September 1921.	21	256,498	80	10		10
October 1921	15	231,896	27	13	27	33
November 1921.	31	62,009	29	42	19	10
December 1921.	9	26,321	78	11	11	
January 1922	17	33,389	65	18		17
February 1922.	12	32,087	67	8	17	8
March 1922	8	300,829	75		25	
April 1922	15	18,352	54	13	20	13
May 1922	15	54,930	80		7	13
June 1922	10	4,250	70 .	20	10	
July 1922	14	58,809	93		1	**
August 1922	13	87,927	62	15	8	7
September 1922.	7	20,709	71		0	15
October 1922	24	62,372	29	25	12	29
November 1922.	21	60,287	67	14	13	33
December 1922.	10	22,806	80	. 1	10	9
January 1923	6	14,908	50	17	10	10
February 1923	22	68,590	64	32 -	*	33
March 1923	9	37,298	22	(2	4	••
April 1923	14 1,	111,103	40		11	••
May 1923	11 1,	169,930	82	9	13	40
June 1923	7	59,837	57			9 .
-	-				29	14
Totals or (cols.4 to 7) Average	362 4,5	590,775	58	15	11	16

A General Review of Disputes

The termination of the general strike in 56 Ahmedabad cotton mills on June 4th was followed by a temporary lull in industrial unrest in the Presidency. The strikes during lune were, with one exception, of short

During the month there were seven industrial disputes in the Presidency as compared with eleven in the preceding month. All the disputes were in the cotton millindustry, Four of these were due to the question of pay, out of which two were settled in favour of the employers and two were compromised.

Вомвау

Five disputes were reported in Bombay City and Island during June, four of which were settled in favour of the employers, and in the remainder, the demands of the strikers were partially granted. About 2,150 workers of the Bradbury Mills struck work on June 1st against the introduction of a new rule to the effect that absentees' pay should be withheld until 14 days after the pay day in place of the usual 8 days. The management partially yielded to the demand and the strikers resumed work. A strike among the workers of the Spring Mill, on June 1st, involved 1,300 workers directly and affected nearly the same number of work-people indirectly. The strike was in protest against (1) the introduction of an attendance ticket system into the Weaving Department, and (2) the insufficient supply of yarn. The management did not concede to the demands and the strikers were compelled to resume work unconditionally after remaining on strike for 17 days. Another strike occurred in the Folding Department of the same mill when 200 workers struck work against a notification issued by the management to the effect that those workers who were compelled to be idle during the first strike were not to be paid for the idle days. The management did not grant the demand and the strikers resumed work unconditionally. There was another strike about the end of June in the Standard Mill affecting about 590 workers. The strikers demanded an increase of two pies per pound of cloth produced. The management prom to consider their demand, after enquiry into

the existing rates in other mills, provided the strikers resumed work. The strikers refused to do so in the beginning, but afterwards resumed work unconditionally. About 350 weavers in the Madhaorao Scindia Mill struck work on the 29th lune in protest against the dismissal of a weaver, and demanded his reinstatement. The management refused to concede to their demand. The strikers were paid off and new hands engaged in their places.

AHMEDABAD

Mention is made above of the general strike at Ahmedabad which came to an end on the 4th June when a compromise was effected between the representatives of the Millowners' Association and the Labour Union. The strike was reviewed on page 23 of the Labour Gazette for June 1923. The decision of the Sessions Judge of Ahmedabad who was appointed an Umpire to decide the dispute regarding the interpretation of the last Bonus Award will be found on this page

On 23rd June there was a small strike of 20 weavers in the Rainagar Spinning and Manufacturing Co., Ltd., against the dismissal of a Mukadam. The strike was of short duration, the strikers resuming work uncondi-

tionally the next day.

OTHER CENTRES

A strike of 160 sewers employed by the various firms in Karachi, which was in progress at the end of May was subsequently reported in June. The strikers demanded an increase in the rates of wages, which was granted by the firms concerned. This was the only dispute out of 11 in June that was settled in favour of the employees.

Strike in Burma

According to the Labour Officer, Government of Burma, the general strike in the oilfields of Yenang-Yaung and Singu, Magwe District, Burma, which took place in March 1923, affected a total of 6.505 workers. The strike was the outcome of a number of grievances which had been put forward by the workers as far back as November 1922. The strike lasted until the end of April when a compromise was arrived at. The situation in the oil-fields is still disturbed.

THE AHMEDABAD STRIKE

THE BONUS AWARD

A reference was made on page 23 of the June issue of the Labour Gazette to the appointment of the District and Sessions Judge at Ahmedabad to act as umpire in regard to the dispute regarding the interpretation of the last Bonus award. The point at issue in connexion with the bonus award, which was arrived at con-jointly by the President of the Millowners' Association and Prof. A. B. Dhruva on 1st October 1922, relates to the correct interpretation of clause 1 (b) of the award. This is as below :-

A person who is absent for 15 days or more in any month shall lose his bonus for the whole month. but this rule of 15 days' absence shall not apply to

December 1921."

The month of December 1921 was excluded as in this month the Congress meetings were

held in Ahmedabad.

The contention of the Millowners' Association was that the days of absence in the several months should be totalled up, reduced to months and counted against the worker, fifteen days being allowed as a matter of grace from the total days absent. The Labour Union maintained on the other hand, that absence for less than fifteen days in any particular month should be condoned and the whole month should be reckoned as a full working month in calculating the period qualifying for the bonus.

The decision of the umpire on the question referred to above, was to the effect that under clause I (b) of the award, periods of absence of less than fifteen days in any particular month should be condoned in calculating the period qualifying for the bonus. They should not be totalled up, reduced to months and counted against the workers". It may, therefore, be said that the award of the umpire over the disputed clause was in favour of the

employees.

As stated in the lune issue of the Labour Gazette, referred to above, the general strike of cotton mill operatives in Ahmedabad ended on June 4th when an agreement was arrived (1) by fixing the reduction of wages at 15 5/8 per cent. on the monthly wages of all operatives and (2) by referring the question of the

July, 1923

18

interpretation of the last bonus award to an umpire. Thus, with the decision of the umpire in regard to the latter, the longest strike the Bombay Presidency has experienced for over two years ended in a compromise between the parties concerned. The award of the umpire is given in extsenso below:—

THE AWARD

"A difference having arisen between Sheth Mangaldas Girdhardas and Professor Anandshanker Dhruva regarding the interpretation of the Bonus Award jointly delivered by them on 1st October 1922, the question was referred to me for decision by the President of the Labour Union and the Secretary to the Millowners' Association, on behalf of their respective Associations. Both parties agree to accept my decision as final and binding. The conditions laid down by Government for my acceptance of the office of Umpire are thus fulfilled.

Professor Anandshanker Dhruva, Shrimati Ansuya Behn and Mr. Shankerlal Banker stated their case before me on behalf of the Labour Union and Mr. Gordhandas J. Patel and Sheth Mangaldas G. Parekh on behalf of the Millowners' Association. The proceedings were taken down in shorthand by Mr. Hormasji E. Mehta, who has supplied me with an excellent transcript. Both sides have also put in a detailed statement in writing of their case.

The point in dispute relates to the correct interpretation of clause 1 (b) of the Award which runs as follows:—

A person who is absent for 15 days or more in any month, shall lose his bonus for the whole month; but this rule of 15 days absence shall not apply to December 1921 (The Ahmedabad Congress month).

It is common ground that under this clause an operative who has been absent for fifteen days or more in any particular month forfeits the bonus for the entire month. But if a worker has been absent for a number of days in different months, but less than 15 days in each month, are these days of absence to be reckoned against him in calculating the period qualifying for bonus?

The contention on behalf of the Millowners' Association is that the days of absence in the several months should be totalled up, reduced to months and counted against the worker, fifteen days being allowed as a matter of grace. The contention of the Labour Union on the other hand is that absence for less than fifteen days in any particular month should be condoned and the whole month should be reckoned as a full working month in calculating the period qualifying for bonus.

It is admitted for the Millowners that the mode of calculation for which they contend is not expressly embodied in the Award. But it is argued that in construing the Award, effect must be given to the tacit understanding between the Arbitrators that details not specially provided for were left to be adjusted on the basis of the previous awards.

On behalf of the Labour Union Professor Anandshanker stated that the previous awards did not form the basis of discussion before the Arbitrators and that he was not aware of their contents. He emphasised that he signed the present award, fully believing that the penalty provisions against absentee workers which it contained were exhaustive and not supplementary to the penalties previously enforced of which he was unaware.

I accept implicitly the statement of Sheth Mangalds that though the point was not expressly mentioned between the Arbitrators, yet when he signed the Award he tacitly assumed that the proviso for which he contends was one of its implied terms. If corroboration were needed, it is to be found in the instructions which he immediately issued to the Mills from the Millowners' Association in this sense.

With equal readiness I accept Professor Anandshanker's assurance that he had absolutely no idea that the penalty proviso now in dispute was one of the terms of the previous awards and that if he were asked in the witness box, he would say that it was not to be inserted in the present award.

Evidently this was a question to which the minds of the Arbitrators were not pointedly directed. It was a casus improvisus. I have to find a solution in the terms of the Award as it stands. And in attempting to do so, I have to confine myself to the four corners of the document with special reference to the language of the disputed clause and the context in which it found without regard to extrinsic considerations save when the language and the context imperatively demand it.

Now the Award after reciting in the preamble that the Arbitrators, having considered the oral and written agreements of both parties and having considered the relevant circumstances, with a view to promote harmony between the parties, announced their decision directs by clause (1), which is the dominant clause, that Millowners shall give one month's salary with three rupees as bonus, the maximum not to exceed fifty-five rupees, to those operatives who have worked for a full twelve months.

To this clause there are three provisos. Provided I (a) provides for a proportionate deduction from the full amount of bonus, or integer bonus as it is called for each month of non-attendance. And provided I (b) lays down that a person who is absent for bonus or more in any month shall lose his bonus to

the whole month. With the third proviso we have

Ex facia of the award then the period qualifying for the integer bonus is a twelve month. The unit for calculating the period of non-attendance is one month. Further by an express provision the Award directs that absence for fifteen days or more in any month shall involve the forfeiture of bonus for the entire month.

The inference is that absence for less than fifteen days in any month shall not entail the forfeiture of bonus for that month and for the purposes of bonus that month shall be considered a full working month. Because the ordinary cannon for interpretation is expressic uniusest exclusive alterius.

Professor Anandshanker was not a party to the earlier awards and not informed of their provisions, It would therefore not be right to hold, with reference to any matter in dispute actually referred to arbitration, that the terms of the earlier awards impliedly governed the present settlement, unless they were expressly superseded, because the consensus ad idem of both arbitrators to such an arrangement would be wanting.

Bai Ansuya Behn's leaflet merely reassures the operative that the old concession regarding childbirth, accidents, death, etc., would still continue in force under the present award. Incidentally the leaflet states that "in this award, only those conditions as have been altered from the last year's Award are given". This statement in my opinion refers only to details about which there was no controversy such as concession dictated by the humanity of the Millowners to which they still adhere. The statement cannot, I think, be strained so as to embrace matters about which there has been a difference which had been referred to arbitrators, and about which there was a pronouncement.

Certain extrinsic considerations were pressed on my attention as material to the interpretation of the disputed clause. It was forcibly suggested that on the interpretation of the Labour Union, a worker who is absent for 168 days in the year, 14 days each month, would be entitled to the same amount of bonus as a worker who works the full twelve months. It is never safe to base an argument on extreme cases. It is a trite saying that hard cases make good law.

Then it was said that to interpret the Award in this way would be to put a premium on irregularity and indiscipline on the part of the operatives. But the present award rendered the provisions against absenteeism more stringent than before (1) by raising the period of attendance qualifying for the integer bonus from nine months to twelve months, (2) by entailing forfeitures of the entire month for absence of 15 days or more. The interpretation for which the Millowners contend would import a third condition of stringency for which the Award furnishes no warrant.

The point at issue between the Millowners and the Labour Union is a comparatively simple one. The amount involved is inconsiderable. But the question was keenly contested on behalf of the Millowners because it was said that the ostensible reason for the last strike was this bonus grievance and the Millowners felt that it was a matter of prestige with them especially as they had been branded in the public press as cruel and unjust. Expression was also given to an apprehension that if the decision went against them, it would stiffen the attitude of labour and might precipitate another conflict.

Professor Anandshanker on behalf of the Labour Union unreservedly disavowed any imputation of chicanery or injustice, which may have been levelled against the Millowners by irresponsible persons. He gave every credit to Sheth Mangaldas for sympathy and honesty of purpose and frankly admitted that considerations of discipline and regularity among the operatives were the paramount object of the Millowners. But he pressed for a decision in favour of the Labour Union, because he said the moral confidence of the workers in the good faith of their employers had been shaken as they honestly believed that the employers withheld the rights guaranteed to them by the Award.

As the discussion before me proceeded on this high plane, I take it that neither side will claim the decision as a partisan victory. The principle that has triumphed is the principle of the finality of the written award. And the lesson to be learnt is that awards in important labour disputes should not be drawn up by arbitrators in a hurry.

With so much good-will prevailing on both sides I earnestly commend to the consideration of the leaders of both parties whether by agreement they cannot devise some machinery for a speedy settlement of disputes of this character which, if allowed to be prolonged, embitter feelings and as in this instance precipitate conflicts disastrous to capital no less than to labour.

My decision on the question referred to me is that under clause I (b) of the Award, periods of absence of less than fifteen days in any particular month should be condoned in calculating the period qualifying for bonus. They should *not* be totalled up, reduced to months and counted against the workers.

Annual Bonus for 1923 in Bombay

At the meeting of the Committee of the Bombay Millowners' Association held on the 11th June 1923 it was decided that, in view of the decreased profits in all the mills as a result of the slump in the market, no annual bonus would be paid this year in the mills which are members of the association. Notices to this effect were posted in the mills on the 23rd instant.

LABOUR IN COAL MINES

On the 15th June 1923 Sir Thomas Catto, Bart., presiding over the half-yearly Ordinary General Meeting of the shareholders of the Bengal Coal Co., Ltd., Calcutta, reviewed the coal situation in India. The following extracts from his speech are of interest:

"Raisings for the half-year are slightly better than in the previous six months but they are still at a figure that gives great concern to your Directors and Managing Agents. I referred to this in my address to you at our last meeting. It is of vital concern to your Company, and with your permission, I would like to examine the causes, so that you may fully understand the difficulties, and the steps we are taking to meet them. Some of you may remember that in addressing you, on 2nd June 1920, I said:—

The miner like all classes of Indian labour, is primarily an agriculturist. Owing to the excellent harvestand new industries which have started in the coal fields it has been very difficult to get labour to engage in coal mining. In spite of handsome inducements, the miner, not unnaturally prefers to work on the surface rather than underground, especially during the dry months. The earnings in brickmaking and earth cutting, although possibly only half of what a miner would earn underground, together with the results of a good harvest, are sufficient for his present needs. As a rule he lives from day to day, and thinks little of to-morrow."

The situation, I outlined then, has become progressively worse. Higher wages, and increased prosperity, have not made the miner more industrious. On the contrary, they have tended to idleness and, I regret to say, often to a serious increase in intemperance. I fear the grog seller reaps a large part of the benefit of the higher wages,

At present, in some collieries the average output per miner is only about one tub per shift. As a considerable part of the raisings, particularly in your Desherghur Group of mines, is obtained from machine cut coal that has only to be filled into tubs, it is clear that the present production per man is ridiculously low. Only a few years ago, under much less favourable working conditions in mines a man would cut and fill 3 to 4 tube in a shift. Machine mining has greatly helped the situation, but we cannot always get labour even to fill and clean up the coal cut. Only a few days ago, I had brought to my attention a case in one of your collieries where 10 galleries had been cut by machine and the coal blasted down on to the floor ready for loading, but there was practically no labour available to fill and clean up. The result was that next day the machine could only operate in two or three places and the whole advantage of machine

mining was wasted. As an instance of the increase in idleness I may mention the manner in which marriage festivities are prolonged now as compared with only a few years ago. This has been an auspicious year for marriages in certain parts of the coal fields. These marriage festivities commenced in March, and in many places are still going on. For the marriage period to continue without a break for over three months was quite unheard of until recently. In one of our own villages 22 marriages have been celebrated and from that village we have not had a miner at work for six weeks. The average man makes no attempt to be thrifty or to improve his mode of living. This is very regrettable, for your Company has ever been in the forefront in endeavouring to improve the lot of the Indian miner. It proves what a difficult problem this is. We have given it careful consideration over and over again. A great deal of educational work will be required, and this takes years. I fear it will only be in the coming generation that we shall see any actual improvement. We have many critics of conditions in the coal fields, but few practical suggestions of how those conditions can be changed among a class that does little to help themselves. Increased pay has not helped; in fact some of the most experienced men in the coal fields advocate a return to a lower scale, as they consider the increases have been out of proportion to those given to other classes of labour, and that this has tended to promote idleness and intemperance.

PRODUCTION OF COAL

GREAT BRITAIN AND INDIA

Statistics recently published by the Mines Department of Great Britain in regard to the production per head of persons employed in Mines afford an interesting comparison with the production per head of persons employed in India. The total production in Great Britain in 1922 amounted to 234 millions tons which, expressed in terms of per capita production, gives an output of 219 tons per person employed. The production of coal in India during the year 1921, the latest year for which information is available, was 18 million tons, according to the Report on the Production and Consumption of Coal in India for 1921. The per capita production in India in this year was 168 tons. The figure for the quinquennium 1916-1920 was 179 tons. This shows that the per capita production of coal in India in 1921 was 23 per cent. below that of Great Britain in 1922.

WORKMEN'S COMPENSATION ACT, 1923

APPOINTMENT OF COMMISSIONERS

Under Section 20 (1) of the Workmen's Compensation Act of 1923, published on page 37 of the Labour Gazette for April 1923, local Governments are empowered "to appoint any person to be a Commissioner" for the purposes of the Workmen's Compensation Act. The Government of India in the Department of Industries and Labour have now addressed a circular letter to all local Governments and administrations as follows:—

I am directed to address you on the subject of the appointment of Commissioners under section 20 (1) of the Workmen's Compensation Act, 1923. The Act will not come into force until the 1st of July 1924, but its successful operation will depend largely upon the choice of suitable officers as Commissioners, and the Government of India are consequently anxious that this question should be considered by local Governments at an early date.

2. The Government of India consider that in the more important industrial areas the appointment of whole-time Commissioners is desirable, though they recognize that outside such areas considerations of economy and the amount of work to be done may necessitate the appointment as Commissioners of officers who have other duties to fulfil. It is in their opinion, however, desirable to ensure that as large an area as possible should come under the jurisdiction of Commissioners who are entirely occupied on work connected with the Act and who possess the necessary judicial and administrative qualifications.

3. In their opinion the most important qualification, which a Commissioner should possess, is judicial training and experience. While the Act has been drafted with the object of minimising litigation, the subject is one which gives rise to difficult cases in a peculiar degree, and it appears to the Government of India that in addition to a sound initial knowledge of the principles of civil law a Commissioner should, before undertaking his duties, become acquainted with the practice and case law on the subject in the United Kingdom and possibly in America.

4. But the Government of India do not wish it to be understood that they do not attach much importance to other qualifications, beyond judicial experience and a knowledge of the law on the subject. Under the Act the Commissioner has been invested, in some instances, with wide discretionary powers. He will have complete discretion, for instance, in regard to the distribution of compensation among dependents (section 8). He has power to refuse acceptance of

agreements (section 28) and such provisions as those contained in section 6 and section 11 (4) require the exercise of judgment in matters in which the law itself will give him little assistance. Moreover, the intention of the Act is that the Commissioner should not content himself merely with the decision of such disputes as come before him in his judicial capacity, He should take a part in preventing the occurrence of disputes and should be generally responsible for the protection of the rights of the parties. When a dispute arises, it will be frequently desirable that he should visit the place of occurrence and settle the matter on the spot. It will not always be desirable that a case should be decided merely on a strict consideration of the formal evidence produced by the parties themselves.

5. The Government of India have no desire in any way to restrict the discretion of local Governments in making appointments of Commissioners under the Act, but they desire that the considerations indicated above should be borne in mind. I am to suggest that the most suitable officers for the post will possibly be found either among District Judges with some previous experience of the administrations of districts. or District Magistrates, who have, if possible, combined magisterial experience specially in industrial areas with a study of the law and practice relating to workmen's compensation in England or elsewhere. It may, the Government of India anticipate, he found the best course to make arrangements for giving an officer of this type a short period of training in England in the principles and practice of the law on the subject, and I am to ask that this suggestion may receive the consideration of His Excellency the Governor in Council.

WORKMEN'S COMPENSATION IN GREAT BRITAIN

PROPOSED AMENDMENTS

The original Workmen's Compensation Act of Great Britain, which was passed in 1906, was subsequently amended by the War Additions Acts of 1917 and 1919. These Acts raised the weekly maximum benefits for temporary disablement from 20 to 35 shillings but they did not alter the law regarding death compensation. During and after the war, owing to the large increases in wages the amounts of premiums also increased as the premiums were based on the total wages bills. As a result of this, Insurance Companies in Great Britain made large profits. This situation was examined by the Holman Gregory Committee in 1920, who recommended that 70

per cent of the premiums, under the compulsory insurance schemes, should be fixed as compensation to the injured workmen and their dependents. The Labour Party recently introduced a bill based on these recommendations. The bill passed its second reading in the House of Commons before the Whitsun-

tide adjournment. The Home Secretary, though not officially opposing this bill, announced his intention of producing a Government Bill better suited to the changed conditions.

The Government Bill, now introduced, is to amend the existing law with special reference to employers liability, insurance, the notification of accidents, first-aid and the provision of ambulances. This Bill does not accept the recommendations made by the Holman Gregory Committee in regard to compulsory insurance but proposes to accept an agreement entered into with the Accident Offices Association by which the amount to be paid as compensation during the next three years is not to be less than 60 per cerd, of the premiums, to be increased to 625 per cent. after three years. The following is a brief summary of the Bill. Important sections of the Indian* Law on the subject are published in smaller type for the purpose of comparison:-

Clauses 15 provide for the amendment of the Act of 19th and repeal of the War Additions Acts of 1917 and 1919. They also grande that the total maximum amount payable to the dependents of a deceased workman shall be increased from \$300 to \$500 and that the maximum weekly payments during a workman's incapacity shall be 30 shillings instead of 5.1. They also provide that compensation shall vary according to the number and ages of the childsen left by the deceased workman and that, in cases of incapacity, while \$1) per cent. of the everage weekly earnings are to remain the basis of compensation, the proportion shall be increased when the wages are actually less than 50 shillings a week.

Section 4. Assemble of consecretion. (1) Subject to the perimone of this her, we account it consequences in shall be as follows, namely:

to Where easter resides leave the injuryto in the case of an elast, a some equal to thirty.

*The Walman's Company from the AVID. This has tracking the most of the Comman Comman on the At March WE and will communicate the set to be yet; WIA. It was published on page 21 of the Labour Counts for high WE.

months' wages or two thousand five hundred rupes. whichever is less, and

GAZETTE

(ii) in the case of a minor, two hundred rupes: B. Where permanent total disablement results from the injury-

(i) in the case of an adult, a sum equal to forty-two months' wages or three thousand five hundred rupees, whichever is less, and

(ii) in the case of a minor a sum equal to eightyfour months' wages or three thousand five hundred rupees, whichever is less:

C. Where permanent partial disablement results from the injury-

(i) in the case of an injury specified in Schedule I. such percentage of the compensation which would have been payable in the case of permanent total disablement as is specified therein as being the percentage of the loss of earning capacity caused by that injury, and

(ii) in the case of an injury not specified in Schedule I, such percentage of the compensation payable in the case of permanent total disablement as is proportionate to the loss of earning capacity permanently caused by the injury;

Explanation.-Where more injuries than one are caused by the same accident, the amount of compensation payable under this head shall be aggregated but not so in any case as to exceed the amount which would have been payable if permanent total disablement had resulted from the injuries.

D. Where temporary disablement, whether total or partial results from the injury, a half-monthly payment payable on the 16th day after the expiry of a waiting period of ten days from the date of the disablement, and thereafter half-monthly during the disablement or during a period of five years, whichever period is shorter,-

(i) in the case of an adult, of fifteen rupees or a sum equal to one-fourth of his monthly wages. whichever is less, and

(ii) in the case of a minor, of a sum equal to une third or, after he has attained the age of fifteen years. to one-half of his monthly wages, but not exceeding in any case fifteen rupees:

Provided that there shall be deducted from any lump sum or half-monthly payment to which the workman is entitled the amount of any payment or allowance which the workman has received from the employer by way of compensation during the period of disablement prior to the receipt of such lump sum or of the first half-monthly payment, as the case may be. and no half-monthly payment shall in any case exceed the amount, if any, by which half the amount of the successfully mages of the worksman before the accident exceeds half the amount of such wages which he is corning after the accident,

(2) On the cessing of the disablement before the date on which any half-monthly payment falls due, there shall be payable in respect of that half month, s sum proportionate to the duration of the disablement in that half month.

Clause 6 makes it possible for a workman to claim compensation for an injury even if he was acting against the orders or the regulations of the employer, provided "such act was done by the workman for the purposes of and in connection with his employer's trade or business"

Section 3 (b). An employer shall not be liable in respect of any injury to a workman resulting from an excident which is directly attributable to the wilful disobedience of the workman to an order expressly given or to a rule expressly framed, for the purpose of securing the safety of the workman.

Clauses 7-8 extend the benefit of the law to taxi-cab drivers, share-fishermen, persons employed in games or recreation and on a ship, otherwise than as members of the crew.

Clauses 9-10 amend the existing provisions regarding the notification of accidents and the reference to medical referees.

Clause II allows the approved society or committee under the National Insurance Act to appear before the County Court, Registrar or Judge and object to registration of an succement whereby an employer makes a compromise with the workman by giving him a lump sum for the injury.

Section 28 (1). Where the amount of any lump sum psychle as compensation has been settled by egreeners, a memorandum thereof shall be sent by the employer to the Commissioner, who shall record the some in the prescribed manner on being satisfied as to

Clause 12 allows the grant of compensation in cases of certain industrial diseases without the production of a medical certificate from the certifying surgeon.

Clause 13 restricts the power of an employer to stop a weekly payment otherwise than in pursuance of agreement or arbitration. Such employer will be permitted to stop or diminish such payment in the following cases only,

(1) when a workman receiving a weekly payment in respect of total incapacity returns

(2) where the weekly earnings of a workman receiving a weekly payment in respect of

a partial incapacity have actually been increased

Clause 14 requires adequate provision to be made for the discharge of liabilities arising under the certification of schemes by the Registrar of Friendly Societies both during its currency and after.

Clause 15 ensures the interest of the workman in the event of an employer's bank-

Section 14 (4). There shall be deemed to be included among the debts which under section 49 of the Presidency Towns Insolvency Act (III of 1909). or under section 61 of the Provincial Insolvency Act (V of 1920), or under section 230 of the Indian Companies Act (VII of 1913), are in the distribution of the property of an insolvent or in the distribution of the assets of a Company being wound up, to be paid in priority to all other debts, the amount due in respect of any compensation the liability whereof accrued before the date of the order of adjudication of the insolvent or the date of the commencement of the winding up, as the case may be, and those Acts shall have effect eccordingly.

Clause 16 ensures the workman's interest against employers residing abroad.

Clause 17 includes within the definition of a dependent, a person dependent wholly or partially on contribution from another person.

Section 2 (d) " Dependent " means any of the following relatives of a deceased workman, namely, a wife, husband, parent, minor son, unmarried daughter, married daughter who is a minor, minor brother or unmarried sister, and includes the minor children of a deceased son of the workman and a paternal grand parent where no parent of the workman is alive.

Clause 18 provides for repayment by the person liable to pay compensation, of relief advanced by an authority.

Clauses 19 and 20 make a number of minor amendments and provide for the fees of medical referces.

Clause 21 makes it obligatory to notify all accidents causing death or such injury as would disable a workman for more than three days.

Clause 22 requires first-aid boxes, or cupboards or an ambulance room to be kept in each factory.

Clause 23 provides that certain provisions of the Act shall not apply to accidents that

25

happened before the commencement of the Act, viz. Ist January 1923.

The Bill was read a second time on the 30th May and referred to a Standing Committee under the Chairmanship of Sir S. Roberts, for consideration.

TRADE BOARDS

THE PRESENT POSITION

The recommendations of the Cave Committee appointed to enquire into the working and effects of the Trade Boards Acts in Great Britain were published in the Labour Gazette for December 1922 (page 32). Recently, Sir Montague Barlow, Minister of Labour, speaking at the National Chamber of Trade, outlined Government's proposals in this connexion. He had recently introduced in the House of Commons a Bill, based on the recommendations of the Cave Committee. Government proposed to accept the existing Trade Board machinery and Trade Boards broadly as they are constituted at present, but to restore the legislation generally to very much where it stood in 1909. Low wages and the want of organisation are the grounds for establishing any new Trade Board, but the full operation of the Trade Board machinery, especially the criminal enforcement of the rates, was to be restricted in future to the minimum rates. In regard to graded rates above the minimum, they are not to be fixed without the consent of a majority of both employers and workpeople. and when fixed are only to be enforceable civilly and not criminally. The administration of the Trade Boards is made more elastic and effective by means of facilities for district boards, speeding-up administrative time limits. etc. Sir Montague Barlow said that two things to be striven for were (1) greater security for both capital and labour, and (2) the realisation of the material, moral and even spiritual dependence of labour on capital and capital on labour. In short, the Bill will give effect to the main recommendations of the Cave Committee. Trade Boards will be enabled to fix rates of wages enforceable at law only for the lowest class of workers, while the rate of wages above the minimum in industries which come under Trade Boards will be left to voluntary settlement.

BUDGET OF THE INTERNATIONAL LABOUR OFFICE

NATIONAL CORRESPONDENTS IN ASIA

The Governing Body of the International Labour Office at its eighteenth session, held on 13th April 1923, adopted the budget estimates of the Office for the financial year 1st January to 31st December 1924. Provision is made for the establishment of a Correspondence Office at Tokyo. This is to give effect to the following resolution adopted by the Fourth International Labour Conference at the instance of the Indian and Japanese Workers' delegates :-

The Conference requests the Governing Body to consider the expediency of instituting the services of National Correspondents in Eastern Countries,

especially in Japan and India. The Governing Body after having carefully considered the matter have come to the conclusion that the need for Correspondence Offices is greater in those countries in which industry is at present beginning to be organised In addition to the assistance which these Correspondence Offices would be able to render by the documentary information and knowledge acquired by them, such offices would enable the International Labour Office to obtain directly from these countries the necessary information by which it would follow with precision and certainty their economic and social evolution. Lastly, as provided in the Treaty of Peace, the Eastern countries are entitled to receive special consideration, and it is in the interests of the countries enjoying exceptional privileges to possess the means by which they can establish definitely the exceptional nature of their position. The creation of Correspondence Offices in Eastern countries has, therefore, received general approval.

Again, it is to be remembered that some of these countries contribute largely to the maintenance of the International Labour Organisation. While it has been found difficult to make known to them the work of the Organisation, owing to reasons of distance and of language, it has been no less a difficult task to obtain from them precise and up-to-date information about their own industrial development. In this connexion, it is considered

that Japan presents greater difficulties than India, as India relies to a very large extent on the English language and can make considerable use of the publications of the International Labour Office. Japan has no such advantage and, therefore, the International Labour Organisation, in order to create closer relations with that country, has made provision for the institution of a Correspondence Office at Tokyo. Japan is the only one of the chief industrial countries which neither has a Correspondent, nor receives any publication of the Office in its own language. The International Labour Office is of opinion that it would be difficult, from more than one point of view, to establish two Correspondents at present in the Eastern countries. In view of the circumstances stated above, Japan has a stronger claim, and the experiment will therefore be made first in Japan before considering its application to India.

The Japanese Government has shown considerable interest in the establishment of the Correspondence Office, and the Kyocho Kai (Association for Harmonious Co-operation) has offered to place premises at the disposal of the Correspondent to be appointed by the International Labour Office. The following are the estimates for the establishment of the

	Estimates* for 1924.			
	Yen.	Rs.		
(a) Salaries (b) Travelling expenses (c) Establishment and office expenses	16,560 5,000 5,000	26,454 7,987 7,987		
(d) External collaboration and collection of information	3,000 1,000	4,792 1,597		
Total	30,560	48,817		

* 100 yen = Rs. 159-12-0 at current rates.

India and the International Labour Office

Lord Winterton speaking in the House of Commons on the India Office vote, referred to the co-operation of the Government of India in the activities of the International Labour Office

in the following terms:—
The Government of India had wholeheartedly co-operated in most of the activities

of the League of Nations and adopted the highest ideals of honesty and fair dealing in international affairs, notably labour matters. M. Thomas, Director of the International Labour Office, had repeatedly testified to India's support. The full benefit of the changes making for the development of India could not be enjoyed unless the efficiency of Indian labour was greatly improved. This could only be accomplished slowly not merely in the matter of wages but by better education, housing and working conditions. A beginning had been made in this matter. The Government had extended to the Government of India cordial good wishes in the great task.

INDIAN LABOUR IN FIII

OCCUPATIONS AND WAGES

The following interesting details regarding Indian immigrant labour in the Fiji Islands have been received from the Colonial Secreary, Suva, Fiji:

"Since 1916 there has been no immigration into Fiji of labourers from India. Indians in Fiji are employed mainly in agricultural pursuits, although as many as 14,000 are engaged in industrial occupations. The number of Indians who are classed either as Agriculturists or Cultivators exceeds 15,000 and of this number a large majority are either farmers growing sugarcane, which they sell to the Sugar Companies, or are agricultural labourers employed in the sugar industry at a daily wage. Labourers so employed are housed by employers, and are given free medical attention by the Government. Generally also they are allowed the use of plots of land on which to grow rice, dhall and other products.

Field labourers engaged in the sugar in-dustry are paid at the rate of 1s. 8d. a day, or task, with a bonus of 6d. per week. Skilled labourers draw up to 18s. a day. The Colonial Sugar Refining Company, the principal employer of labour in the Colony, has regulated prices at the Company's stores to ensure that employees, and their families, are able to purchase food-stuffs at a moderate cost so that the cost of a weekly ration as formerly fixed by Ordinance does not exceed 3s.

Growers of cane are paid at present the sum of 3s. 6d. per ton in addition to the ordinary standard price (at present 10s. a ton), and provided that the benefit derivable from the British Preferential Duty remains as at present, a similar bonus will be paid during the crushing seasons of 1924 and 1925."

Honorary Correspondents of the Labour Office.

The following changes have been made in the list of Honorary Correspondents of the Labour Office, published on page 18 of the Labour Gazette for January 1923:—

Addition of the name of-

Professor K.T. Shah, B.A., B.Sc., Bar-at-Law, University Professor of Economics, Bombay University.

Deletion of the name of-

Mr. I. H. Desai, Secretary, Ahmedabad Millowners' Association, Ahmedabad.

ACCIDENTS AND PROSECUTIONS

STATISTICS FOR JUNE 1923

The monthly statistics of the accidents in factories and workshops in the Bombay Presidency, published on pages 35 and 36 of this issue, contain details of the accidents reported during the month of June in Bombay City and Island, Ahmedabad, Karachi and other centres of the Presidency.

During June in Bombay City and Island, there were in all 179 factory accidents of which 13 were serious and the remainder 166, minor accidents. There were no fatal accidents reported. Of the total number of accidents 58 or 32.4 per cent. were due to machinery in motion and 121 or 67.6 per cent. to other causes. As in previous months, by far the largest number of accidents occurred in workshops, the percentages classified according to class of factory being 64.8 per cent. in workshops, 33.0 per cent. in textile mills, and 2.2 per cent. in miscellaneous concerns.

In Ahmedabad there were eleven accidents, all in cotton mills. Ten of these were due to machinery in motion, and one to other causes.

Of these eleven accidents, five were serious and six minor accidents.

In Karachi, there were six accidents, all in workshops, due to causes other than machinery in motion. Of these one was serious and five were minor accidents.

In the other centres of the Presidency, the total number of accidents was 21, of which 7 were in textile mills, 13 in workshops and one in miscellaneous concerns. Six accidents were due to machinery in motion, and fifteen to other causes. There were one fatal, two serious, and 18 minor accidents.

PROSECUTIONS

There were no prosecutions under the Factory Act, either in Bombay City and Island, or in other centres, during the month under review.

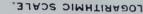
VARIATIONS IN EFFICIENCY IN COTTON WEAVING

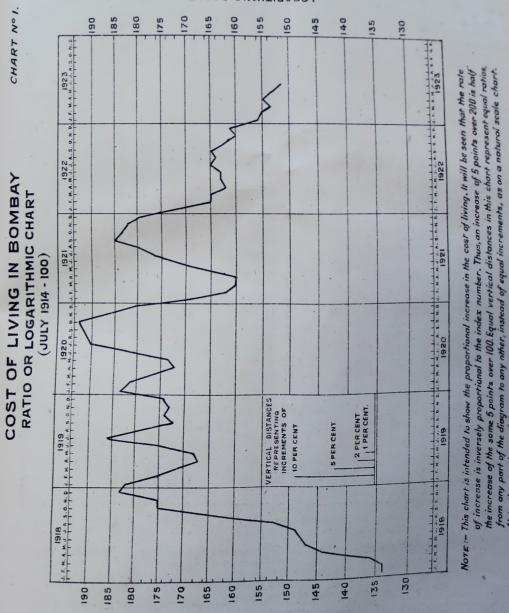
A copy of Report No. 23 of the Industrial Fatigue Research Board on Variations in Efficiency in Cotton Weaving (Textile Series No. 7 by S. Wyatt, M.Sc.) has recently been received by the Labour Office.

The Report is the result of an extensive enquiry undertaken by Mr. Wyatt in nine weaving sheds in Great Britain in which conditions regarding output appeared to be fairly homogeneous. Both humid and dry sheds containing ordinary looms, and humid sheds containing automatic looms, were chosen in order to determine the various factors influencing production. Over a million output influencing were taken at hourly intervals and these readings were spread over a period of one

The main conclusions arrived at are briefly

Working capacity is inter-dependent with pure efficiency of production as apart from the elemental human factors determining the efficiency factors enter tive. Mr. Wyatt classifies the various capacity and ing into the determination of working heads: Environmental, (2) Personal, and (3) Physical vironmental influences include temperature, humility vironmental influences include temperature, and lighting. Personal influences, incentives and incitement and practice, experience, incentives (Continued on page 27.)





LOGABITHMIC SCALE.

CHART NO. 2.

PROGRESS OF THE MONSOON 1923.

EX_EXCESS F_Fair. N_Normal. Abbreviations - S_Scanty OCTOBER AUGUST JULY SEPTEMBER PROVINCE JUNE 619 Bin 2010 27 20 4 20 11 20 18 20 20 1 81 8 20 15 22 29 29 5 20 12 20 19 26 26 20 STATE LBOMBAY PRESIDENCY I. SIND RIVER FFNNN S S S S S S S EX S F F S EX 2 GUJARAT 3 DECCAN 4 KONKAN ILMADRAS PRESIDENCY SNNEXN I MALABAR S S N S F 2 DECCAN 3 COST NORTH 4 SOUTH EAST EX S S F HMYSORE DASARBOYHA S S S S EX S S F F S 1 NORTH 2 SOUTH Y.CENTRAL PROVINCES 5 5 5 F I BERAR S S S N S S F S 2 WEST 3 EAST VICENTRAL INDIA 5 5 5 F I WEST 2 EAST VILBENGAL PRESIDENCY S N N N F S EX EX N N YMASSAM IX BIHAR SORISSA FSNN 1 BIHAR SEFS 2 ORISSA XUNITED PROVINCES 1 EAST 14 2 WEST ILPUNJA6 I EAST & NORTH 2 SOUTH & WEST ZII.RAJPUTANA I WEST 5 5 ZEAST XIII.BURMA I LOWER EX EX N EX EX F EX N EX F 2 UPPER

NOTES Within the wet season, the whiter the coart, the better the season. Red areas indicate deficient, and block areas excessive rains.

Within the wet season, the whiter the coart, the better the season. Red areas indicate deficient, and block areas excessive tercess. More than 120 per cent of the normal.

Normal 20:120 per cent of the normal.

Fair 40:79 per cent of the normal.

Scarty Less than per cent of the normal.

Normals for Divisions are means of Normals of reporting stations excluding till stations.

The Daily Neuther Report gives the complete list of stations.

The Daily Neuther Report gives the complete list of stations.

The Jugzag lines give the approximate dates of the normal annual setting in and withdrawal of the Monsoon, and were loved on information supplied by the Director-General of Observatories. Lettering outside the green lines is anithed as rainfall in these places is less important.

Within the green lines lie the Mansoon) the third successive and following "EX" squares and the second successive and following "S" squares are listeled.

The harmon is of little or no important of the normal rise is in the First week of June and of the normal fall the last week of September.

PROGRESS OF THE MONSOON 1922

PROVINCE		JU	ME		ME	JU	LY			AUG	SUS	T	T	SE	7.		4	za	ezs		
STATE	87.8	JU IST	2240	291.	67.8	137.5	2019	CLIK	340	1077	77.0	477	HET	7 18 1	AT MA	MBI	R	oc	TOP	-	7
BOMBAY PRESIDENCY										=		-		-	1	197	3	72 17	Ten la	-	4
(RIVER	EX	EX	EX	EX	EΧ	N	14					_				ĺ	7	-	#	100	1
I. SIND RAINFALL						S	Tela	13	N	N	-	-	N	EX	X	EX	FV		-1	1	1
2 GUJARAT		S	5	EX	-	S	F	F	EX	-	C	E :						- 1	- 1		А
3 DECCAN	S	S	EX	EX	E	F	S	EX	N	5	5	=		EX	EX	EX			- 1	1	d
4 KONKAN	N	F	N	EX	EX	F		EX	_	5	S S	FY	5	N		F	3	10			A
MADRAS PRESIDENCY									ď	For	200	-2	u		F	N	_	3/11	18		ı
I_MALABAR	F	F		EX	EX	EX	EX	N	P	F	F	EX	=	84							
2 DECCAN	F	S	F	S	5	S	F	N		S		F	EX	-	F	EX	F	F	F		ī
3 COST NORTH	EX	S	F	F	S	F	S	EX	S		EX	S	EX	F	S	150	5	S	-		F
4 SOUTH EAST	_		_							EX	F	S	EX		-	и	F	E	14	EX	
IIMYSORE	F	S	EX	F	N	F	N	Ex	S	N	F	F	N	F		S	F	F	F		F
IX.HYDERABAD								-13	13							F	S	2	=		Ņ
I NORTH	N	F	N	EX	EX	S	F	F	S	S	5	S	F	-			-			EX	S
2 SOUTH	F	1	N	F	F	F		EX		S	5	5	EX	N	N	EX	E				Ė
ECENTRAL PROVINCES			-						1	1	-	-	-	1		S	N				
1 BERAR		S	N	EX	N	F	F	EX	EX	F	S	S	C	6	=						
2 WEST		S	S	EX	N	N	N	N	N	F	5	N	N	EX	EV	EX	3	5	5		
3 EAST	1	S	EX	N	N	F	F	EX	EX	F	5	EX	EX	EX	EV	E.A.	S	2	6	2	
YI.CENTRAL INDIA			1	1				1	1							E.A.	L	F	S		
1 WEST		S	EX	N	N	N	EX	N	EX	5	IS	F	S	EX	FV	20				2.0	
2 EAST		S	S	EX	N	EX	EX	EX	N	N	S	EX	EX	EX	6	EX		1		- 1	
YII. BENGAL PRESIDENCY	EX	F	_	EX		_		-	N	EX				F							
YIILASSAM	N	F	N	EX	N					N	F			N			EX	EX	EX	EX	
IZ BIHAR & ORISSA		1					-^	-	1	,,,	ľ	1		1"	13	F	EX	EX	F	N	F
1 BIHAR	1	EX	EX	EX	EX	EX	FX	FY	9	EX	F	F	N	-	1		1		1		
2 ORISSA			F						EX			_	_	5	5	5	EX	EX	N		
XUNITED PROVINCES			1	1		1	1	1	-		1	EX	1"		-	E	NEX.	EX	EV		
I EAST			N	S	EX	EX	FV	E		EV	S	-	EN	6						1	
2 WEST		1		N					N	N		EX	Ev	1	N	EX	EX	EX		1	
XI.PUNJAB		1		T	1	1	-	-	1	1	1-	-	1	-	E	EX	F	1			
1 EAST & NORTH		-	1	1 -	5	S	EX	N	EX	F	0	N	-	M				1		1	
2 SOUTH&WEST	1	-	1	-	F		-	N	N	S	5	_		T	1.	1	1				
XII.RAJPUTANA			1	1					1		120	-	-			1	1				
I WEST			1	S	F	S	F	F	EX	15	Is	F	5	F	-	1	1				
2 EAST		1	1	EX		S	N			S	18500	EX				1	1		1 -		
XIII.BURMA	I			1	1				1		-		1		"	1.		10	1	1.1	
LOWER	N	EX	F	F	N	N	N.	N	EX	N	N	N	N	EX	N	M	8.1	N	8.5	-	
2 UPPER	F		EX		F		EX	1 200	1 =		N									EX	N

Within the wer season, the whiter the chart, the better the season Red orecs indicate deficient and lack areas accessive rate

Not then the wet season, the whiter the chart, the better the season. Red arecs indicate deficient and lack areas acess.

Excess More than 120 per cent of the normal.

Marmal 80-120 per cent of the normal.

Fair 40-79 per cent of the normal.

Sconty Less than per cent of the normal.

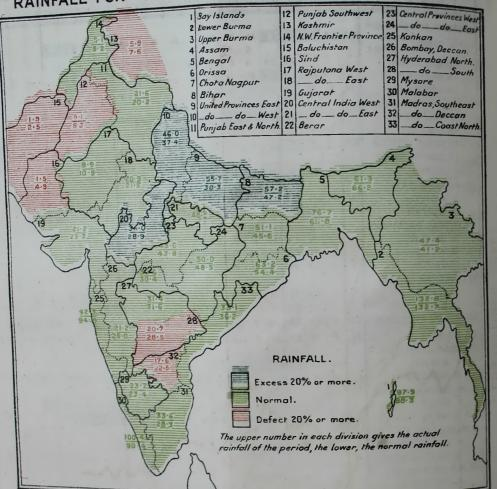
Mormals for Divisions are means of Normals of reporting stations excluding his stations.

The Daily Weather Report gives the complete list of stations.

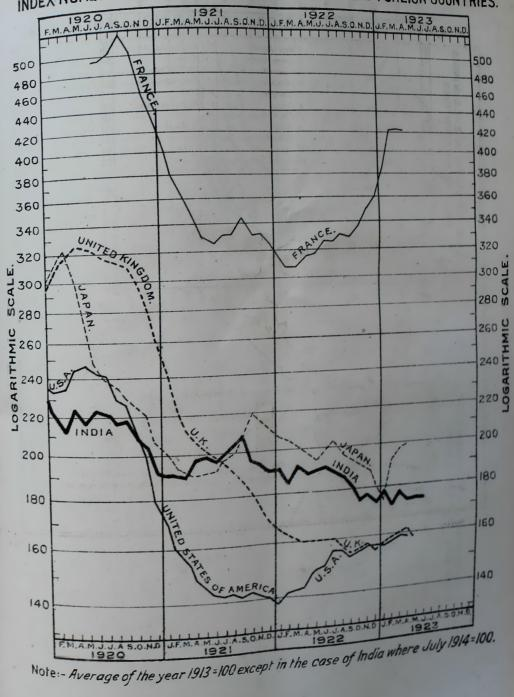
3 The zigzag lines give the approximate dates of the normal annual setting in and withdrawal of the Monsoon, and are based on information supplied by the Director-General of Diservatories. Lettering outside the green lines is an information supplied by the Director-General of Diservatories. Lettering outside the green lines (is the Monsoon) the third successive and following "Ex squares and the second successive and fullowing "5" squares are hatched.

4 As the Munsoon is of little or no importance in Sind, both the rise in the lindus above the fair irrigating level and the rainfall are shown. The date of the normal rise is in the first men of June and of the normal fall the last week of September.

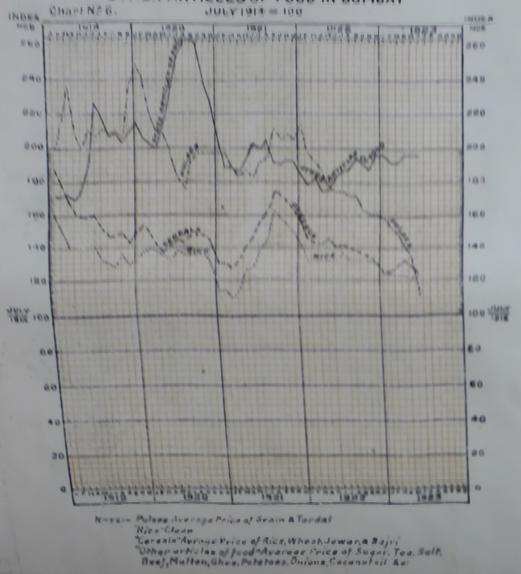
RAINFALL FOR THE PERIOD, JUNE TO NOVEMBER 1922.



INDEX NUMBERS OF WHOLESALE PRICES IN INDIA AND FOREIGN COUNTRIES.



RETAIL PRICES OF RICE, PULSES, CEREALS AND OTHER ARTICLES OF FOOD IN BOMBAY



COST OF LIVING INDEXES IN INDIA AND FOREIGN COUNTRIES

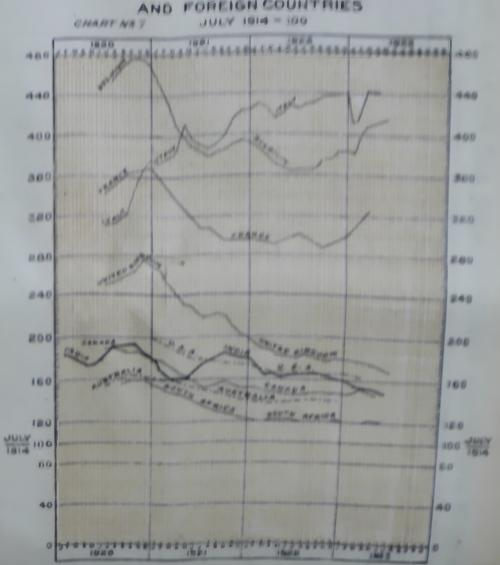


CHART NPO

IMPORTS AND EXPORTS OF MERCHANDISE - INDIA

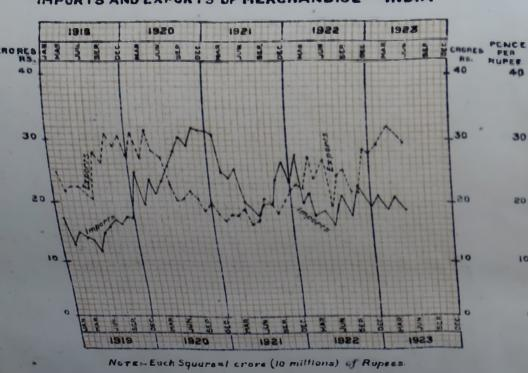
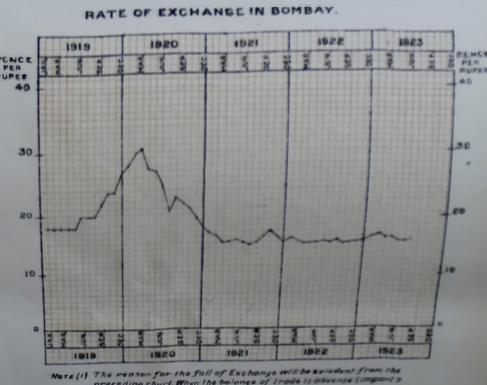


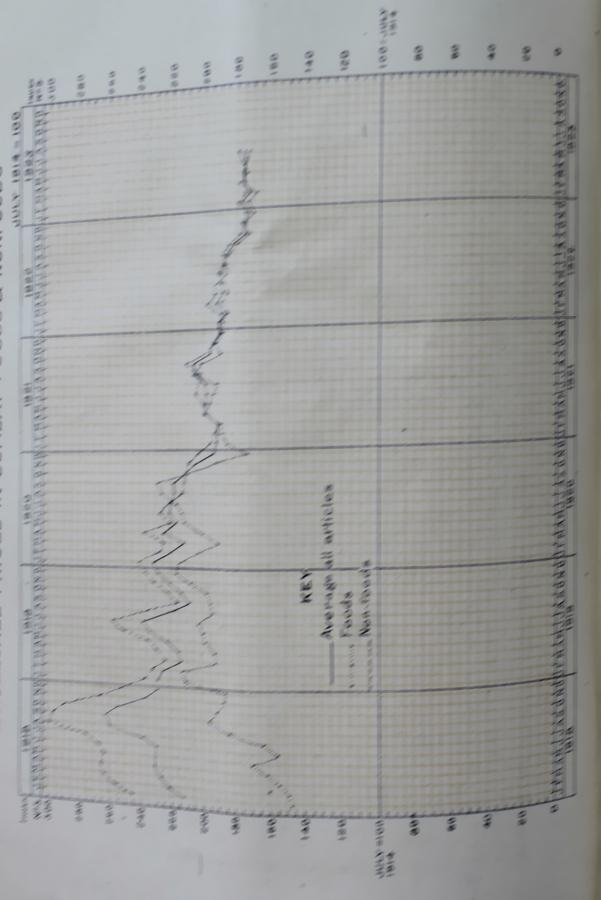
CHART NES

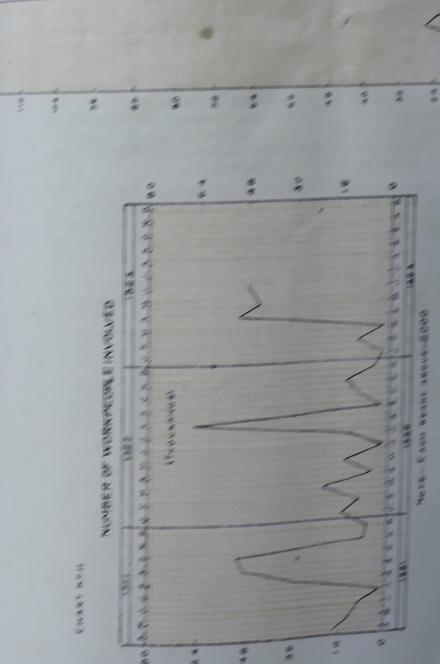



Note (i) The reason for the fall of Exchange mill be eviedent from the preceding churt. When the balance of trade is adverse (imports) greater than exports) Exchange also tends to be adverse from Indias point of view. This is the Telegraphic Transfer rate on Landon

(a) Each square equals ipenny

GHART Nº 18 WHOLESALE PRICES IN BOMBAY FOODS & NONFOCDS







LABOUR A

leigne. Physical influences include size and uniheavy of yarn, sizing and loom speeds. "Personal disects affect working capacity and "Physical" shares afact efficiency of production as determined by abjective factors only. Temperature and humiday has dead influences on both subjective and objective hour but ventilation and lighting only influence adjective factors determining the personal efficiency and working capacity of the operatives.

Temperature and humidity tend to increase pendution by causing a decrease in the number of yarn lookages, but at the same time, tend to decrease production by acting unfavourably upon the

worker.

Eficiency varies directly according to the sufficiency of natural light, and, in the absence of natural light, to proper and adequate artificial lighting. The want of a proper determination for the placing of light sures, where artificial lighting has to be resorted to results in considerable eye strain, and a consequence of this is loss in efficiency.

The efficiency at the end of the week is very low, This is largely due to the sweeping and cleaning of home once a week usually on the last working

The efficiency on Monday morning is relatively to mong to the work-end break. Tuesday is generalto the most efficient day.

The establishment of short time has been found to how an adverse effect upon efficiency.

is order to obvious the adverse effects of a high responsive and artificial homodification on the workers a bar been supported (1) to modely the composition of so and (2) to adopt a system for the local humidifunone of hence so that the atmosphere round the worker would not be affected. It is also proground to improve regarding ventilation and lighting. The hoped may be seen in the Labour Office.

THE SPINNING INDUSTRY IN JAPAN

LABOUR CONDITIONS

The International Labour Review for the month of May 1923 contains an interpoling such as the spenning industry in Japan In telescope is a bond names of the

On of the most important industries of have been supported to According and Loved January Indiana, Indiana In many the hardest of workers in the different mandam of the Industry on 1919 was at

	Class of Factory.		Number of weekens	Per costs.
Sile Control John Wood			17,062 201,539 6,859 3,675	#1 #2 22 23
		Test	250,896	100.0

GAZETTE

The distribution of these workers by sex and age groups is very striking. It shows (I) the predominance of female labour (over 2) per cent. of the total) and (2) the large percentage of labourers under twenty years of age engaged in the industry.

The following table shows the classification by sex and age :-

- 4	Más	Fresh	Test
Danis original districts of the control of the cont	1 1 2	No.	100
	Test 763	170,6%	ZUM

LABOUR TORNOVER

The labour turnover is exceptionally high and investigations conducted by the Departs ment of Agriculture and Communes above that 169,751 workers left the industry, and that 206,136 workers were engaged in the industry, during the year 1921. Of the numbers taken of the wages rolls, 45°7 per cost, left work for personal reasons while only 20 2 per cont. were actually discharged. Of the remainder, 13 4 per cent. Left service on account of the termination of their contracts, V-4 per cost, left for reasons of sickness and 1 3 per cent, deel or abscombed. This large turnover of labour throws much light on the conditions under which labour works in this industry. The experience of " printing in " in very complete and a large percentage of the workers live in domaterrors attached to the factories. Sunitary comditions in both dormitors and factory leave. struck to be desired and, as a result, the pancentage of discount affecting the requirement organa is absormedy high. Hours of labour of cotton systeming factories have been restricted

rise in of little 24th July 19 Pounuls, Gujan	or up till the en to material in El, in Bank at (Surat and	d of September reportance. To ou, the Duca (Almedabad)	is shown in the be table below an (Ahmednag and in Kathio	e charts; afts w shown the ser, Sholapus war (Raifest o	er this date to r rainfall up r, Bijapur a and Bhavnagar
Date		Departure from	Station.	Rainfull in	Departure from
	(for June to 20th July 2				normal.
The	970	+ 9 06 - 0 40 - 674	Sterne Abspeciation	Che Jiane to 24th July J 12'90	- 871

un influence in the long run on future price lovels of food.

excluding hill stations.

THE PROGRESS OF THE MONSOON, 1923

In the monsoon charts the green lines give the approximate dates of the normal annual

utting in and withdrawal of the monsoon and are based on information supplied by the

Director General of Observatories, Simla. Excess means more than 120 per cent. of

the normal. The normal for divisions is the mean of normals of reporting stations

'fair' 40 to 79 per cent. of this normal, and "scanty" is less than 40 per cent. The

whites the statement, the wave the satisfactory nature of the mansoon; the redder it is, the

were the nonuous. The rainfall in other provinces also has been shown, as these

(e.g. the United Provinces which exports to un bajri and jouvari for our millsourbors) have

rise of the river up till the end of September is shown in the charts; after this date the

In Sind, the runsoon scaredy counts; it is the level of the Indian that does. The

'Normal' in the charts is a variation from 80 to 120 per cent, of the true normal.

(See Chart No. 2.)

ay

12

AGE

26 27 35

27

27

28

30

53.

during recent years in order to reduce production. Nevertheless, the double shift system still continues and the number of hours worked varies from 22 in some factories to 20 in others. Owing to trade depression in the Jute Industry night work has been discontinued and a 12-hour day has been brought into force. On the other hand, the silk and wool factories work two shifts of twelve hours each. In factories where two shifts are worked, four days' rest per month is given, and in the factories working day shifts only some employers give four rest days while others give only

RECRUITMENT OF LABOUR

Suitable labour for the spinning industry is searce in Japan and factory owners experience no little difficulty in recruiting workers, especially female workers. The procedure generally followed is the appointment of intermediary Agents who tour the districts and recruit the requisite labour force. Incentives in the form of cash advances are usually offered and it has now become quite customary to pay a recruit an advance amounting on an average to 15 Yen (Rs. 22-15 or £1-10). The actual cost for recruiting workers amounts on an average to about 30 Yen (Rs. 45-15 or £3-1) per head. Workers engaged in this manner seldom continue in the employ of the owner who engages them for any reasonable period of time, and the initial outlay under this head is therefore considerable. All recruits are required to pass medical and general knowledge tests and on certification have to sign contracts which, in most cases, are to the advantage of the employers. They frequently contain clauses demanding the previous consent of the worker to the renewal of the agreement on the same conditions.

ABSENTERISM

As in the case of India and also in other industries in Japan, attendance in the spinning industry falls after the payment of wages. Women workers who live in the dormitories show the best records of attendance, and absenteeism amongst them rarely exceeds three to four per cent. It is different, however, with the women workers who live outside the factory. For these workers, absenteeism is often as

high as seventeen per cent. This marked difference is due to the fact that women workers who live outside the factory have their domestic duties to attend to. Moreover, workers who live in dormitories are encouraged by frequent awards of prizes for the best attendance in inter-dormitory competitions. The absenteeism among male workers living outside the factory normally remains at a level of about ten per cent.

WAGES

Men workers in cotton spinning mills are usually paid wages on a time scale while women workers are paid by piece rates. These are either paid to an individual or to a group of workers on a collective basis. Women supervisors and apprentices only are paid on a time scale and men workers in packing and certain other special occupations receive piece rate wages. In silk yarn spinning factories both time and piece rates are in force but injute spinning factories the piece rate system is generally adopted, time wages being given only to apprentices. The average daily wages paid in the cotton, silk and jute spinning industries from 1910 to 1920 were as follows:—

		C	tton.	Si	lk.	Jute.			
Yea	r. [Men.	Women.	Men.	Women.	Men.	Women		
	1	Yen	Yen	Yen	Yen	Yen	Yes		
1910		0.42	0.52	0.45	0.53	0'46	0.58		
1911		0.44	0.58	0.45	0.24	0'49	0125		
1912		0.44	0.59	0.45	0.53	0.2	0"30		
1913		0.45	0.53	0.46	0.52	0.25	0136		
1914		0148	0.30	0.46	0"28	0.25	0.23		
1915		0148	0.30	0.46	0'28	0.21	0"30		
1916		0.20	0.35	0'47	0.50	0'54	0"34		
1917		0157	0'38	0.55	0.32	0.60	0"39		
1918		0.74	0'51	0.64	0"41	0188	0"56		
1919		1130	0.92	1106	0'71	1114	0.24		
1920		1:33	0'95	1'29	0'78	1*15	0185		

Note,-1 Yen, Rs. 1-8-6.

Special prizes in addition to wages are awarded for good attendance, carefulness in the use of materials, discovery of defective products, long service and good conduct, useful inventions and for labour saving devices. Bonuses are paid half-yearly and sometimes take the form of profit sharing. The twenty-fifth anniversary of the Fuji Spinning Company

was, for example, commemorated by a distribution of half a million yen and 40,000 shares (12.50 yen paid up) among 19,000 workers.

WELFARE WORK

The Housing Problem is one which centres round the question of the dormitory. In the case of women workers living in the dormitories arrangements are made for the supply of necessaries by agents, appointed by the owner of the mill, to provide certain necessary commodities at rates lower than the local market rates. Free medical attendance is provided in all cases and efforts are being made to stop the spread of tuberculosis, the prevalence of which is causing some alarm. Health insurance is undertaken by Mutual Aid Societies and benefits are granted for accidents, sickness, child birth, death of the worker and also for natural calamities. These societies are universally in vogue. Workers are required to subscribe monthly to the society and employers also subscribe amounts varying from 333 per cent. to 50 per cent. of the total contributions received from the workers themselves. A Health Insurance Act was passed in April 1922 and when this Act comes into force the work which is at present being done by the Mutual Aid Societies will be transferred to the new Health Insurance Societies to be established under the Act. Disablement as a result of work in the factory is compensated for by the employer by the payment of a benefit, the amount of which rests with the discretion of the manager in each case.

TRADE UNIONS

There has been practically no progress made in the organisation of Trade Unions among workers in the spinning industry. This is attributed to the low standard of education and the lack of any feeling of self-reliance among the women operatives. There is only one union of spinning workers at present in existence in the country. This is the Boseki Rodo-Ko Kumiai (Union of Spinning Workers) affiliated to the General Federation of Japanese Labour. Its membership, however, is very small.

INDUSTRIAL DISPUTES

As compared with the engineering industry, the number of industrial disputes in the

spinning industry is very small. One dispute in a spinning concern in the autumn of 1920, and another in a similar concern in June 1922, isolated disputes in eastern and western parts of Japan respectively, both ended in favour of the employers.

THE COLLECTION OF LABOUR STATISTICS

LEGISLATION IN JAPAN

On page 26 of the Labour Gazette for June 1923, a reference was made to the first labour Census in Japan to be taken in accordance with the Act of 19th April 1922. The following are the provisions of the Act.

Act No. 52, concerning investigations for the collection of labour statistics. Promulgated 19th April 1922.

1. Whenever it is necessary for the collection of statistical information concerning labour, the Government shall institute an investigation into actual conditions throughout the country or within a certain specified district upon a specially fixed date.

Provisions respecting date, scope, method, and any other essential matters connected with the investigation into actual conditions provided for in the preceding paragraph shall be issued by an Imperial Ordinance.

2. Information collected in the course of investigations into actual conditions shall not be used otherwise than for statistical purposes.

3. Any person engaged in the work of investigating actual conditions who divulges without reasonable cause any information obtained in the performance of his duties concerning individuals, bodies corporate or associations, or their business, shall be liable to a fine (bakkin or karyo) not exceeding 100

4. Any person who evades enquiries, refuses to give information, or intentionally gives false information in the course of an investigation of actual conditions, shall be liable to a fine (bakkin or karyo) not exceeding 50 yen.

5. Any person who obstructs an investigation of actual conditions by spreading false rumours, by trickery, or by coercion or violence, shall be liable to a fine (bakkin or karyo) not exceeding 200 yen.

12

AGE

26 27 35

> 27 34

27

28 30

52 53

53

EMPLOYMENT OF WOMEN IN MINES

INTRODUCTION OF A SHIFT SYSTEM.

The new Mines Act—Act IV of 1923—which received the assent of the Governor General on the 23rd February 1923, was published on page 27 of the Labour Gazette for May 1923. The Government of India have now addressed all local Governments and administrations inviting their opinions on (1) the question of the prohibition of employment of women in mines and (2) introduction of a system of shifts in coal and other mines. The circular letter issued by the Government of India is republished below:—

The employment of women in mines.-Section 20, sub-section (2) (1), of the Indian Mines Act, 1901, enables the Governor-General in Council or the Local Government to make rules prohibiting, restricting or regulating the employment of women below ground or on particular kinds of labour where such employment is attended by danger to the life, safety or health of such women. In the twenty-two years since the Act was passed, no rules appear to have been made under this sub-section. It will be observed that rules could be made only if it could be proved in each case that the employment was attended by danger to life. safety or health and not because of objections based on general, social or hygienic considerations. When framing the Bill which has since become Act IV of 1923 and will come into force on the 1st July 1924, the Government of India considered carefully a proposal to prohibit forthwith the employment of women in mines by statute. They came to the conclusion that it would be inexpedient to make any such provision immediately effective, in view of the fact that women form more than a third of the mining labour of the country and the immediate prohibition of their employment would very seriously disorganize a very important key industry. In the Bill introduced in the Legislative Assembly in September 1922, two provisions were inserted bearing this point. In the first place it was proposed to prohibit the presence of all children below ground in a mine. This provision has since become law (section 26 of the Act of 1923), and will, it is anticipated, automatically involve the exclusion from mines of some proportion of the women who would otherwise work below ground. Secondly, in clause 30 (d) of the Bill, it was proposed to give the Local Government power to prohibit, restrict or regulate the presence or employment in mines of women either above or below ground, or on particular kinds of labour. It will be noticed that this was a very much wider authority than either the Government of India or Local Governments possess under the Act of 1901. After the Bill was introduced there was considerable discussion on the subject in the press and elsewhere. The Joint Committee of the Indian Legislature to which the Bill was referred, devoted particular attention to this point. In their report they made the following observations on the subject:—

"Employment of women .- The present law regarding the employment of women is contained in section 20 (2) (1) of Act VIII of 1901. This is a provision which enables rules to be made prohibiting restricting or regulating the employment of women either below ground or on particular kinds of labour where the employment is attended by danger. The rule-making power vests in the Governor-General in Council or the Local Government. The Bill referred to us in clause 30 (d) enables a Local Government, subject to control, to make rules prohibiting, restricting or regulating the presence or employment in mines of women, either above or below ground or on particular kinds of labour. It is, we think, generally realized that the absolute prohibition of the employment of women below ground in coal mines is a mere matter of time. It cannot be introduced at once because time must be given to employers to replace the labour of the 90,000 women who are at present working in mines. Some of us pressed for the inclusion of a statutory prohibition in the Bill with a provision that it should not come into force for five years after the passing of the Bill. We think, however, that this would involve such a radical alteration in the Bill that recirculation would be essential, and as we are reluctant to delay its passage, we think it desirable to attempt to effect a compromise. We have, in the first place, transferred the provision relating to the employment of women from clause 30 to clause 29 of the Bill, so that the power of control may vest in the Governor General in Council. We have further re-drafted the provision so as to follow more closely the wording of the present law. We desire, however, to place on record a recommendation that the question of the employment of women below ground in mines, should be taken up at a very early date with Local Governments with a view to prohibiting such employment either in all mines or in particular classes of mines at the end of a specified period, which we think should be about five years.

In accordance with the recommendation of the Joint Committee, section 29 (f) of the Act of 1923 empowers the Governor General in Council "to make regulations . . . for prohibiting, restricting or regulating the employment in mines or in any class of mines, of women either below ground or on particular kinds of labour, which are attended by danger to the life, safety or health of such women". I am to invite

attention to the phraseology of the clause. The power conferred on the Government of India is not as wide as was proposed for Local Governments in the Bill as originally introduced, for, in the case of labour other than below ground, the Government of India must be satisfied, as in the Act of 1901, that the labour of the women concerned is attended by danger to their life, safety or health.

In accordance with the suggestion made in the report of the Joint Committee and quoted above, I am to ask for the views of the Local Government on the question of framing regulations under clause (j) of section 29 of Act IV of 1923.

The question of the prohibition of the employment of women in mines was raised by the Secretary of State for India as long ago as 1890, when Lord Cross forwarded to the Government of India the proceedings of the Berlin Conference and suggested that Government should consider the advisability of legislating for the regulation of the employment of women in mines. The Government of India took the question up along with the general proposals for the regulation of mines to insure the health and safety of the workers. The Bill framed in 1899, for the inspection and regulation of mines, contained a clause empowering an Inspector of Mines to prohibit the employment of women when such employment was dangerous, or unsuited, to female labour: and another clause empowering the Governor General in Council, and the Local Government, to make rules prohibiting, restricting or regulating the employment of women below ground or on particular kinds of labour. When the Bill was submitted to the Secretary of State for his approval, the Secretary of State noted that, while the Bill provided for the supervision and control of female labour, it did not prohibit the employment of women altogether: he warned the Government of India that, as the mining industry developed, it would become increasingly difficult to prohibit the employment of women, and suggested that the question of further safeguarding such employment should be carefully considered in Committee. When the Bill was circulated, the provisions regulating the employment of women aroused considerable criticism, and expression was given to the fear that if steps were taken to prevent their female relatives from going below ground with the male workers, the latter would themselves refuse to work in the mines. It was argued that the conditions of employment in Indian mines were fundamentally different from those in western countries: that Indian mine labour worked in family gangs, the women assisting their relatives and helping to swell their earnings and that, when proper precautions were taken to rescue ventilation and to make the workings healthy, conditions in the mines were not unpleasant or prejudicial to health. When the Bill was finally н 334-8

considered in the legislature, the provisions relating to the employment of women were altered into the form in which they appear in the Act of 1901.

Since that time, mining conditions have undergone a considerable change. Indian mining is no longer in its infancy. The mines are deeper, and the risk of danger is accentuated. There is a steadily increasing body of public opinion, which strongly deprecates the continued employment of women in mines, The Government of India accept the view of the Joint Committee of the Indian Legislature that the time has now come to consider seriously the prohibition of employment of women underground, particularly in coal mines, in which probably the conditions of work are hardest and open to most objection. As stated above, however, more than a third of the total mining community are women, and although manual labour in mines is to some extent being supplanted by machine cutters, it is an undoubted fact that the sudden removal of female labour from underground work in mines would seriously dislocate the industry, and possibly compel a number of mines to close down. The only way of minimizing such a dislocation would be by giving the mine-managers sufficient notice of the intentions of Government, to enable them to secure and train the new labour which they will require, when the underground employment of women is prohibited.

I am now directed to ask that the Government of India may be favoured with the views of the Local Government on the general proposition that the employment of women in mines, or in particular classes of mines, should be prohibited at some specified time, e.g. five years after the new Mines Act comes into force. I am in particular to enquire whether the Local Government would make the prohibition a general one, or applicable only to certain classes of mines, such as coal mines, and whether the period of grace suggested before the prohibition comes into effect, viz., five years, is suitable. The Government of India are provisionally of opinion that the prohibition should apply only to workings which extend beneath the superjacent ground; there would appear to be no greater objection to the employment of women above ground or in open quarries or shallow pits than to their employment on ordinary earth-work. But on this point, too, the Government of India would be glad of the views of the Local Government.

The introduction of a system of shifts.—In the course of the discussions in the Indian Legislature on the clause enacted as section 23 of the new Indian Mines Act, which prescribes weekly limits of work for mine-labourers generally, it was contended in certain quarters that the prescription of a weekly limit did not go far enough; it was urged that in the coalfields miners worked sometimes for 18 hours a day, a practice which the prescription of a weekly limit.

32

26 27 35

34

27

28 30

52 53

53.

would not stop. It was recognised, however, that under present conditions of mine-labour in the coal-fields it was impracticable to insist on a daily limit of hours, although it might be possible, if due warning were given to the mine-owners, to introduce at some later date a system of shifts, which would automatically restrict the hours which an individual labourer could work in a single day. I am to note here that the Act of 1923 does not authorise the enforcement of a system of shifts, and if any such system is to be made

compulsory, fresh legislation will be necessary.

From the point of view of the proper and economic working of the collieries there is little doubt that the introduction of a system of shifts would be an advantage. Instead of relying as at present on a fluctuating labour supply, which works for perhaps three days and absents itself for the remainder of the week, the mine-manager would be assured of a constant supply of regular labour. This argument was urged by Mr. Treharne Rees in 1919, after a careful examination of mining methods in the Indian coalfields; and the principle of a shift system appears generally to have commended itself to the Coalfields Committee in 1920, though that Committee were of opinion that in view of the then existing labour conditions it would be premature to enforce such a system by statute. The crux of the difficulty is undoubtedly the effect which the introduction of fixed and limited hours of work would have on the labour population at the mines. Although it is an accepted fact that the restriction of daily working hours to a reasonable limit, ordinarily makes for a more contented and efficient labour force, it is certain that, in the peculiar conditions of mining labour in the coalfields, a statutory restriction of this nature, imposed without due warning, would be unwelcome to the miners and might quite possibly drive a number of them away to other employment, where they would be free of statutory interference. If such was the case, the proposed legislation, while doing little good to the labourers themselves, would seriously affect the coal industry and, by curtailing the output of coal, be a source of grave embarrassment to other industries which depend on coal for their source of power.

The Government of India are, however, provisionally of opinion that any such dislocation of the labour supply could be minimized by giving the Industry ample warning that a compulsory shift system would be introduced in coal mines on a fixed date some years hence. They are inclined to the view that if, as appears to them probable, the change in the methods of work in the coal mines, which the introduction of a system of shifts would involve, would be to the ultimate advantage at once of the mine-owners and of the labourers themselves, the introduction of this change is probably only a matter of time. It might be possible in the first instance to arrange the shifts in such a

manner as to interfere as little as possible with existing mining practice. For instance, it has been suggested that, to commence with, the day might be divided into two shifts of twelve hours each (6 a.m. to 6 p.m. and 6 p.m. to 6 a.m.). The Government of India are inclined to the view that, as the labourers become used to the stricter regulation of hours which a shift system postulates, the time will come when a shorter working day with definite rest intervals will have to be imposed.

I am to ask for the views of the Local Government on this question, both generally and with particular regard to the following points:—

(a) whether the introduction of a compulsory system of shifts is practicable and advisable;

(h) what period of grace should be given before any legislation enforcing such a system should be imposed:

(c) what limits should be placed on the working day, and what particular system of shifts should be enforced;

(d) whether such legislation should apply to any mines other than coal mines;

(e) if applied only to coal mines, whether it should be enforced in all coalfields without exception. Attention is in this connection invited to paragraph 47 of the Report of the Coalfields Committee. The Government of India believe that the views of that Committee that any such system, if adopted at all, should be adopted universally, are likely to meet with general approval.

The Local Government will realise that this question of the introduction of a system of shifts is on a different footing from the question of prohibiting the employment of women, since the latter can be effected by regulations made under the Act of 1923, while the former would require legislation. In these circumstances the Local Government may find it convenient to deal with the two questions independently, making each the subject of a separate reply.

Works Committee Meeting

A meeting of the Crescent Mills Works Committee, agents Messrs. Currimbhoy Ebrahim & Co., Ltd., was held on the 3rd July 1923. The meeting consisted of 30 out of 47 representatives of the workmen and the management, and the Manager of the Mills presided. Complaints regarding the inadequacy of the sanitary arrangements were brought before the meeting. The president promised to take prompt measures to provide the conveniences asked for. Other matters brought before the Committee related to the working of the co-operative credit societies in the weaving department of the mill.

EMPLOYMENT OF WOMEN AND CHILDREN

MATERNITY BENEFITS

The following sections of the Workers' Protection Act of the Serbo-Croat Slovene Kingdom, dated 28th February 1922, relating to the employment of women before and after childbirth and to creches are of interest:

22. "All work in the undertakings mentioned in section I* of this Act shall be prohibited for women during the two months before and the two months after confinement.

A pregnant woman shall have the right to cease all work in the undertaking where she is employed as soon as it is shown by a medical certificate that her confinement is expected within two months.

Within the limits of the above-mentioned four months, a woman shall be entitled to all benefits accruing to her under the Workers' Sickness Insurance Act for the whole duration of any illness connected with confinement.

23. A lying-in woman who is ill for more than two months after her confinement shall not be dismissed by her employer until she has completely recovered, unless the illness lasts for more than one year reckoned from the day of her confinement.

24. Occupiers of undertakings shall afford mothers facilities for nursing their children at the proper times. For this purpose every occupier of an undertaking shall grant a special break for nursing to mothers who nurse their children themselves, in addition to the ordinary breaks, as follows:—

(1) if the child is at the mother's dwelling, not more than 30 minutes every four or five hours of work, or

(2) if the child is in the creche of the undertaking where the mother works, fifteen minutes every four or five hours of work. The ordinary breaks and wages of the mothers concerned shall not be reduced on account of this break.

25. For this purpose a woman shall mean any female person, without distinction of age, status

* I. This Act shall apply to all undertakings (establishments) carrying on handicrafts, industry, commierce, transport, mining and similar activates within the territory of the Serbo-Croat-Slovene Kingdom in which workers are employed, irrespective of whether they belong to private individuals or public bodies, whether they are carried on permanently or temporarily, whether they are principal undertakings or subsidiary business carried on in connection with other undertakings, or whether they are carried on as entirely independent undertakings or form parts of undertakings in agriculture or forestry.

of undertakings in agriculture or forestry.

Undertakings in which only members of one and the same family are employed shall be exceptions hereto, and the provisions of this Act shall not and to them.

not apply to them.

In case of doubt, the Ministry of Social Affairs shall decide whether an undertaking comes under this Act or not, after hearing the chambers and councils concerned.

(married or unmarried), or nationality, and a child shall mean any child, whether legitimate or illegitimate.

CRECHES

26. In every industrial undertaking where more than 100 persons are employed, and at least 25 of them have young children whom they cannot entrust to the care of any person at home while they are employed in the undertaking, the occupier shall establish a special creche in the immediate vicinity of the undertaking, where the children of employees as specified above may be cared for during working hours.

27. The occupiers of these undertakings shall provide suitable rooms and the requisite furniture for these creches, and shall likewise furnish the staff necessary to care for and supervise the children. The expenses of the establishment and maintenance of these creches shall be borne by the occupiers of the undertakings.

28. Every new undertaking in respect of which it appears sufficiently probable before the establishment thereof that on beginning work it will become liable to the obligation mentioned in section 26 of this Act shall, when sending in the application for the approval of the establishment of the undertaking, submit to the labour inspection office at the same time, for examination and approval, the plans for the creche which it is required to establish under section 26.

Existing undertakings which fulfil the conditions laid down in section 26 of this Act shall establish the creches specified in this section not more than six months after this Act comes into operation.

Before establishing creches, the undertakings shall submit their plans to the competent labour inspection office for examination and approval.

29. If State or other public creches are situated in the immediate vicinity of an undertaking on which the obligation under section 26 is incumbent, the competent labour inspection office may exempt the occupier of the undertaking in question from the obligation to establish a special creche, provided that he shall be bound to maintain regularly in the said State or public creche at his own expense all children of the persons employed by him who are entitled to care in a creche under section 26 of this Act.

If it appears that the occupier of the undertaking fails to discharge this obligation conscientiously, or that for any reason it is no longer possible to require State or other public creches to care for the children of persons employed in a private undertaking, the obligation prescribed by section 26 of this Act shall again become incumbent upon the occupier of the undertaking in question."

GAZETTE

Mr. N. M. Joshi asked: Will Government be pleased to state the time when they propose to introduce Trade Union legislation as per resolution passed by the Legislative Assembly on the 1st March 1921?

The Honourable Mr. A. C. Chatterjee replied: The Government of India hope to be in a position to introduce a Bill early next year.

Workmen's Compensation

Mr. N. M. Joshi asked: (a) Will Government be pleased to state whether they have addressed the Secretary of State for India regarding the steps to be taken to include Indian Seamen, serving on ships registered in Great Britain, under the Workmen's Compensation Act of the Indian Legislature?

(b) If the answer to (a) be in the affirmative, will Government be pleased to state whether they have received a reply from the Secretary of State for India? If so, will they be further pleased to state what that reply is?

The Honourable Mr. A. C. Chatterjee replied: A despatch to the Secretary of State is under issue.

Mr. N. M. Joshi asked: Will Government be pleased to state whether they have consulted the advisability of giving the benefit of the Workmen's Compensation Act to Postal runners and some other classes of Postal employees? If so, will they be further pleased to announce the exact terms of their decision?

The Honourable Mr. A. C. Chatterjee replied: The matter will be considered, but the Government of India are not, as at present advised, inclined to include any fresh classes of workers by notification under section 2 (3) of the Act until the Act has itself been in force for some time and experience of its working has been gained. I would remind the Honourable Member that a proposal to include postal runners was rejected by the Workmen's Compensation Committee which sat in June 1922, when the principles of the Bill were under examination.

IAPANESE FACTORY LAW

EFFECT OF THE AMENDMENT

The effect of the amendment of the Japanese Factory Act and the Act concerning the minimum age to industrial employment form the subject of an enquiry conducted by the Bureau of Social Affairs, Japan, Under the original Act (which applied only to factories in which at least fifteen workers are regularly employed) there were 24,080 factories giving employment to 1.372.706 workers. As the Act now extends to factories employing at least ten workers, there is an increase of 9,460 (or 39 per cent.) in the number of factories and of 99,141 (or 7 per cent.) in the number of workers. Thus the total number of factories coming within the operation of the Act is 33,540 and the total number of workers 1,471,847. Of these 15,556 factories and 883,639 workers belong to the textile industry.

The following table shows the hours of work prevailing in all the factories at the end of 1921.

			8 to 9 hours.	9 to 10 hours.	10 to 12 hours.			Total.
Number of tories	fac-	4,661	6,608	10,680	9,933	1,525	133	33,540
Number workers—	of							
Male		114,594	150,319	203,428	160,264	15,795	2,552	646,952
Female		31,282	55,964	236,183	451,853	47,599	2,014	824,895
Total		145,876	206,283	439,611	612,117	63,394	4,566	1,471,847

In regard to the employment of children, the original Factory Act permitted the employment of children over 12 years of age, while children over 10 and under 12 years could be employed on light and easy work. The new Act regulating the minimum age to industrial employment, while prohibiting the employment of children under 14 years, makes an exception in the case of those who have finished the elementary school course. This Act applies not only to factories and mines but also to other industrial undertakings. In this connection the number of children employed in factories and mines is of interest.

_		Children over 10 and under 12.	Children over 12 and under 14 who have not finished the element- ary school course.	Total.
Factories Mines		2,827	18,632 120	21,459 (a) 120 (b)

(a) In July 1920.

(b) In 1917.

JULY, 1923



35

AGE

26 27 35

> 27 34

27

30

52

53

53.

Accidents in Factories during June 1923

1. Bombay City and Island

		No	, of accide	nts due to				Nature of a	ccident.		(Total No acciden	o. of	
Class of Factory.		Machiner motio		Other cau	tes.	Fetal.		Seriou	18.	Mino	r. '			
	J	to June 1923.	June 1923.	January to June 1923.	June 1923.	January to June 1923.	June 1923,	January to June 1923.	June 1923.	January to June 1923.	June 1923,	January to June 1923.	June 1923.	Remarks,
Textile Mill.—	-												1	
Cotton Mills		207	39	72	17	2		25	5	252	51	279	56	
Woollen Mills		5	1	1						6	1	6	1	
Others		5	1	2	1			1	1	6	- 1	7	. 2	
Total		217	41	75	18	2		26	6	264	53	292	59	
I. Workshops—														
Engineering		12	1	79	24	1		3		87	25	91	25	
Railway		63	13	368	72	2		16	6	413	79	431	85	
Mint				4						4		4		
Others		13	1	10	5			6	1	17	5	23	6	
Total		88	15	457	101	3		25	7	517	109	545	116	
III. Miscellaneous-		-												
Chemical Works				1									1	
Flour Mills		2		6			**	1	**	5		6	***	
Printing Presses		3		1						3	**	3	"	
Others		6	1 '	1 11	2			1 4		13	1	3 17	1 3	
Total		11	2	19	2			- 6		24		4 30	4	
Total, All Factories		316	5 58	551	121	5	-	57	-	3 805	16		179	-

2. Ahmedabad

		-	No	of accid	ents due to		Nature of accident.						Total !		
Class of Fact	Class of Factory.		Machine motio	ery in	Other causes.		Fetal.		Serious.		Minor.		January		Romarks.
Class of Factory.		January to June 1923,	June 1923.	January to June 1923.	June 1923.	January to June 1923.	June 1923,	January to June 1923.	June 1923,	January to June 1923.	June 1923.	June 1923.	June 1923.	Postage ag.	
Taxtile Mills—															
Cotten			20	10	4	1	1		14	5	.9	6	24	- 11	
	Total		20	10	4	1	1		14	5	9	6	24	- 11	

н 334-9

* Mainly burns, scalds, falls, cuts, shocks, flying pieces of metal, falling of heavy weights, etc.

JULY, 1923

Accidents in Factories during June 1923—contd.

3. Karachi

	No. of accidents due to				1	Vature of ac		Total accid								
Class of Factory:	Machin	ary in	Other o	Office causes.		Fatal.		Fatal. Sarious.		Minor.		Minor.		January		Remarks
Class of Factory	January to June 1923.	June 1923.	January to June 1923,	June 1923.	January to June 1923,	June 1923,	January to June 1923.	June 1923.	January to June 1923.	June 1923,	Io June 1923,	June 1923.				
Vorkshop — Hallway and Port Trust	4	2	21	6	"	**	5	1	20	5	25	6				
Total	4	2	21	6	"		5	1	20	5	25	6				

4. Other Centres

	No	of accid-	enta due to				Nature of	accident.			Total ?	No. of	
Class of Factory.	Machiner motio		Other er	uses.	Fate	d.	Serlin	10,	Min	o r	January		Remarks
	January to June 1923,	June 1023,	January to June 1923,	June 1923,	January to June 1923,	June 1923.	January to June 1923.	June 1923,	January to June 1923	June 1923	to June 1923,	June 1923,	TVenia(K),
Toxido Mille										-			
Cotton Mills	17	1	15	4	2	1	10	1	20	3	32	5	
Cutten Press	3	3	1	**	1	**	**	**	3 -	2	4	2	
Others ,,	11	**	11	**	11	11	**	**	**	**			
Total	20	3	16	4	3	1	10	1	23	5	36	7	
II. Workshops-							-			-	-		
Railway	16	3	78										
Ammunition Works		11	3	9	"	**	2	2	92	12	94	12	
Others		1 "	6	"1	1	"	"	11	2	**	3	**	
W. 1	-	-	-	-	1	1	,	**	5	1	. 7	1	
Total ,	17	3	87	10	2	1	3	2	99	13	104	13	
III. Miscellaneous						-			-	-	-		
Gin Factory											100		
Pains Winds	3	""	5	1	"	1	3	1	2	**	5	1	
Othera	1	""	"	"	1	"	1 "			**	1		
	-	",	1	"	1	11	"	"	1		2	**	
Total ,	3	"	3	1	2	"	3	1	-		8	1	
Total, All Pactories .	42	6	106	-	-		-	-	3	"	-	-	
-			100	18	1	2	16	4	128	18	148	21	

July, 1923

LABOUR GAZETTE

2

Wholesale Market Prices in Bombay (Foods)

					,	(Loods)		
A	Article.		Grade.	Rate per	July 1914.	June 1922.	May 1923.	June 1923.
								June 1923.
					Rs. a. p.	Rs. a. p.	D	
Cereals—			D 0 11				Rs. a. p.	Rs. a. p
Rice	• •		Rangoon Small-mill	Md.	4 11 3			
Wheat	••		Delhi No. 1	0	4 11 3 5 9 6	6 10 8	5 11 5	5 11 5
Do.	••	• • •	Khandwa Seoni	C .	45 0 0	9 12 0	6 13 0	5 11 5 6 15 (
Do.	••	•••	Jubbulpore		40 0 0	105 0 0	61 8 0	62 8 .0
Jowari	• • •		Rangoon	1 1 1		77 8 0	47 8 0	47 8
Barley	••	***	CL .		3 2 6 3 4 6 3 4 6	4 3 9	4 0 4	4 3
Bajri	••	**	Ghati		3 4 6	4 7 1	3 9 7 4 3 9	3 6 2
ulses -			D 11 11 10 1	**	7 7 0	5 11 5	4 3 9	3 6 2
Grain	••	**			4 3 9			
Turdal	••	**	Cawnpore	,,	5 10 5	5 8 1 7 3 5	3 9 7 5 1 3	3 11 3
Sugar-			M tr N		710 7	133	5 1 3	3 11 3
Sugar	••	••		Cwt.	9 3 0	22 6 0	20 0	
Do. (C. 1)	••	•••			10 3 0	22 12 0	29 8 0 29 0 0	27 12 (
Raw (Gul)	••	**	Sangli	Md.	7 14 3	15 3 10	29 0 0 10 14 2	25 12 0
Other food—			D : 1			טו כ כו	10 14 2	11 9 (
Turmeric	••	• • •	Rajapuri		5 9 3	17 0 1	25 2 0	
Ghee	••	**	Deshi		45 11 5	91 6 10	25 2 9 84 4 7 3 3 0	28 0 5
Salt	••		Bombay (black)		176	2 12 0	84 4 7	84 4 7 3 4 0

Expressed as percentages of July 1914 Prices in July 1914 = 100

		11100	2 111	July 17	14 = 100			
Cereals— Rice Wheat Do. Do. Jowari Barley Bajri		 Rangoon Small-mill Delhi No. 1 Khandwa Seoni Jubbulpore Rangoon — Ghati		::	100 100 100 100 100 100 100	142 174 233 194 134 135 174	121 122 137 119 128 110	1. 12. 13. 14. 13. 10. 15.
	Average—Cereals				100	169	124	128
Pulses— Gram Turdal	::	 Punjab yellow (2nd so Cawnpore	ort) .	::	100	130 128	. 85 90	87 94
	Average—Pulses				100	129	88	91
Sugar— Sugar Do. Raw (Gul)	::	 Mauritīus No. 1 Java white Sangli		::	100 100 100	244 223 193	321 285 138	302 253 147
	Average—Sugar				100	220	248	234
Other food— Turmeric Ghee Salt	**	 Rajapuri Deshi Bombay (black)			100	305 200 187	451 184 217	502 184 221
					100	231	284	302
	age—Other food				100	187	176	179
Av	erage—All food	 						

Wholesale Market Prices in Bombay (Non-foods)

Article.	Grade.	Rate per	July 1914.	June 1922.	May 1923.	June 1923
Oilseeds— Linseed Rapeseed Poppyseed Gingelly Textiles—Cotton—(a) Cotton—raw— Broach Oomra Dharwar Khandesh Bengal (b) Cotton manufactures— Twist Grey shirtings White mulls Shirtings Long cloth Chudders	Bold Cawnpore (brown) Do. White Good Fully good Saw-ginned Machine ginned Do. 40S Fari 2,000 6,600 Licepman's 1,500 Local made 36*×37½ yds 54*×6 yds.	Cwt. "" " Candy "" " Lb. Piece " Lb.	Rs. a. p. 8 14 6 8 0 0 10 14 0 11 4 0 251 0 0 222 0 0 230 0 0 235 0 0 198 0 0 0 12 9 5 15 0 4 3 0 10 6 0 0 9 6 0 9 6	Rs. a. p. 15 4 0 11 5 0 14 12 0 17 14 0 518 0 0 448 0 0 393 0 0 1 10 0 13 12 0 12 0 0 27 0 0 1 11 3 1 9 0	Rs. a. p. 13 1 0 9 7 0 13 2 0 15 4 0 515 0 0 440 0 0 420 0 0 1 11 0 13 0 0 8 12 0 25 8 0 1 4 3 1 3 0	Rs. a. p 13 10 (9 9 (13 6 (15 10 (530 0 (440 0 (445 0 (12 12 12 0 (14 0 (13 12 12 0 (14 13 13 13 13 13 13 13 13 13 13 13 13 13

Expressed as percentages of July 1914

Prices in July 1914 = 100

		1 fices in	Ju	1y 1914	= 10	0			
Oilseeds— Linseed Rapeseed Poppyseed Gingelly		Bold Cawnpore (brown) Do, White				100 100 100 100	171 141 136 159	147 118 121 136	153 120 123 139
Average—Oilseeds						İ			
Textiles—Cotton— (a) Cotton—rau— Broach						100	152	131	134
Oomra Dharwar Khandesh Bengal Average—Cotton—raw		Good Fully good Saw-ginned Machine ginned Do.				100 100 100 100 100	206 202 	205 198 212	211 198 225
(b) Cotton manufactures—	••	,				100			
Twist Grey shirtings						100	202	205	-211
Average—Cotton manufactures		Fari, 2,000 6,660 Liepman's 1,500 Local made 36"×37½ yds 54"×6 yds.				100 100 100 100 100 100	204 232 287 260 287 263	212 219 209 246 213 200	208 215 197 241 210 200
Average—Textiles—Cotton	٠.	****	1			100	256	217	210
	_					100	238	213	212

July, 1923



Wholesale Market Prices in Bombay (Non-foods)—continued

Article.	Grade.	Rate per	July 1914.	June 1922.	May 1923.	June 1923.
Other textiles— Silk Do.	Nonkin	Pucca seer	Rs. a. p. 5 4 0 17 12 0	Rs. a. p. 5 8 0 30 8 0	Rs. a. p. 5 8 0 30 8 0	Rs. a. p. 5 8 0 30 8 0
Hides and Skins— Hides, Cow Do. Buffalo Skins, Goat	Do.	Lb.	1 2 6 1 1 3 1 4 0	1 13 11 1 0 9 1 13 10	2 0 9 0 13 1 2 14 1	1 13 8 0 12 5 2 7 10
Metals— Copper braziers Iron bars Steel hoops Galvanized sheets Tin plates		Cwt.	60 8 0 4 0 0 7 12 0 9 0 0 8 12 0	79 8 0 10 8 0 15 8 0 15 0 0 17 0 0	77 0 0 8 0 0 14 0 0 18 0 0 19 0 0	79 0 0 8 0 0 14 0 0 18 0 0 19 0 0
Other raw and manufactured articles Coal Kerosene Do.	Bengal Elephant brand Chester brand	Ton 2 Tins Case	14 12 0 4 6 0 5 2 0	30 0 0 7 10 0 10 3 0	10 0 0 7 8 0 10 0 6	8 12 0 7 8 0 10 0 6

Expressed as percentages of July 1914

Prices in July 1914 = 100

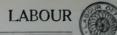
	•	nces in	July 171	1 100			
Other textiles— Silk Do.	Canton No. 5 Nankin			100	105 172	105 172	10
Average—Other textiles				100	139	139	13
Hides and Skins— Hides, Cow Do. Buffalo Skins, Goat	Tanned Do. Do.	::	:: '	100 100 100	162 97 149	177 76 230	16 7. 19
Average—Hides and Skins	s			100	136	161	14
Metals— Copper braziers Iron bars Steel hoops Galvanized sheets Tin plates		::	::	100 100 100 100 100	131 263 200 167 194	127 200 181 200 217	131 200 181 200 217
Average—Metals				100	191	185	186
Other raw and manufactured articl Coal Kerosene Do.	Bengal Elephant brand Chester brand		::	100 100 100	203 174 199	68 171 196	59 171 196
Average—Other raw and m factured articles	anu-			100	192	145	142
Total—Food Total—Non-food	:: =		::	100	187 191	176 175	179 173
General Average				100	190	175	175

Article.		Grade.		Rate	per	July	- 19	914.	June	1922.	May I	923.	J	une 19	23.
						Rs.	a.	p.,	Rs.	а. р.	Rs. a	р.	- H	Rs. a	. p.
Cercals— Rice Wheat, white		Larkana No. 3 5% barley 3% dirt.		Candy		39 31	8	0		0 0 12 0	47 0 38 12	ů 0		47 (0 0
" red		30 % red. 5 % barley 3 % dirt.				31	4	0	47	4 0	38 0	0		36 12	2 0
white		92 % red. 2 % barley		**	4.	32	8	0	49	4 0	39 14	0		38 10	0 (
, red		11 % dirt. 2 % barley				32	4	0	48 1	2 0	39 2	0		37 14	0
Jowari Barley		1½ % dirt. Export Quality 3 % dirt	:-			25 26	8	0		8 0	26 0 25 12	0		26 0 27 0	0
Pulses— Gram		1% dirt				29	8	0	43	0 0	27 8	0		28 0	0
Sugar— Sugar Do. Other food—	::	Java, white ,, brown	::	Cwt.			2	0 6		2 0	27 9	0		24 4	0
Salt				Bengal Maund.		2	2	0	1 10	6	2 15	0		2 14	3

Expressed as percentages of July 1914 Prices in July 1914 = 100

Cereals—		1					
Rice Wheat, white	::	Larkana No. 3 5 % barley. 3 % dirt 30 % red.	::	100	154 152	121 123	121 119
" red " white		5 % barley, 3 % dirt 92 % red.		100	151	122	118
, white , red Jowari Barley	:	5% barley, 3 % dirt 30 % red. 5 % barley, 3 % dirt 92 % red. 2 % barley, 1½ % dirt 2 % barley, 1½ % dirt Export Quality 3 % dirt	::	100 100 100 100	152 151 127 140	123 121 102 97	119 117 102 102
Averages—Cereals				100	147	116	114
ulses— Gram		1% dirt	-				
		- 70 dire		100	146	93	95
ugar— Sugar			-				
*	::	Java white ,, brown	::	100 100	238 247	296	266
Average—Sugar							
				100	243	296	266
Other food-Salt			_				
				100	78	138	136

JULY, 1923



GAZETTE

Wholesale Market Prices in Karachi (Non-foods)

Article.		Grade.	Rate per	July 1914.	June 1922.	May 1923.	June 1923.
				Rs. a. p.	Rs. a. p.	Rs. a. p.	Rs. a. p.
Oilseeds— Cotton seed Rapeseed Gingelly	: :	20/1:		51 0 0	4 4 0 69 0 0 100 0 0	4 3 0 55 8 0 84 0 0	4 4 0 56 0 0 84 0 0
Textiles— Jute bags—		B. Twills	. 100 bags .	. 38 4 0	49 0 0	53 4 0	54 0 0
Textile—Cotton— (a) Cotton, raw (b) Cotton manufact Drills Shirting Yarns	tures—	Pepperill Liepmann's		20 4 0 10 3 6 10 2 0 0 12 2	42 4 0 21 12 0 25 8 0	45 4 0 24 4 0 25 0 0	51 8 0 24 0 0 24 8 0
Other Textiles— Wool		Kandahar	Maund .	28 0 0	24 0 0	37 0 0	37 0 0

Expressed as percentage of July 1914

Price in July 1914 = 100

			111	cc III	July 17				
Oilseeds— Cotton seed					-	100	157	155	157
Rapeseed		3 % admixt	ure			100	135	109	110
Gingelly		Black, 9 %				100	161	136	136
					_				
Average—Oilseeds						100	151	133	134
Textiles—									
Jute bags		Twills				100	128	139	141
Textiles—Cotton— (a) Cotton, raw		Sind				100	209	224	254
(b) Cotton manufact	ures—								
Drills		Pepperill				100	213	237	235
Shirtings		Liepmann's				100	252	247	242
Yarns		40s. Grey (Pl	ough)		-::	100			
									-
Average—Cotton ma	anufactures	•-	••••			100	233	242	239
Average—Textiles—	Cotton					100	225	236	244
Other Textiles-Wo	ol .	••				100	86	132	132

Article			Grade.	Rate pe	r	July	191	14.	Jun	e 19	022.	N	lay	192	3.	June	19	23
						Rs.	a.	p	Rs	, a	. p.	1	Rs.	a,	p.	Rs.	a,	p.
Hides — Hides dry ""			Sind Punjab			21 21	4	0	11	0	0 0		11	0	0	12 12	0 0	0
Metals— Comper Braziers Steel Bars ,, Plates	::			Cwt.		60 3 4	8 14 6	0 0 0	82	0 0 8	0 0 0		78 7 7	0 0 12	0 0 0	76 7 7	0 0 4	0 0 0
Other raw and manufa Coal Kerosene	ctured artic	.,	ist Class Bengal Chester brand Elephant ,,	 Case		16 5 4	0 2 7	0 0 0	35 10 7	008	0 0 6	,	35 9 7	0 14 6	0 6 0	35 9 7	0 14 6	0 6 0

Expressed as percentages of July 1914

Prices in July 1914 = 100

Fiides—							-		52	56
Hides dry	**	**				.,	100	52 52	52 52	56
" "	**		Punjah		• •		100	52	32	
Average—Hides							100	52	52	56
Metals-										126
Copper Braziers							100	136	129	181
Steel Bars							100	206	181	166
,, Plates		**					100	217	177	100
							-			158
Average—Metals	**	**					100	186	162	130
			-							
Other raw and manufa	actured ar	ticles								210
Coal	**	**				-	100	219	219	219 193
Kerosene	**		Chester Brand				100	195	193	166
"	**	**	Elephant "				100	170	166	100
Average-Other raw	and n	างกบfac-				1				193
tured articles	• •					*	100	195	193	175
Total—Food				,			100	158	134 159	130 161
Total Non-food		::					100	162		
CLA						13.3			149	149
General Average						11-11-1	100	160	149	177

July, 1923



Wholesale prices index numbers in Bombay by groups Prices in July 1914 = 100

Months.	C	Cereals.	Pulses.	Sugar.	Other food.	Total food.	Oil- seeds.	Raw cotton.	Cotton manu- factures.	Other textiles.	Hides and skins.	Metals.	Other raw and manu- factured articles.	Total non- food.	General average.
1920 June 1921		161	152	420	170	213	173	159	310	178	172	294	198	227	222
June July August September October November December		184 186 216 212 192 196 188	158 151 166 169 164 175 180	267 234 229 230 207 203 200	169 185 181 174 180 190 185	194 191 205 202 189 193 189	161 171 160 150 130 129 136	126 137 137 217 169 170 198	270 269 267 265 273 263 259	109 138 138 138 138 138 138	141 156 160 180 182 163 136	239 244 242 240 209 204 200	222 206 210 206 202 198 198	205 203 202 211 199 192 191	197 199 203 207 195 193 190
February March April May June July August September October		182 179 177 179 180 169 170 166 163 145 137	175 168 166 160 160 129 134 132 127 119 111	210 203 224 228 218 220 220 227 212 210 213 216	190 211 241 212 220 231 228 238 241 249 260 266	188 189 198 193 193 187 188 188 185 178 176	132 136 140 144 149 152 151 138 135 138 133	166 156 174 179 190 202 196 197 191 165 173 185	258 244 251 254 250 256 255 248 229 226 224 220	139 139 139 139 139 139 139 139 139 139	167 148 168 137 139 136 142 139 142 112 146 122	199 192 192 187 186 191 177 183 182 182 185	196 208 196 190 192 192 188 186 181 182 188	190 165 189 185 187 191 188 184 179 172 177	190 186 192 188 - 189 190 188 186 181 174 176 173
January February March April May June		125 125 127 128 124 128	102 95 93 92 88 91	202 210 242 242 248 234	305 268 296 269 284 302	173 167 179 174 176 179	130 132 139 134 131 134	200 210 213 204 205 211	227 225 227 217 217 212	139 139 139 139 139 139	165 132 134 167 161 144	194 195 187 185 185 186	148 146 145 144 145 142	179 175 176 176 175 173	177 172 177 175 175 175

Note.—The figures of 1921, 1922 and 1923 in heavy type indicate the highest peak reached above the peak of 1920 which is also shown in heavy type.

Retail prices of articles of food in Bombay in July 1914, May and June 1923 The prices quoted are for local weights and measures

Articles.		Grade.		Rate p	per	Equiva- ient in tolas.	July 1914.	May 1923.	June 1923.	(-) in) or decrease June 1923 or below
						tolas.	1714.	1,22.	1,25.	· July 1914.	May 1923.
							As. p.	As. p.	As. p.	As. p.	As. p.
Rice Wheat Jowari Bajri Gram Turdal Sugar (raw) Sugar (refined) Tea Salt Beef Mutton Milk Ghee Potatoes Onions Cocoanut oil	Java, white Ceylon, m Bombay, b Crawford	ssi ddle quality e diddle quality lack Market ge for sheep and g Oeshi	Poat	Paylee " " " " " " " Lb. Paylee Lb. Seer by mea	asure	216 212 208 200 208 209 28 39 188 39 56 28 28 28 28 28	5 10 5 10 4 3 4 7 4 4 4 5 11 1 1 2 7 10 1 9 2 3 0 2 7 1 8 0 3 3 7	7 9 7 6 6 5 0 4 1 1 1 6 1 5 7 6 4 1 1 1 1 2 1 1 1 0 0 9 4 0	7 8 7 6 4 10 5 2 2 7 0 2 2 0 13 10 4 0 3 9 7 3 4 11 1 1 1 0 9 7 4 7	+ 1 10 + 1 8 + 0 7 + 0 7 + 0 10 + 1 1 + 2 0 + 0 11 + 2 3 + 1 4 3 + 2 2 + 5 0 + 0 6 + 1 0	-0 1 -0 2 +0 3 -1 3 -0 7 -0 8 -0 3 -0 3 +0 7

н 334—11

Retail prices of Articles of food in May and June 1923

				1	Bor	mbe	ıy.	Ka	rachi	. A	hme	daba	1 :	Sho	lap	ur.		Poo	na.		B	oml	bay.	K	ara	chi.	Ahr	ned	abad.	SI	ola	pur.	Po	ona,
A	rticles.		Price per		N 19	May 923.		!	May 923.		N 19	lay 23,		N 15	fay 23		1	/lay 92:	, 3.			Ju 19	23.		Ju 19	ne 23.		Ju 19	23.		Ju 192	ne 3.		ine 23.
Cereals—					Rs.	a.	p.	Rs.	a. p		R∎.	a. p	. 1	Rs.	a	p.	R	١.	a.	p.	Ri	١.	a. p.	R	s	a. p.	R	3 .	a. p.	R	. a	ı. p.	Rs. :	a. p.
Rice		**	Maund .		7	2	10	6	11	9	8	0 0		7	1	9		8 1	4	3	7	1	0	6	10	8	8	3 (0 0	7	6	10	9 1	5 4
Wheat		**	15 1		7	0	9	5	3 1	ı	6	10 8		6	14	1		6	5	5	7	0	9	5	0	8	6	8	3 6	6	10	0	6 5	
Jowari			15 .		4	12	6	3	11	2	3	10 10		3	10	11		4	ī	4	4	10	8	3	10	2	3	12	2 11	3	12	2	4	
Bajri					4	14	9	3	15 (0	5	11 5		4	8	ı		5	1	3	5	1	11	3	12	11	5	9	10	4	10	0	5	
Pulses—				1																1														
Gram		***			6	2	8	4	4 3	3	5	9 10		4	5	0		4	5	8	4	14	9	4	ŧ	3	5	11	5	4	5	0	4	1 4
Turdal		**			6	13	7	5	11 5	5	6	0 8	1	6	2	8		7 1	ŧ	1	6	15	7	5	11	0	5	13	1	6	6	0	7 1	
Other article	es of food-	_																		4														
Sugar (ref	fined)	.,			22	6	0	20	14 8		22	3 9		24	9	10	2	3	3	0	22	6	0	19	12	0	22	13	9	25	9	7	23 3	3 0
Jagri (gul))				14	4	7	12	10 9	,	13	5 4	-	11	13	8	16) 1	8	5	14	4	7	12	4	11	13	5	4	10	0	0	10 8	
Tea		**	Ць		0	13	3	0	10 5		0 1	5 7		0	12	5		1.	2	0	0	13	10	- 0	10	5	0	15	7	0	12	5	0 13	
Salt	.,		Maund		4	3	9	3	1 3		3	5 4		4	2	8	4	3	3	4	4	3	9	3	1	3	3	5	4	4	2	8	4 3	3 4
Beef			Seer			9		0			0	6 0		0	6	0	() 6	5	٥	0	7	8	0	9	0	0	6	0	0	6	0	0 6	
Mutton					-	15		0 1	10 0		0 1			0 1	0	0	0	11		٥	0	14	10	0	10	0	0	12	0	0	8	0	0 11	
Milk		1	Maund		17			_	3 3			0 0	1	3		1	14			9	17	9	4	7	9	11	10	0	0	13	5	4	14 8	
Ghee						7	- 1		1 8		-	4 3		-	1		84			4	86	7	9	74	6	8	91	6	10	64	0	0	84 3	
Potatoes			10			2			7 7			0 0		4				10			7	7		6		6	6	2		10	0	0-	5 15	
Onions				1		4	- 1		49			0 2		6 1				11			5		2	2			4					4	3 7	
Cocoanut o			53			9	1		1 1	1 .		0 0		7 .			28			ш	32				10		32			26	10	8	30 12	

Note.—1 lb. = 39 tolas; $1 \text{ maund} = 82\frac{3}{4} \text{ lbs.}$; $1 \text{ seer} = 2\frac{3}{13} \text{ lbs.}$; 1 tolas = 1 seer; 40 seers = 1 Indian maund.

Expressed as percentages of July 1914 Prices (July 1914 = 100)

Cereals— Rice Wheat Jowari Bajri	:: -	::	::	128 126 110 114	101 125 102 94	130 142 97 121	134 133 128 128	154 118 119 124	126 126 107 119	100 120 100 90	130 139 100 119	141 128 131 132	173 118 119 124
Average	-cereals			120	106	123	131	129	120	103	122	133	134
Palser Gram Turdal	::		::	143	107 86	140	100	89 116	114 119	107	143	100	84 108
Average	pulses			130	97	124	103	103	117	96	119	105	96
Mutton Milk Ghee	ned)		::	294 167 170 199 176 231 191 170 159 339 113	288 182 150 234 180 167 185 170 83 181	254 150 200 221 100 200 200 200 201 31 182 160	246 153 120 187 240 167 183 121 356 267 103	247 150 146 224 141 183 145 163 139 137 100	294 167 178 199 148 222 191 170 167 331 129	272 177 150 234 180 167 172 174 120 132 108	254 150 200 221 100 200 200 206 162 200 160	256 129 120 187 240 133 183 114 250 133 100	248 150 162 224 141 183 145 163 177 173 110
Average of for	other artic	cles		201	176	182	195	161	200	171	187	168	171
Average all	l food artic cighted)	des		173	150	161	169	147	171	146	163	152	153

Index Numbers of Wholesale Prices in India and Foreign Countries

		Asia a	ND OCEANIA		Afr	ICA		E	UROPE			
Country.	India (Bombay)	Japan.	Australia.	New Zealand.	Egypt (Cairo).	South Africa.	(1)	United King (2)	gdom. (3)	(4)	France.	Italy.
No. of articles.	43	56	92	140	24	188	45	44	150	60	45	
1914 1915 1916 1917 1918 1919 1920 1921 1920 1921 December 1922 February March April May June July August September October November December 1923 January	174	100 95 97 117 148 196 239 260 210 204 201 198 195 198 202 196 193 190 188 183 185 193 197	100 106 147 138 153 153 155 189 228 28 155 154 153 162 163 164 163 165 167 170 168 171	100 104 123 134 151 175 178 212 189 181 180 180 180 177 175 175 177 175 174 175 177 177	100 102 124 169 207 226 299 170 169 153 148 141 139 138 140 144 147 141 137	100 97 107 123 141 153 165 223 128 127 129 	100 100 127 160 206 226 242 295 157 156 157 159 160 158 153 151 153 154 152 153 154 155 156 158	100 99 123 160 204 225 235 283 162 158 166 159 162 163 158 156 158 156 158 158 158 163 158 158 163 163 163 163 163 163 163 163 163 163	100 307 168 162 160 160 160 156 154 155 157 155 157 155 157		307 307 307 308 314 317 329 326 99 325 66 331 317 329 329 329 325 329 325 329 325 329 325 329 325 325 329 325 325 325 325 325 325 325 325 325 325	601 596 580 575 582 582 587 588 588 7

				Eur	OPE—contin	ued.				North Am	ERICA.	
	Country.	Switzer- land.	Belgium.	Germany.	Nether- lands (d)	Norway.	Sweden.	Denmark.	Canada.	United (5)	States of A	merica.
N	lo. of articles.	 71	209	77		93	47	33	272	96	325	88
1913 1914 1915 1916 1917 1918 1919 1920 1921 1922 	Average "" "" "" "" "" "" "" "" "" "" "" "" ""	100 	100 	100 105 142 153 179 217 415 1,486 3,487 4,103 5,433 6,355 6,458 7,030 10,059 17,985 27,419 52,500 515,600 115,100 147,480 278,500 558,470 488,800 521,200 817,090	100 105 145 222 286 392 297 281 165 162 161 162 165 167 162 155 158 158 158 158	(e) 100 (f) 159 (f) 233 341 345 322 377 269 253 240 236 231 230 232 227 225 221 220 220 220 221	100 116 145 185 244 339 330 347 172 166 164 165 163 158 155 154 155 156 158 162	100 138 164 228 293 294 188 177 182 178 177 179 180 180 180 178 176 180 182 181 192 199 200 204	100 100 109 134 175 205 216 246 170 169 166 167 163 162 164 163 164 165 165 166	100 	100 98 101 127 177 194 206 226 140 141 142 143 155 155 155 155 155 155 156 156 156	100 211 239 142 146 147 149 158 165 165 164 164 164 166 166

Cost of living index numbers for India and foreign countries

Name of country.	India (Bombay).	United Kingdom	Canada.	Australia.	New Zealand.	Italy (Rome)	Belgium.	Norway.	Switzerland	South Africa.	France (Paris).	Germany,	U S. ol America.
Items included in the index.	Food, fuel, light, clothing and rent.	Food, rent. fuel, light, clothing, etc.		Food and Rent.	Food, fuel, light and rent.	Food, clothing, heat, light, rent and miscel- laneous.	Food, clothing, light, fuel and house- hold utensils.	Food, clothing, fuel, light, rent, tax, etc.	Food, heating and lighting.	Food, fuel, light, and rent.	(2)	Food, heating and lighting, clothing and rent.	Food, clothing heating and light- ing, rent and miscel- laneous items.
1914 July 1915 1916 1917 1918 1919 1920 1921		100 125 148 180 203 208 252 219	100 97 102 130 146 155 190 152	(a) 100 119 115 116 118 132	100 107 113 119 128 133 149	(b) 100 99 116 146 197 205 313 387	(d) 100 453 379	100 (e) 117 146 190 253 275	(f) 100 119 140 180 229 261 253 209	100 103 106 114 118 126 155 133	238	100 	(h) 100 105 118 142 174 177 217
1922 February March April May June July August September October November December	165 165 162 163 163 165 164 165 162 160 161	188 186 182 181 180 184 181 179 178 180 180	149 148 146 145 145 146 147 148 147 147 148	137 140 143	150 148 146 146 145 144 144 144 143 143 143	426 415 420 427 425 429 431 437 444 439 438	380 371 367 365 366 366 376 376 376 384 384	257 249 249 238	177 167 167 157 158 158 156 157 160 160	120 120 122 122 121 120 120 120 121 122 121	291 302 289	2,410 2,879 3,436 3,803 4,147 5,392 7,705 13,319 22,066 44,610 68,506	i67 i67 i66
1923 January February March April May June	156 155 154 155 153 151	178 177 176 174 170 169	150 150 152 149 147		142 143 143	412 413 441 441	383 397 408 409 413	240 	160 158 161 160	120 120 119 120	324	112,027 264,300 285,400 295,400 381,600	:i69 ::

(a) From 1914 to 1919 figures relate to second quarter. (b) First half of 1914. (c) Unofficial. (d) April 1914. (e) From 1915 to 1919 June figures are given. (f) June 1914: = 100. (g) Expenditure of a family of four persons. (h) Average 1913 is the base. Note.—The maxima for the different countries are indicated in heavier type.

Retail food index for India and foreign countries

												•						
Name of count	try.	ladi	United Kingdom	Canada.	South Africa.	Austra- lia.	New Zealand	United States of America.	France,	Italy. (c)	Belgium.	Fin- land.	Germany	Holland.	Norway.	Sweden (b)	Den- mark.	Switzer- land.
No. of article	23.	17	20	29	18	4 6	59	43	13	9	22	37		27		51		
No. of stations		Bom- bay .	630	60	9	30	25	51	Paris.	Rome.	1,028 budgets.	· 20	47	Amster- dam.	30	44	100	23
1914 July 1915 1916 1917 1918 1918 1920 1921	••	100	100 132 161 204 210 209 258 220	100 105 114 157 175 186 227 148	(a) 100 107 116 128 134 139 197 139	100 131 130 126 131 147 194 161	100 112 119 127 139 144 167 164	100 98 109 143 164 186 215	100 120 129 183 206 261 373 306	(d) 100 95 111 137 203 206 318 402	(e) 100 459 410	100 1,278	100 1,156 1,491	103 114 117 146 176 204 210 180	(a) 100 160 214 279 289 319 295	100 124 142 181 268 310 297 232	100 128 146 166 187 212 253 236	100 119 141 179 222 250 239 207
1922 February March April May June July August September October November December		160 161 157 158 158 160 159 161 158 155 157	179 177 173 172 170 180 175 172 172 176 178	143 142 138 138 137 138 141 139 138 139	119 119 121 120 118 116 116 117 119 120	140 141 143 147 146 148 149 149 146 145	145 141 144 145 143 144 141 139 139 139	139 136 136 137 139 137 137 140 142 144	307 294 304 317 307 297 289 291 290 297 305	463 446 455 455 454 459 463 472 482 477 476	399 382 378 379 384 381 377 386 406 432 429	1,115 1,093 1,124 1,092 1,105 1,127 1,129 1,121 1,108 1,092	3,020 3,602 4,356 4,680 5,119 6,836 9,746 15,417 26,623 54,982 80,700	150 143 137 136 137 144 144 145 148 148 141	245 238 234 230 227 233 232 228 220 216 215	189 185 182 178 179 179 181 180 178 170 168	i84 :: i80	173 162 153 152 153 153 152 151 153 155 155
T		151 150 149 150 148 146	175 173 171 168 162 160	142 142 145 142 140	117 117 117 117	145 144 145 152	139 140 141 142 143	141 139 139 140	309 316 321 323 325	480 478 480 481	426 439 439 417 414	1,080 1,090 1,066	136,600 318,300 331,500 350,000 462,000	145 145 145	214 214 214 212 213	166 166 166 164 161		155 154 156 159

(a) Average for the year 1914. (b) Includes fuel and lighting. (c) Untificial. (d) January to June 1914. (e) 15th April 1914. (g) Figures from 1914 to 1916 are annual

Principal Trade Disputes in progress in June 1923

Name of concern and	Approximate r workpeople in		Date w	hen dispute	1	Cause.	Result.
locality.	Directly.	Indirectly.	Began.	Ended.		Cause.	Nesut.
Textile Trade.							
General strike in cotton mills in Ahmeda- bad.	43,113	-	1 April	4 June		1. Against a 20 per cent. wage cut decided upon by the Millowners' Associa- tion, with effect from 1st April 1923.	Compromise effected the terms being— (i) a 15g per cent. reduction in wages instead of 20 per cent. and
						 The alleged non- payment by many mills, of the bonus on the precise terms agreed on by the arbitrators. 	(ii) Reference to arbitration of the question of the last
The Bradbury Mills, Ripon Road, Bombay.	2,151		1 June	6 June		Against keeping back absen- tees' pay 14 days beyond the usual payday, in place of the usual eight days, and other minor grievances.	d granted, and work re-
3. The Spring Mill, Naigaon Road, Bombay.	1,300	1,390	1 June	18 June		Against the introduction from 1st May 1923, of an attendance ticket system for weavers, which we already in force in other departments of the mill.	conditionally.
4. The Standard Mill, Parbhadevi Road, Parel, Bombay.	590		27 June	29 June		Demand for an increase two pies per pound of clor produced.	
5. The Spring Mill, Naigaon Road, Bombay.	200	••••	28 June	29 June		Demand for payment wages for the days the were compelled to be id owing to a strike in the weaving department.	ey conditionally.
6. The Rajnagar Spin- ning and Manufacturing Company, Ltd., Ahmeda- bad.	20	****	23 June	25 June		Against the dismissal of Mukadam.	Work resumed un- conditionally.
7. The Madh a o r a o Scindia Mills, DeLisle Road, Bombay.	347		29 June			Against the dismissal of weaver.	a
*Strike in six Firms, Karachi. (1) Messrs. Ralli Brothers (2) ,, Sanday Pa- trick.	160		25 May	25 May		Demand for an increase 4 annas per day ov Re. 1-12-0 per day, the rate paid by firms to sac sewers.	er work resumed.
(3) " E. D. Sassoon. (4) " Louis Dreyfus. (5) " Strauss & Co. (6) " C I e m e n t Robson & Co.							

н 334—12

		1	Menth of May.	-	Two months ended May,			
Count or Nur	nbet.	1921.	1922.	1923.	1921.	1922.	1923.	
		(000)	(000)	(000)	(000)	(000)	(000)	
Nos. 1 to 10 Neand. Nos. 11 to 20 Nos. 21 to 30 Nos. 31 to 40 Above 40 Waste, etc.	**	6,051 19 173 13 581 1,282 152 8	6,429 20,814 14,167 1,251 185	6,012 17,141 9,818 624 161	11,627 38,701 25,896 2,510 278 18	12,533 39,243 27,315 2,545 343 20	11,736 33,763 18,361 1,245 273 28	
	Total	40,247	42,856	33,770	79,030	81,999	65,406	

Bombay Island

Count or Num	L			Month of May.		Two months ended May.			
Count or Ivum	DEL.		1921.	1922.	1923.	1921.	1922.	1923.	
Nos. 1 to 10 Pounds Nos. 11 to 20 Nos. 21 to 30 Nos. 31 to 40 Above 40 Waste, etc,	:		5.542 13.813 8.522 576 69 2	(500) 5,931 14,518 8,857 518 113 2	(000) 5,604 13,971 7,897 460 95 4	(000) 10,675 28,209 16,469 1,097 171 6	(000) 11,527 27,482 16,465 1,048 198 3	(000) 11,013 27,515 14,735 892 159 8	
	То	tal	28,544	29,939	28,031	56,618	56,723	54,322	

Ahmedabad

Count or Number	r.		M	onth of May.	-	Тwo п	nonths ended Ma	ıy.
-			1921.	1922.	1923.	1921.	1922.	1923.
Nos. 1 to 10 Pounds Nos. 11 to 20 Nos. 21 to 39 Nos. 31 to 40 Above 49 Waste, etc			(000) 127 2,348 3,718 600 39	(000) 123 3,037 4,102 582 53	(000) 5 514 414 71 23	(000) 268 4,804 7,133 1,195 59 1	(000) 206 5.626 8.214 1,222 107	(0 0) 9 951 839 151 41
	Tot	al	6,832	7,897	1,027	13,460	15,375	1,991

July, 1923



Detailed statement of the quantity (in pounds) and description of woven goods produced

Bombay Presidency

			N	Month of May.		Two months ended May.				
Description.			1921.	1922.	1923.	1921,	1922.	1923.		
Grey and bleached piece-goods—		-	(000)	(000)	(000)	(000)	(000)	(000)		
Chudders Dhotis Drills and jeans Cambrics and lawns Printers Shirtings and long cloth T. cloth, domestics, and sheetings Tent cloth Other sorts	Pounds	::	1,246 6,797 905 95 329 8,225 1,532 113 893	1,118 7,279 726 84 598 9,349 1,029 83 1,223	774 3,704 885 21 233 5,995 1,065 75 1,501	2,489 14,833 1,765 173 697 19,457 3,044 186 1,873	1,985 14,444 1,450 204 981 17,362 2,034 180 2,605	1,476 7,769 1,628 54 549 12,628 2,111 137 3,045		
Tot	al "		20,135	21,404	14,253	44,517	41,245	29,397		
Coloured piece-goods Grey and coloured goods, other than piece-goods Hosiery Miscellaneous Cotton goods mixed with silk or woo			6,884 185 16 104 7	5,895 117 10 106 9	6,235 144 10 49 33	13,713 351 29 165 10	11.257 240 24 174 18	12,473 263 25 103 46		
Grand To	tal "		27,331	27,541	20,724	58,785	52,958	42,307		

Bombay Island

Description.		V	Month of May.		Two months ended May.			
Dacipaon		1921.	1922.	1923.	1921.	1922,	1923.	
Grey and bleached piece-goods—		(600)	(000)	(000)	(000)	(000)	(000)	
Chudders F Dhotis Drills and jeans Cambries and lawns Printers Shirtings and long cloth T. cloth, domestics, and sheetings Tent cloth Other sorts	Pounds	824 2,020 873 71 7 5,924 1,311 103 444	601 2,251 691 45 35 6,754 821 74 887	622 1,690 835 14 2 5,096 977 61 1,139	1,439 4,213 1,603 137 10 13,799 2,434 152 973	1,100 4,271 1,350 111 61 12,873 1,710 163 1,901	1,047 3,089 1,531 36 30 9,989 1,871 114 2,272	
Total		11,577	12,159	10,436	24,760	23,540	19,979	

Description.		- N	lonth of May.		Two	months ended May.		
Description		1921.	1922.	1923,	1921.	1922.	1923.	
		(600)	(000)	(000)	(000)	(000)	(000)	
Coloured piece-goods Grey and coloured goods, other than	Pounds	5,940	4,652	5,210	11,371	8,975	10,283	
piece-goods		179	108	137	338	230	251	
Hosiery Miscellaneous	"	104	105	49 31	14 165	16	13 101	
Cotton goods mixed with silk or woo	l	7	9	31	10	17	4	
Grand Total	al ,,	17,814	17,038	15,869	36,658	32,951	30,67	

Ahmedabad

D			M	onth of May.		Two m	onths ended Ma	у.
Description.			1921.	1922.	1923.	1921.	1922.	1923.
Grey and bleached piece-goods—		1	(000)	(000)	(000)	(000)	(000)	(000)
Chudders P Dhotis Dhotis Drills and jeans Cambries and lawns Printers Shirtings and long cloth T. cloth, domestic, and sheetings Tent cloth Other sorts	ounds		336 3,636 22 20 257 1,696 194	455 3,975 10 29 321 2,014 182 1	120 1,019 28 4 100 431 77 7	875 8,433 126 26 560 4,283 571	772 8,083 65 70 638 3,406 279 1	366 2,703 43 10 245 1,640 217 11 337
Total	٠,,		6,411	7,127	1,901	15,376	13,639	5,572
Coloured piece-goods Grey and coloured goods other than piece-goods			351	532	430	997	962	981
Hosiery Miscellaneous Cotton goods mixed with silk or			8	5	1 3 1	3 13	1 8	1 10 4
wool	**	*-						
Grand Tota	al "		6,771	7,666	2,336	16,389	14,611	6,568

July, 1923





51

CURRENT NOTES FROM ABROAD

(These notes are drawn from numerous official and in some cases non-official sources. Special indebtedness is acknowledged to the International Labour Office, Geneva. Care is taken to examine and check as far as possible all statements, especially those from newspaper cuttings.)

United Kingdom.—The following table shows the average weekly earnings with index numbers in the textile industry in Great Britain in 1914, 1920, 1921, 1922 and 1923. It will be observed that at the end of 1922 and the beginning of 1923 wages tended to become more stable.

Date.		,	Cott	on.		Woo	llen.	Wor	sted.
	-	8. 0	1.	Index No.		d.	Index No.	s. d.	Inde
1914		19	6	100	18	9	100	16 1	100
1920									
June		60	6	310	53	2	283	48 7	288
December		42	9	219	46	4	246	46 4	28
1921	7							-	
March		38	0	195	40	0	213	37 0	23
June		41	5	212	43	11	186	34 1	21
September		42	0	215	39	10	213	40 7	25
December		41	1	211	41	0	219	42 10	26
1922								1	
January		41	1	211	38	п	207	43 8	27
February		39	5	202	41	4	220	42 I	26
March		40	6	208	41	10	223	42 5	26
April		41	6	213	42	4	226	43 6	27
May		38	1	195	42	3	225	41 11	26
June		38	7	198	41	7	222	40 2	25
July		38	10	199	42	5	226	40 2	25
August		37	10	194	42	7	227	39 2	24
September		37	4	192	43	2	230	40 9	25
October		36	7	188	43	0	229	40 1	24
November		34	2	176	42	9	228	40 7	25
December		34	4	176	42	9	228	40 0	24
1923									
January		33	11	174	41	7	222	39 4	24
February		35	1	179	41	7	222	39 3	24

20s. - Rs. 15

South Africa.—According to the Monthly Bulletin of Union Statistics for May 1923 the statistics of migration in the Union during the period January to March 1923 were as follows:—

		N	Aurch 192	3,	Jonuary to March 1923.					
Nationality.		Naw Ar- rivale.	Perma- nent Depar- tures.	All Are	New Arrivata	Perma- nent Depar- tures.	All depar-			
Non-European-		32	(a) 635	159	119	(6) 1,139	1,043			
Others	.,	3	5	4	13	14	37			
Total	2.5	35	640	163	132	1,555	1,080			

(a) Including 630 Asiatics—406 males and 224 females.
(b) Including 1,312 Asiatics—863 males and 449 females.

Japan.—On page 61 of the Labour Gazette for March 1923 a reference was made to the bills on labour questions which were to be submitted by Government to the legislature: of these, those relating to (1) the amendment of Factory Act, (2) the minimum age for employment in industry, and (3) the minimum age and health certificate of seamen, have now passed both Houses and were promulgated as Acts in the Official Gazette of 29th March 1923. The amendment of the Factory Act was referred to in detail on page 31 of the Labour Gazette for June 1923. The Act concerning the minimum age of industrial workers gives effect to all the provisions of the Washington Draft Convention on this subject, and the Act concerning the minimum age and certification of health of seamen embodies the provisions of the Genoa Draft Convention fixing the minimum age for admission of children to employment at sea and the Geneva Draft Convention concerning the compulsory medical examination of children and young persons employed at sea.

Russia.—The cotton industry of Russia is now having recourse to curtailed production. In the pre-war days there were nine million spindles at work, but now only 5,070,000 are working to 23 per cent. of their capacity. In spite of decreased production, the factories have on hand huge stocks of unsold goods. In order to pay their workmen the factories are forced to sell their accumulated stocks far below cost price. Consequently, the Government industrial trusts which are managing the factories are losing money all the time. To meet these losses Government is advancing capital in the shape of paper money to the trusts which apply for more working capital.